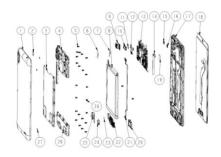
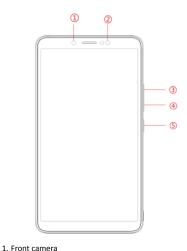
# **Explosion diagram specification**



1	Bat cover asm	2	R Cam lens
3	Bat impact steel	4	R hsg asm
5	mc screw MI.4*L	6	F cam con fb
	3.0*D2.5*H0.5 black glue		
7	FP Shield mylar	8	Bat Infninx
9	CAM AF 8M	10	REC_1206W_H23_SPL
11	REC con foam	12	CAM FF 8M
13	PCBA MB H8025	14	Side key FPC
15	LT sensor rubber	16	F com seal foam
17	F hsg asm	18	FL(CTP+LCM) 5.99HD
19	Shield con foam	20	SPK III5 SPR H3.0
21	MAIN FPC	22	PCBA SUB H8025
23	Waterproof label	24	MIC rubber
25	MotorCOIN 1027	26	SPK frame asm
27	Fragile label	28	mc screw MI.4*L 3.0*D2.5*H0.5
			silver glue

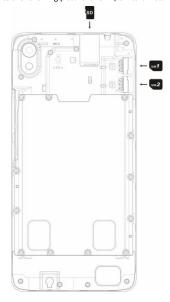
### **Know your phone**



- 2. Front Flash
- 3. Volume + key 4. Volume - key
- 5. Power key

## SIM/SD card installation

- 1. Power off mobile.
- 2. Refer to the following picture for SIM / SD card installation.



### Charging the phone

You can charge your device using a charger or by connecting it to the computer using a USB cable (comes with the phone).

- 1. Please remind the front and back of the plug.
- Use only INFINIX charger and cables. Other chargers or cables may damage the device. This will invalidate your phone warranty.



### **FCC Caution**

#### Labelling requirements.

This device complies with part 15 of the FCC Rules. Operation is subject to the condition that this device does not cause harmful interference.

#### Information to user.

Any changes or modifications not expressly approved by the party responsible for compliance could void the user's authority to operate the equipment.

#### Information to the user.

Note: This equipment has been tested and found to comply with the limits for a Class B digital device, pursuant to part 15 of the FCC Rules. These limits are designed to provide reasonable protection against harmful interference in a residential installation. This equipment generates uses and can radiate radio frequency energy and, if not installed and used in accordance with the instructions, may cause harmful interference to radio communications. However, there is no guarantee that interference will not occur in a particular installation. If this equipment does cause harmful interference to radio or television reception, which can be determined by turning the equipment off and on, the user is encouraged to try to correct the interference by one or more of the following measures:

- -Reorient or relocate the receiving antenna.
- -Increase the separation between the equipment and receiver.
- -Connect the equipment into an outlet on a circuit different from that to which the receiver is connected.
- -Consult the dealer or an experienced radio/TV technician for help.

### Specific Absorption Rate (SAR) information:

This mobile phone meets the government's requirements for exposure to radio waves. The guidelines are based on standards that were developed by independent scientific organizations through periodic and thorough evaluation of scientific studies. The standards include a substantial safety margin designed to assure the safety of all persons regardless of age or health. FCC RF Exposure Information and Statement The SAR limit of USA (FCC) is 1.6 W/kg averaged over one gram of tissue. Device types: X609B(FCC ID: 2AIZN-609B) has also been tested against this SAR limit. The highest SAR value reported under this standard during product certification for use at the ear is 0.794 W/kg and when properly worn on the body is 0.784 W/kg. This device was tested for typical body-worn operations with the back of the handset kept 10mm from the body. To maintain compliance with FCC RF exposure requirements, use accessories that maintain a 10mm separation distance between the user's body and the back of the handset. The use of belt clips, holsters and similar accessories should not contain metallic components in its assembly. The use of accessories that does not satisfy these requirements may not comply with FCC RF exposure requirements may not comply with FCC RF exposure requirements may not comply with FCC RF exposure

#### **Body-worn Operation**

This device was tested for typical body-worn operations. To comply with RF exposure requirements, a minimum separation distance of 1.0 cm must be maintained between the user's body and the handset, including the antenna. Third-party belt-clips, holsters, and similar accessories used by this device should not contain any metallic components. Body-worn accessories that do not meet these requirements may not comply with RF exposure requirements and should be avoided. Use only the supplied or an approved antenna.