

#### **Test Setup Photos**

1. Conducted emission main's port front view




2. Conducted emission main's port side view






### 3. Radiated emission (9KHz-30MHz)




## 4. Radiated emission (30MHz-1GHz)





### 5. Radiated emission (above 1GHz)



# 6. Conducted Spurious Emission

