

Page: 1 of 102

ELECTROMAGNETIC EMISSIONS COMPLIANCE REPORT

INTENTIONAL RADIATOR CERTIFICATION TO FCC PART 15 SUBPART E AND INDUSTRY CANADA RSS 247 REQUIREMENT

OF

Applicant: CYBERNET Manufacturing Inc

5 Holland, Bldg. 201 Irvine. CA92618

Product Name: Cybernet Tablet PC

Cybernet **Brand Name:**

Model No.: CyberMed Rx, Rugged X10

Model Difference: apperance different FCC ID: 2AHZW-CYBRXX10 IC: 24472-CYBRXX10

E2/2019/10030 **Report Number: FCC Rule Part:** §15.407, Cat: NII

IC Rule: RSS-247 issue 2 Feb. 2017

Feb. 25, 2019 **Issue Date:**

Date of Test: Jan. 16, 2019 ~ Jan. 30, 2019

Date of EUT Received: Jan. 09, 2019

We hereby certify that:

The above equipment was tested by SGS Taiwan Ltd. Electronics & Communication Laboratory The test data, data evaluation, test procedures, and equipment configurations shown in this report were made in accordance with the procedures given in ANSI C63.10:2013 and the energy emitted by the sample EUT tested as described in this report is in compliance with conducted and radiated emission

The test results of this report relate only to the tested sample identified in this report.

Tested By: Pony Chen / Engineer

Approved By: Vito Pei / Sr. Engineer





Unless otherwise stated the results shown in this test report refer only to the sample(s) tested and such sample(s) are retained for 90 days only.

Unless otherwise stated the results snown in this test report refer only to the sample(s) tested and such sample(s) are retained for each sample(s) are retai Company's sole responsibility is to its Client and this document does not exonerate parties to a transaction from exercising all their rights and obligations under the transaction documents. This document cannot be reproduced except in full, without prior written approval of the Company. Any unauthorized alteration, forgery or falsification of the content or appearance of this document is unlawful and offenders may be prosecuted to the fullest extent of the law.

SGS Taiwan Ltd.



Page: 2 of 102

Revision History

Report Number	Revision	Description	Effected Page	Issue Date	Revised By
E2/2019/10030	Rev.00	Initial creation of document	All	Feb. 12, 2019	Karen Huang
E2/2019/10030	Rev.01		Page 1,4,11,35~37, 44~45,90~91	Feb. 21, 2019	Karen Huang
E2/2019/10030	Rev.02	Added remark	Page 43~45	Feb. 25, 2019	Karen Huang

Unless otherwise stated the results shown in this test report refer only to the sample(s) tested and such sample(s) are retained for 90 days only.

Unless otherwise stated the results snown in this test report refer only to the sample(s) tested and such sample(s) are retained for 90 days only.
Personal Results of the Results snown in this test report refer only to the sample(s) tested and such sample(s) tested and such sample(s) tested and such sample(s) are retained for 90 days only.
Personal Results of the Results of Resul may be prosecuted to the fullest extent of the law.



Page: 3 of 102

Contents

1	GENERAL INFORMATION	4
2	SYSTEM TEST CONFIGURATION	7
3	SUMMARY OF TEST RESULT	9
4	DESCRIPTION OF TEST MODES	10
5	MEASUREMENT UNCERTAINTY	13
6	CONDUCTED EMISSION TEST	14
7	DUTY CYCLE TEST SIGNAL	20
8	26dB & 6dB EMISSION BANDWIDTH MEASUREMENT	23
9	MAXIMUM CONDUCTED OUTPUT POWER MEASUREMENT	33
10	MAXIMUM POWER SPECTRAL DENSITY	41
11	UNDESIRABLE RADIATED EMISSION MEASUREMENT	48
12	TRANSMISSION IN THE ABSENCE OF DATA	92
13	FREQUENCY STABILITY	93
14	ANTENNA REQUIREMENT	102

Unless otherwise stated the results shown in this test report refer only to the sample(s) tested and such sample(s) are retained for 90 days only.

Unless otherwise stated the results snown in this test report refer only to the sample(s) tested and such sample(s) are retained for 90 days only.
Personal Results of the Results snown in this test report refer only to the sample(s) tested and such sample(s) tested and such sample(s) tested and such sample(s) are retained for 90 days only.
Personal Results of the Results of Resul may be prosecuted to the fullest extent of the law.



Page: 4 of 102

GENERAL INFORMATION

1.1 Product Description

General:

noral.	T		
Product Name:	Cybernet Tablet PC		
Brand Name:	Cybernet		
Model No.:	CyberMed Rx, Rugged X10		
Model Difference:	apperance different		
Hardware Version:	N/A		
Software Version:	N/A		
	10.8Vdc from Rechargeable Li-polymer Battery or 19Vdc from AC/DC Adapter		
Dower Cumbby	Battery: Model No.: CyberMed Rx/Rugged X10, Supplier: FUJI Electronics (Shenzhen) Co., Ltd.		
Power Supply:	1. Model No.: FSP065-DBBM1, Supplier: FSP GROUP INC. 2. Model No.: EM10681V, Supplier: EDACPOWER ELEC.		

FCC WLAN 5GHz:

Wi-Fi	Frequency Range	Channels	Avg. Power (dBm)	Modulation Technology
11a_20	5150~5250	4	15.87	OFDM
11n_HT / ac_VHT 20M	5150~5250	4	HT: 14.56	OFDM
11n_HT / ac_VHT 40M	5150~5250	2	HT: 17.02	OFDM
11ac VHT80M	5150~5250	1	14.09	OFDM

Unless otherwise stated the results shown in this test report refer only to the sample(s) tested and such sample(s) are retained for 90 days only.

Unless otherwise stated the results snown in this test report refer only to the sample(s) tested and such sample(s) are retained for 90 days only.
Personal Results of the Results snown in this test report refer only to the sample(s) tested and such sample(s) tested and such sample(s) tested and such sample(s) are retained for 90 days only.
Personal Results of the Results of Resul may be prosecuted to the fullest extent of the law.

f (886-2) 2298-0488



Page: 5 of 102

IC WLAN 5GHz:

Wi-Fi	Frequency Range	Channels	Avg. or EIRP	Rated Power(dBm) (Worst Case)	Modulation Technology		
11a	5150~5250	4	EIRP	12.99	OFDM		
11n_HT / ac_VHT 20M	5150~5250	4	EIRP	HT: 14.59	OFDM		
11n_HT / ac_VHT 40M	5150~5250	2	EIRP	HT: 17.05	OFDM		
11ac VHT80M	5150~5250	1	EIRP	14.12	OFDM		
Modulatio	Modulation type		64QAM, 16QAM, QPSK, BPSK for OFDM 256QAM for OFDM in 802.11ac only				
		802.11 a: 6/9/12/18/24/36/48/54 Mbps					
		802.11 n_20MHz: 6.5 – 144.4Mbps					
Transition Rate:		802.11 n_40MHz: 13.5 - 300Mbps					
Transition Nate.		802.11 ac_20MHz: 6.5 – 173.3 Mbps					
		802.11 ac_40MHz: 27 – 400 Mbps					
		802.11 ac_80MHz: 58.5 - 866.7 Mbps					

Antenna Designation

Antenna Type	Main / Aux	Part Number	Supplier	Peak Gain (dBi)
PIFA	Main	RFA-25-AP238-70B180T	Aristotle	-2.4
PIFA	Aux	RFA-25-AP238-70B-240	Aristotle	-3.6

Unless otherwise stated the results shown in this test report refer only to the sample(s) tested and such sample(s) are retained for 90 days only.

Unless otherwise stated the results snown in this test report refer only to the sample(s) tested and such sample(s) are retained for 90 days only.
Personal Results of the Results snown in this test report refer only to the sample(s) tested and such sample(s) tested and such sample(s) tested and such sample(s) are retained for 90 days only.
Personal Results of the Results of Resul may be prosecuted to the fullest extent of the law.



Page: 6 of 102

1.2 Test Methodology of Applied Standards

FCC Part 15, Subpart E §15.407

FCC KDB 789033 D02 General UNII Test Procedures New Rules v02r01

FCC KDB 662911 D01 Multiple Transmitter Output v02r01

RSS-247 issue 2 Feb. 2017

RSS-Gen. issue 5 Apr. 2018

ANSI C63.10:2013

Note: All test items have been performed and record as per the above standards.

1.3 Test Facility

SGS Taiwan Ltd. Electronics & Communication Laboratory No.2, Keji 1st Rd., Guishan District, Taoyuan City, Taiwan 333 (TAF code 0513)

FCC Designation Number: TW0002

Canada Registration Number: 4620E-1

1.4 Special Accessories

There are no special accessories used while test was conducted.

1.5 Equipment Modifications

There was no modification incorporated into the EUT.

Unless otherwise stated the results shown in this test report refer only to the sample(s) tested and such sample(s) are retained for 90 days only.

Unless otherwise stated the results snown in this test report reter only to the sample(s) tested and such sample(s) are retained for 90 days only. 除非另有說明,此根告结果僅對測試之樣品負責,同時此樣品僅保留的天。本根告未起本公司書面하可,不可部份複製。

This document is issued by the Company subject to its General Conditions of Service printed overleaf, available on request or accessible at www.sgs.com/terms and conditions.htm and, for electronic format documents, subject to Terms and Conditions for Electronic Documents at www.sgs.com/terms_e-document.htm. Attention is drawn to the limitation of liability, indemnification and jurisdiction issues defined therein. Any holder of this document is advised that information contained hereon reflects the Company's findings at the time of its intervention only and within the limits of Client's instructions, if any. The Company's sole responsibility is to its Client and this document does not exonerate parties to a transaction from exercising all their rights and obligations under the transaction documents. This document cannot be reproduced except in full, without prior written approval of the Company. Any unauthorized alteration, forgery or falsification of the content or appearance of this document is unlawful and offenders may be presented to the fullest extent of the law. may be prosecuted to the fullest extent of the law.



Page: 7 of 102

SYSTEM TEST CONFIGURATION

2.1 EUT Configuration

The EUT configuration for testing is installed on RF field strength measurement to meet the Commissions requirement and operating in a manner which intends to maximize its emission characteristics in a continuous normal application.

2.2 EUT Exercise

An engineering test mode (software/firmware) that applicant provided was utilized to manipulate the EUT into transmit, selection of the test channel, and modulation scheme.

2.3 Test Procedure

2.3.1 Conducted Emissions

The EUT is a placed on a table which is 0.8 m above ground plane. Conducted emissions from the EUT measured in the frequency range between 0.15 MHz and 30MHz. The CISPR Quasi-Peak and Average detector mode is employed according to §15.207. The two LISNs provide 50uH/50 ohm of coupling impedance for the measuring instrument. Both lines of the power mains connected to the EUT were checked for maximum conducted interference.

2.3.2 Conducted Test (RF)

The active antenna port of the unlicensed wireless device is connected to the spectrum analyzer with attenuator to protect the instrumentation. If a second antenna port is available, it is tested at one operating frequency, with other port(s) appropriately terminated, to verify it has similar output characteristics as the fully tested port.

2.3.3 Radiated Emissions

The EUT is a placed on a turn table. For emissions testing at or below 1 GHz, the table height shall be 0.8 m above the reference ground plane. For emission measurements above 1 GHz, the table height shall be 1.5 m. The turn table shall rotate 360 degrees to determine the position of maximum emission level. EUT is set 3m away from the receiving antenna which varied from 1m to 4m to find out the highest emission. And also, each emission was to be maximized by changing the polarization of receiving antenna both horizontal and vertical. In order to find out the max. emission, the relative positions of this transmitter (EUT) was rotated through three orthogonal axes and measurement procedures for electric field radiated emissions above 1 GHz the EUT measurement is to be made "while keeping the antenna in the 'cone of radiation' from that area and pointed at the area both in azimuth and elevation, with polarization oriented for maximum response." is still within the 3dB illumination BW of the measurement antenna.

Unless otherwise stated the results shown in this test report refer only to the sample(s) tested and such sample(s) are retained for 90 days only.

Unless otherwise stated the results snown in this test report refer only to the sample(s) tested and such sample(s) are retained for source, settled the results snown in this test report refer only to the sample(s) tested and such sample(s) are retained for source, settled to the sample(s) tested and such sample(s) are retained for source, settled to the sample(s) tested and such sample(s) tested and suc Company's sole responsibility is to its Client and this document does not exonerate parties to a transaction from exercising all their rights and obligations under the transaction documents. This document cannot be reproduced except in full, without prior written approval of the Company. Any unauthorized alteration, forgery or falsification of the content or appearance of this document is unlawful and offenders may be prosecuted to the fullest extent of the law.



Page: 8 of 102

2.4 Measurement Results Explanation

For all conducted test items:

The offset level is set in the spectrum analyzer to compensate the RF cable loss and attenuation factor between EUT conducted port and spectrum analyzer. With the offset compensation, the spectrum analyzer reading level is exactly EUT RF output level.

2.5 Configuration of Tested System

Fig. 2-1 Radiated Emission Configuration



Fig.2-3 Conducted Emission (Antenna Port) Configuration



Fig. 2-2 Conducted Emission (AC Power Line) Configuration

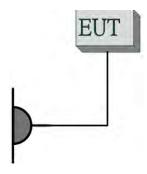


Table 2-1 Equipment Used in Tested System

Item	Equipment	Mfr/Brand	Model/Type No.	Series No.	Data Cable	Power Cord
1	WLAN Test Software	N/A	N/A	N/A	N/A	N/A

Unless otherwise stated the results shown in this test report refer only to the sample(s) tested and such sample(s) are retained for 90 days only.

Unless otherwise stated the results snown in this test report reter only to the sample(s) tested and such sample(s) are retained for 90 days only. 除非另有說明,此根告结果僅對測試之樣品負責,同時此樣品僅保留的天。本根告未起本公司書面하可,不可部份複製。

This document is issued by the Company subject to its General Conditions of Service printed overleaf, available on request or accessible at www.sgs.com/terms and conditions.htm and, for electronic format documents, subject to Terms and Conditions for Electronic Documents at www.sgs.com/terms_e-document.htm. Attention is drawn to the limitation of liability, indemnification and jurisdiction issues defined therein. Any holder of this document is advised that information contained hereon reflects the Company's findings at the time of its intervention only and within the limits of Client's instructions, if any. The Company's sole responsibility is to its Client and this document does not exonerate parties to a transaction from exercising all their rights and obligations under the transaction documents. This document cannot be reproduced except in full, without prior written approval of the Company. Any unauthorized alteration, forgery or falsification of the content or appearance of this document is unlawful and offenders may be presented to the fullest extent of the law. may be prosecuted to the fullest extent of the law.



Page: 9 of 102

SUMMARY OF TEST RESULT

FCC Rules	IC Rules	Description Of Test	Result
§15.207	RSS-Gen §8.8	AC Power Line Conducted Emission	Compliant
§15.403(i) §15.407(e)	RSS-247 §6.2.1~ 4 (1) RSS-Gen §6.7	26 dB & 6dB & 99% Emission Bandwidth	Compliant
§15.407(a)	RSS-247 §6.2.1~ 4 (1)	Maximum Conducted Output Power	Compliant
§15.407(a)	RSS-247 §6.2.1~ 4 (1)	Power Spectral Density	Compliant
§15.205 §15.209 §15.407(b)	RSS-247 §6.2.1~ 4 (2)	Undesirable Radiated Emissions	Compliant
§15.407(c)	RSS-247 §6.4	Transmission in case of Absence of Information	Compliant
§15.407(g)	RSS-Gen §6.11	Frequency Stability	Compliant
§15.203 §15.407(a)	RSS- Gen §6.7 RSS- Gen §8.3	Antenna Requirement	Compliant

Unless otherwise stated the results shown in this test report refer only to the sample(s) tested and such sample(s) are retained for 90 days only.

Unless otherwise stated the results snown in this test report refer only to the sample(s) tested and such sample(s) are retained for 90 days only.
Personal Results of the Results snown in this test report refer only to the sample(s) tested and such sample(s) tested and such sample(s) tested and such sample(s) are retained for 90 days only.
Personal Results of the Results of Resul may be prosecuted to the fullest extent of the law.



Page: 10 of 102

DESCRIPTION OF TEST MODES

4.1 Operated in U-NII Bands

Operated band in 5150 MHz ~5250 MHz:

Operated barra in o roo im		
802.11a / n HT20 Mode,		
802.11ac VHT20 Mode		
Frequency		
5180		
5200		
5220		
5240		

802.11 n HT40 Mode, 802.11ac VHT40 Mode		
channel	Frequency	
38	5190	
46	5230	

802.11ac VHT80 Mode	
channel	Frequency
42	5210

Unless otherwise stated the results shown in this test report refer only to the sample(s) tested and such sample(s) are retained for 90 days only.

Unless otherwise stated the results snown in this test report refer only to the sample(s) tested and such sample(s) are retained for 90 days only.
Personal Results of the Results snown in this test report refer only to the sample(s) tested and such sample(s) tested and such sample(s) tested and such sample(s) are retained for 90 days only.
Personal Results of the Results of Resul may be prosecuted to the fullest extent of the law.

f (886-2) 2298-0488



Page: 11 of 102

4.2 The Worst Test Modes and Channel Details

- 1. The EUT has been tested under operating condition.
- 2. Test program used to control the EUT for staying in continuous transmitting mode is programmed.
- 3. Investigation has been done on all the possible configurations for searching the worst case. The gevin UE is pre-scanned among below modes.

Modulation	Transmission Chain	Multiple Transmission Spatial
⊠ 802.11 a	☐ Ch0 ☐ Ch1 ☐ Ch2 ☐ Ch3	'
⊠ 802.11 n	☐ Ch0 ☐ Ch1 ☐ Ch2 ☐ Ch3	
⊗ 802.11 ac	☐ Ch0 ☐ Ch1 ☐ Ch2 ☐ Ch3	

4. Therefore, below summary is the modes of test configuration that yield the highest reading and generate the highest emission chosen to carry out the relevantly mandatory test items.

□

Unless otherwise stated the results shown in this test report refer only to the sample(s) tested and such sample(s) are retained for 90 days only.

Unless otherwise stated the results snown in this test report reter only to the sample(s) tested and such sample(s) are retained for 90 days only. 除非另有說明,此根告结果僅對測試之樣品負責,同時此樣品僅保留的天。本根告未起本公司書面하可,不可部份複製。

This document is issued by the Company subject to its General Conditions of Service printed overleaf, available on request or accessible at www.sgs.com/terms and conditions.htm and, for electronic format documents, subject to Terms and Conditions for Electronic Documents at www.sgs.com/terms_e-document.htm. Attention is drawn to the limitation of liability, indemnification and jurisdiction issues defined therein. Any holder of this document is advised that information contained hereon reflects the Company's findings at the time of its intervention only and within the limits of Client's instructions, if any. The Company's sole responsibility is to its Client and this document does not exonerate parties to a transaction from exercising all their rights and obligations under the transaction documents. This document cannot be reproduced except in full, without prior written approval of the Company. Any unauthorized alteration, forgery or falsification of the content or appearance of this document is unlawful and offenders may be presented to the fullest extent of the law. may be prosecuted to the fullest extent of the law.



Page: 12 of 102

RADIATED EMISSION TEST:

INADIALED ENIIOC	ADDATED EMISSION TEST.												
	RADIATED EMISSION TEST (BELOW 1 GHz)												
MODE	FREQUENCY	AVAILABLE	TESTED	MODULATION	DATA RATE	ANTENNA							
MODE	BAND (MHz)	CHANNEL	CHANNEL	WODULATION	(Mbps)	PORT							
802.11a	5180~5240	36 to 48	44	OFDM	6	AUX							
802.11ac_VHT80	5210	OFDM	MCS0	MIMO									
	RADIATED EMISSION TEST (ABOVE 1 GHz)												
MODE	FREQUENCY	AVAILABLE	TESTED	MODULATION	DATA RATE	ANTENNA							
INIODE	BAND (MHz)	CHANNEL	CHANNEL	IVIODULATION	(Mbps)	PORT							
802.11a	5180~5240	36 to 48	36,44,48	OFDM	6	AUX							
802.11n_HT20	3100~3240	OFDM	MCS8	MIMO									
802.11n_HT40	5190~5230	38 to 46	38,46	OFDM	MCS8	MIMO							
802.11ac_VHT80	5210	42	42	OFDM	MCS0	MIMO							

Note:

The field strength of radiation emission was measured as EUT stand-up position (H mode) and lie down position (E1, E2 mode) for 802.11a/n/ac WLAN Transmitter for channel Low, Mid and High, the worst case H position was reported.

ANTENNA DODT CONDUCTED MEASUDEMENT.

ANTENNA PORT	ANTENNA FORT CONDUCTED MEASUREMENT.												
CONDUCTED TEST													
MODE	FREQUENCY BAND (MHz)	AVAILABLE CHANNEL	TESTED CHANNEL	MODULATION	DATA RATE (Mbps)	ANTENNA PORT							
802.11a	5180~5240	36 to 48	36,44,48	OFDM	6	AUX							
802.11n_HT20	5160~5240	30 10 40	30,44,40	OFDM	MCS8	MIMO							
802.11n_HT40	5190~5230	38 to 46	38,46	OFDM	MCS8	MIMO							
802.11ac_VHT80	5210	42	42	OFDM	MCS0	MIMO							

Unless otherwise stated the results shown in this test report refer only to the sample(s) tested and such sample(s) are retained for 90 days only.

t (886-2) 2299-3279

Unless otherwise stated the results snown in this test report refer only to the sample(s) tested and such sample(s) are retained for 90 days only.
Personal Results of the Results snown in this test report refer only to the sample(s) tested and such sample(s) tested and such sample(s) tested and such sample(s) are retained for 90 days only.
Personal Results of the Results of Resul may be prosecuted to the fullest extent of the law. SGS Taiwan Ltd. No.134, WuKung Road, New Taipeilndustrial Park, Wuku District, New Taipei City, Taiwan 24803/新北市五股區新北產業園區五工路 134 號



Page: 13 of 102

MEASUREMENT UNCERTAINTY

Test Items	Uncertainty		
AC Power Line Conducted Emission	+/- 2.586 dB		
26dB & 6dB Emission Bandwidth	+/- 123.36 Hz		
The Maximum Output Power Measurement	+/- 0.96 dB		
Peak Power Spectral Density Measurement	+/- 1.67 dB		
Frequency Stability	+/- 123.36 Hz		
Temperature	+/- 0.65 °C		
Humidity	+/- 4.6 %		
DC / AC Power Source	DC= +/- 0.13%, AC=+/- 0.2%		

Radiated Spurious Emission:

	9kHz-30MHz: +/-2.87dB
	30MHz - 180MHz: +/- 3.37dB
Measurement uncertainty	180MHz -417MHz: +/- 3.19dB
(Polarization : Vertical)	0.417GHz-1GHz: +/- 3.19dB
	1GHz - 18GHz: +/- 4.04dB
	18GHz - 40GHz: +/- 4.04dB

	9kHz-30MHz: +/-2.87dB
	30MHz - 167MHz: +/- 4.22dB
Measurement uncertainty	167MHz -500MHz: +/- 3.44dB
(Polarization : Horizontal)	0.5GHz-1GHz: +/- 3.39dB
	1GHz - 18GHz: +/- 4.08dB
	18GHz - 40GHz: +/- 4.08dB

This uncertainty represents an expanded uncertainty expressed at approximately the 95% confidence level using a coverage factor of k=2.

Unless otherwise stated the results shown in this test report refer only to the sample(s) tested and such sample(s) are retained for 90 days only.

Unless otherwise stated the results snown in this test report refer only to the sample(s) tested and such sample(s) are retained for 90 days only.
Personal Results of the Results snown in this test report refer only to the sample(s) tested and such sample(s) tested and such sample(s) tested and such sample(s) are retained for 90 days only.
Personal Results of the Results of Resul may be prosecuted to the fullest extent of the law.



Page: 14 of 102

CONDUCTED EMISSION TEST

6.1 Standard Applicable

Frequency range within 150 kHz to 30 MHz shall not exceed the Limit table as below.

Frequency range	Limits dB(uV)						
MHz	Quasi-peak	Average					
0.15 to 0.50	66 to 56	56 to 46					
0.50 to 5	56	46					
5 to 30	60	50					

Note

6.2 Measurement Equipment Used

Conducted Emission Test Site												
EQUIPMENT	LAST	CAL DUE.										
TYPE		NUMBER	NUMBER	CAL.								
Spectrum Analyzer	Agilent	N9010A	MY51440113	06/20/2018	06/19/2019							
Attenuator	Marvelous	MVE2213-10	RF30	12/25/2018	12/24/2019							
DC Block	PASTERNACK	PE8210	RF29	12/25/2018	12/24/2019							

6.3 EUT Setup

- 1. The conducted emission tests were performed in the test site, using the setup in accordance with the ANSI C63.10:2013.
- 2. The AC/DC Power adaptor of EUT was plug-in LISN. The rear of the EUT and peripherals were placed flushed with the rear of the tabletop.
- 3. The LISN was connected with 120Vac/60Hz power source.

Unless otherwise stated the results shown in this test report refer only to the sample(s) tested and such sample(s) are retained for 90 days only

Unless otherwise stated the results shown in this test report refer only to the sample(s) tested and such sample(s) are retained for 90 days only. 除非另有說明,此根告结果僅對測試之樣品負責,同時此樣品僅保留的艺。本根告未起本公司書面許可,不可部份複製。

This document is issued by the Company subject to its General Conditions of Service printed overleaf, available on request or accessible at www.sgs.com/terms and conditions.htm and, for electronic format documents, subject to Terms and Conditions for Electronic Documents at www.sgs.com/terms_e-document.htm. Attention is drawn to the limitation of liability, indemnification and jurisdiction issues defined therein. Any holder of this document is advised that information contained hereon reflects the Company's findings at the time of its intervention only and within the limits of Client's instructions, if any. The Company's sole responsibility is to its Client and this document does not exonerate parties to a transaction from exercising all their rights and obligations under the transaction documents. This document cannot be reproduced except in full, without prior written approval of the Company. Any unauthorized alteration, forgery or falsification of the content or appearance of this document is unlawful and offenders may be preserved to the fullest extent of the law. may be prosecuted to the fullest extent of the law.

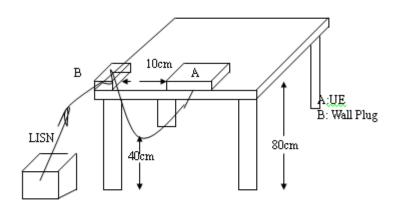
^{1.} The lower limit shall apply at the transition frequencies

^{2.} The limit decreases linearly with the logarithm of the frequency in the range 0.15 MHz to 0.50



Page: 15 of 102

6.4 Test SET-UP



6.5 Measurement Procedure

- 1. The EUT was placed on a table which is 0.8m above ground plane.
- 2. Maximum procedure was performed on the six highest emissions to ensure EUT compliance.
- 3. Repeat above procedures until all phases of power being supplied by given UE are completed.

6.6 Measurement Result

Note: Refer to next page for measurement data and plots.

Note2: The * reveals the worst-case results that closet to the limit

Unless otherwise stated the results shown in this test report refer only to the sample(s) tested and such sample(s) are retained for 90 days only.

Unless otherwise stated the results snown in this test report reter only to the sample(s) tested and such sample(s) are retained for 90 days only. 除非另有說明,此根告结果僅對測試之樣品負責,同時此樣品僅保留的天。本根告未起本公司書面하可,不可部份複製。

This document is issued by the Company subject to its General Conditions of Service printed overleaf, available on request or accessible at www.sgs.com/terms and conditions.htm and, for electronic format documents, subject to Terms and Conditions for Electronic Documents at www.sgs.com/terms_e-document.htm. Attention is drawn to the limitation of liability, indemnification and jurisdiction issues defined therein. Any holder of this document is advised that information contained hereon reflects the Company's findings at the time of its intervention only and within the limits of Client's instructions, if any. The Company's sole responsibility is to its Client and this document does not exonerate parties to a transaction from exercising all their rights and obligations under the transaction documents. This document cannot be reproduced except in full, without prior written approval of the Company. Any unauthorized alteration, forgery or falsification of the content or appearance of this document is unlawful and offenders may be presented to the fullest extent of the law. may be prosecuted to the fullest extent of the law.

SGS Taiwan Ltd.




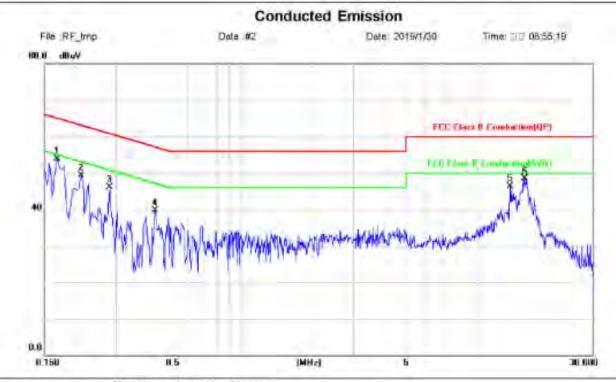
Page: 16 of 102

AC POWER LINE CONDUCTED EMISSION TEST DATA

Operation Mode: Operation mode Test By: Pony

Adapter 1





No	Mk	Freq	Reading	Correct	Measure- ment	Limit	Over		
		MHz	dBuV	dΒ	dBuV	dBuV	dB	Detector	Comment
1	*	0.1700	34.25	19.69	53.94	64.96	-11.02	peak	
2		0.2140	29.56	19.76	49.32	63 05	-13,73	peak	
3		0.2820	26,26	19.88	46 14	60.76	-14.62	peak	
4		0.4380	19.57	20,13	39 70	57 10	-17 40	peak	
5		13 5620	26.37	19.97	46.34	60.00	-13.66	peak	
6		15,6060	28,44	19.99	48.43	60.00	-11.57	peak	

Unless otherwise stated the results shown in this test report refer only to the sample(s) tested and such sample(s) are retained for 90 days only.

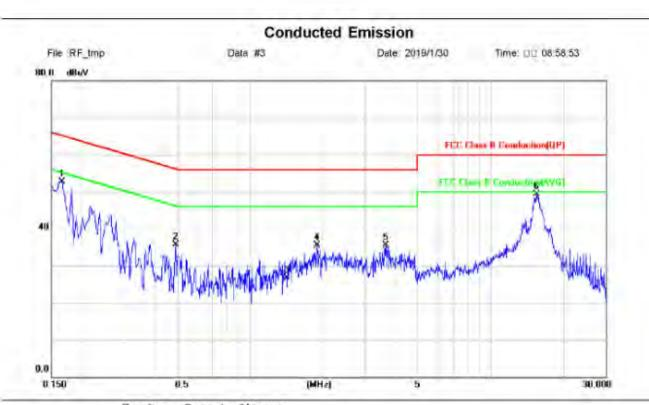
Unless otherwise stated the results snown in this test report refer only to the sample(s) tested and such sample(s) are retained for 90 days only.
Personal Results of the Results snown in this test report refer only to the sample(s) tested and such sample(s) tested and such sample(s) tested and such sample(s) are retained for 90 days only.
Personal Results of the Results of Resul may be prosecuted to the fullest extent of the law.



Page: 17 of 102

Phase: Conduction Room B Temperature: 23 [Site : N AC 120V/60Hz Humidity 57 % Limit: FCC Class B Conduction(QP) Power:

Mode: Note:



No.	Mk.	Freq.	Reading Level	Correct Factor	Measure- ment	Limit	Over		
		MHz	dBuV	dB	dBuV	dBuV	dB	Detector	Comment
1		0.1660	33.12	19.66	52.78	65,16	-12.38	peak	
2		0.4940	15.53	20.21	35.74	56.10	-20.36	peak	
3		1.4140	6.58	20.12	26.70	56.00	-29.30	peak	
4		1.9060	15.04	20.47	35.51	56.00	-20.49	peak	
5		3.6700	15.33	20.23	35.56	56.00	+20.44	peak	
6	•	15.5100	29.25	20.01	49.26	60.00	-10.74	peak	

Unless otherwise stated the results shown in this test report refer only to the sample(s) tested and such sample(s) are retained for 90 days only.

Unless otherwise stated the results snown in this test report refer only to the sample(s) tested and such sample(s) are retained for 90 days only.
Personal Results of the Results snown in this test report refer only to the sample(s) tested and such sample(s) tested and such sample(s) tested and such sample(s) are retained for 90 days only.
Personal Results of the Results of Resul may be prosecuted to the fullest extent of the law.

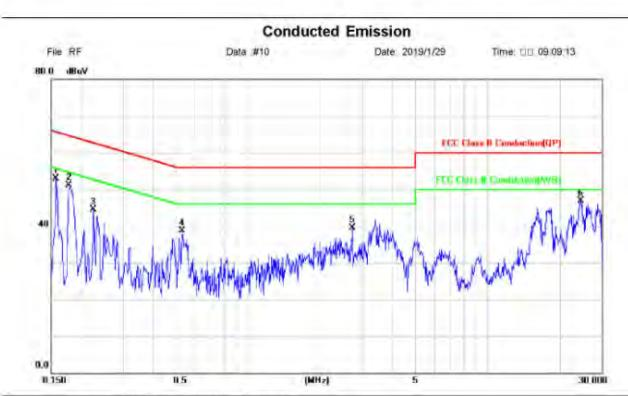


Page: 18 of 102

Adapter 2

Temperature: 23 🛘 Site: Conduction Room B Phase: L1 AC 120V/60Hz Humidity. Limit: FCC Class B Conduction(QP) Power:

Mode: Note:



No.	Mk	Freq.	Reading Level	Correct Factor	Measure- ment	Limit	Over		
		MHz	dBuV	dB	dBuV	dBuV	dB	Detector	Comment
1	·	0.1580	33.22	19.66	52.88	65.57	-12.69	peak	
2	-	0.1780	31.42	19.69	51.11	64.58	-13.47	peak	
3		0.2260	24.65	19.77	44.42	62,60	-18.18	peak	
4		0.5300	18.60	20.20	38.80	56.00	-17.20	peak	
5		2.7300	19.04	20.40	39.44	56.00	-16.56	peak	
6		24.5940	26.73	20.15	46.88	60.00	-13.12	peak	

Unless otherwise stated the results shown in this test report refer only to the sample(s) tested and such sample(s) are retained for 90 days only.

Unless otherwise stated the results snown in this test report refer only to the sample(s) tested and such sample(s) are retained for 90 days only.
Personal Results of the Results snown in this test report refer only to the sample(s) tested and such sample(s) tested and such sample(s) tested and such sample(s) are retained for 90 days only.
Personal Results of the Results of Resul may be prosecuted to the fullest extent of the law.



Page: 19 of 102

Site : Conduction Room B

Phase: Power:

N AC 120V/60Hz Temperature:

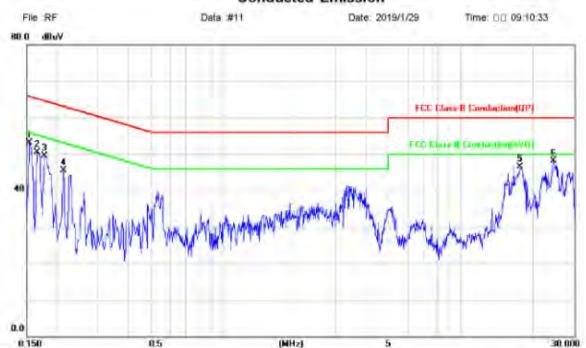
Humidity:

23 □

Limit: FCC Class B Conduction(QP)

Mode: Note:

Conducted Emission



No.	Mk.	Freg.	Reading Level	Correct Factor	Measure- ment	Limit	Over		
		MHz	dBuV	dB	dBuV	dBuV	dB	Detector	Comment
1		0.1540	33.46	19.65	53 11	65.78	-12 67	peak	
2		0.1660	30.75	19.67	50.42	65.16	-14.74	peak	
3	-	0 1787	29.75	19.69	49.44	64.55	-15 11	peak	
4		0.2140	25.78	19.75	45.53	63.05	-17.52	peak	
5	7.7	17.8460	26.54	20.06	46.60	60.00	-13.40	peak	
6	*	24.5700	27.94	20.22	48.16	60.00	-11.84	peak	

Unless otherwise stated the results shown in this test report refer only to the sample(s) tested and such sample(s) are retained for 90 days only.

Unless otherwise stated the results snown in this test report refer only to the sample(s) tested and such sample(s) are retained for 90 days only.
Personal Results of the Results snown in this test report refer only to the sample(s) tested and such sample(s) tested and such sample(s) tested and such sample(s) are retained for 90 days only.
Personal Results of the Results of Resul may be prosecuted to the fullest extent of the law.



Page: 20 of 102

DUTY CYCLE TEST SIGNAL

Pre-analysis Check: While conducting average power measurement, duty cycle of each mode shall be checked to ensure its duty cycle in order to compensate for the loss due to insufficient ratio of duty cycle.

All duty cycle is pre-scanned, and result as obtained below shows only the most representative ones where duty cycle is conducted as the given transmission with given virtual operation that expresses the percentage.

Formula:

Duty Cycle = Ton / (Ton+Toff)

Measurement Procedure:

- 1. Set span = Zero
- 2. RBW = 8MHz
- VBW = 8MHz.
- 4. Detector = Peak

Duty Cycle:

Mode	Duty Cycle (%)	Duty Factor (dB) =10*log (1/Duty Cycle)	1/T (kHz)	VBW setting (kHz)
802.11a	94.99	0.22	2.65	3.00
802.11n_20	84.63	0.72	1.11	2.00
802.11n_40	84.53	0.73	4.44	5.00
802.11ac_80	84.09	0.75	4.17	5.00

Duty Cycle Factor: $10 * \log(1/0.9499) = 0.22$ Duty Cycle Factor: $10 * \log(1/0.8463) = 0.72$ Duty Cycle Factor: $10 * \log(1/0.8453) = 0.73$ Duty Cycle Factor: $10 * \log(1/0.8409) = 0.75$

Unless otherwise stated the results shown in this test report refer only to the sample(s) tested and such sample(s) are retained for 90 days only.

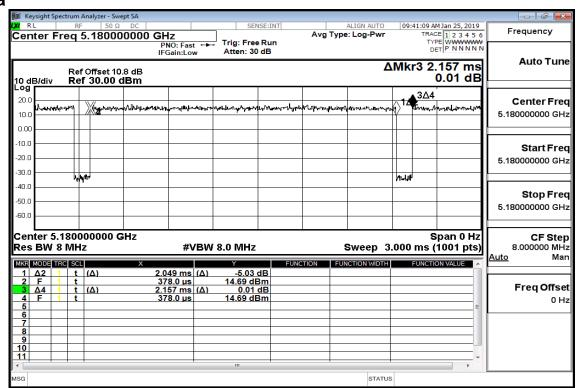
除非另有說明,此報告結果僅對測試之樣品負責。同時此樣品僅保留別天。本報告未經本公司書面許可,不可部份複製。
This document is issued by the Company subject to its General Conditions of Service printed overleaf, available on request or accessible at www.sgs.com/terms and conditions.htm and, for electronic format documents, subject to Terms and Conditions for Electronic Documents at www.sgs.com/terms e-document.htm.

Attention is drawn to the limitation of liability, indemnification and jurisdiction issues defined therein. Any holder of this document is advised that information contained hereon reflects the Company's findings at the time of its intervention only and within the limits of Client's instructions, if any. The Company's sole responsibility is to its Client and this document does not exonerate parties to a transaction from exercising all their rights and obligations under the transaction documents. This document cannot be reproduced except in full, without prior written approval of the Company. Any unauthorized alteration, forgery or falsification of the content or appearance of this document is unlawful and offenders may be prosecuted to the fullest extent of the law.




Page: 21 of 102

DUTY CYCLE TEST SIGNAL Measurement Result 802.11a



802.11n HT20



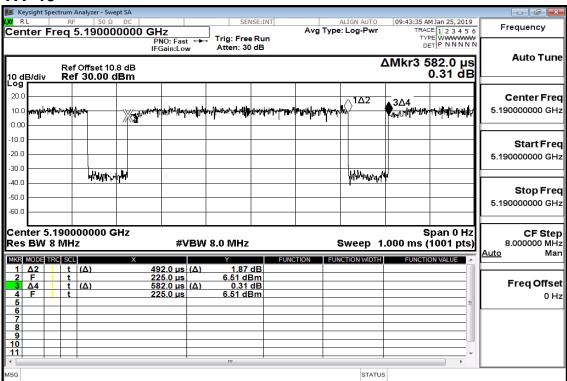
Unless otherwise stated the results shown in this test report refer only to the sample(s) tested and such sample(s) are retained for 90 days only.

may be prosecuted to the fullest extent of the law.

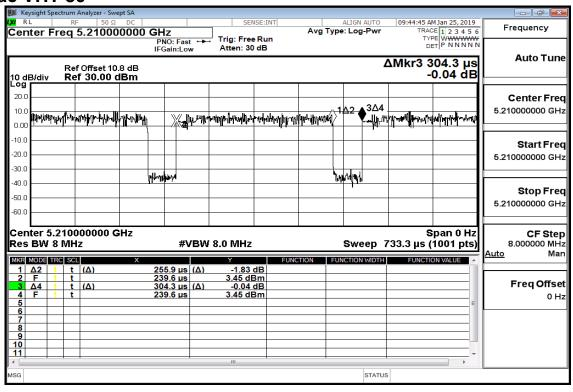


Page: 22 of 102

802.11n HT 40



802.11 ac VHT 80



Unless otherwise stated the results shown in this test report refer only to the sample(s) tested and such sample(s) are retained for 90 days only.

t (886-2) 2299-3279

Unless otherwise stated the results snown in this test report refer only to the sample(s) tested and such sample(s) are retained for 90 days only.
Personal Results of the Results snown in this test report refer only to the sample(s) tested and such sample(s) tested and such sample(s) tested and such sample(s) are retained for 90 days only.
Personal Results of the Results of Resul may be prosecuted to the fullest extent of the law.



Page: 23 of 102

26DB & 6DB EMISSION BANDWIDTH MEASUREMENT

8.1 Standard Applicable

There is no limit bandwidth for U-NII-1, U-NII-2-A and U-NII-2-C.

The minimum of 6dB Bandwidth measurement is 0.5 MHz for U-NII-3

8.2 Measurement Procedure

- 1. Place the EUT on the table and set it in transmitting mode.
- 2. The testing follows FCC KDB 789033 D02 General UNII Test Procedures New Rules.
- 3. Remove the antenna from the EUT and then connect a low loss RF cable from the Antenna port to the spectrum analyzer.
 - a. 26dB Band width Measurement: Set the spectrum analyzer as 1% of emission BW Sweep=auto, Detector = Peak, Trace Mode = Max Hold, Manually readjust RBW until the RBW/EBW ratio is 1% based on EBW as observed on the result of pre-sequence measurement.
 - b. Mark the peak frequency and –26dB (upper and lower) frequency.
- 4. Repeat the procedures as list above until all test default channels (low, middle, and high) are completed.
- 5. Minimum Emission Bandwidth for the band 5.725-5.850GHz.
 - a. Set the spectrum analyzer as RBW = 100 kHz, VBW = 3*RBW, Span = 30M/50MHz, Detector=Peak,
 - Sweep=auto
 - b. Mark the peak frequency and -6dB (upper and lower) frequency.
- 6. For 99% Bandwidth:

Set the spectrum analyzer as RBW=1%, VBW = 3*RBW, Span = 30M/50MHz, Detector=Sample, Sweep=auto.

- 7. Turn on the 99% bandwidth function, max reading.
- 8. Repeat above procedures until all frequency of interest measured was complete.

Unless otherwise stated the results shown in this test report refer only to the sample(s) tested and such sample(s) are retained for 90 days only

除非另有說明,此報告結果僅對測試之樣品負責。同時此樣品僅保留別天。本報告未經本公司書面許可,不可部份複製。
This document is issued by the Company subject to its General Conditions of Service printed overleaf, available on request or accessible at www.sgs.com/terms and conditions.htm and, for electronic format documents, subject to Terms and Conditions for Electronic Documents at www.sgs.com/terms e-document.htm.

Attention is drawn to the limitation of liability, indemnification and jurisdiction issues defined therein. Any holder of this document is advised that information contained hereon reflects the Company's findings at the time of its intervention only and within the limits of Client's instructions, if any. The Company's sole responsibility is to its Client and this document does not exonerate parties to a transaction from exercising all their rights and obligations under the transaction documents. This document cannot be reproduced except in full, without prior written approval of the Company. Any unauthorized alteration, forgery or falsification of the content or appearance of this document is unlawful and offenders may be prosecuted to the fullest extent of the law.

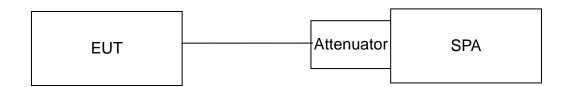


Page: 24 of 102

8.3 Measurement Equipment Used

SGS Conducted Room						
EQUIPMENT TYPE	MFR	MODEL NUMBER	SERIAL NUMBER	LAST CAL.	CAL DUE.	
Spectrum Analyzer	Agilent	N9010A	MY51440113	06/20/2018	06/19/2019	
Attenuator	Marvelous	MVE2213-10	RF30	12/25/2018	12/24/2019	
DC Block	PASTERNACK	PE8210	RF29	12/25/2018	12/24/2019	

8.4 Test Set-up



8.5 Measurement Result

26dB and 6dB Bandwidth

802.11a_Ch1 802.11a_Ch0

Frequency (MHz)	26dB BW (MHz)	10 Log (B) (dB)	Frequency (MHz)	26dB BW (MHz)	10 Log (B) (dB)
5180	21.220	13.267	5180	23.030	13.623
5220	22.550	13.531	5220	21.330	13.290
5240	19.040	12.797	5240	19.210	12.835

802.11n HT20 Ch0

802.11n HT20 Ch1

Frequency (MHz)	26dB BW (MHz)	10 Log (B) (dB)	Frequency (MHz)	26dB BW (MHz)	10 Log (B) (dB)
5180	22.120	13.448	5180	21.420	13.308
5220	22.200	13.464	5220	21.750	13.375
5240	22.460	13.514	5240	20.820	13.185

Unless otherwise stated the results shown in this test report refer only to the sample(s) tested and such sample(s) are retained for 90 days only.

Unless otherwise stated the results snown in this test report refer only to the sample(s) tested and such sample(s) are retained for 90 days only.
Personal Results of the Results snown in this test report refer only to the sample(s) tested and such sample(s) tested and such sample(s) tested and such sample(s) are retained for 90 days only.
Personal Results of the Results of Resul may be prosecuted to the fullest extent of the law.

f (886-2) 2298-0488



Page: 25 of 102

802.11n _HT40_Ch0

802.11n _HT40_Ch1

Frequency (MHz)	26dB BW (MHz)	10 Log (B) (dB)	Frequency (MHz)	26dB BW (MHz)	10 Log (B) (dB)
5190	40.460	16.070	5190	41.010	16.129
5230	41.580	16.189	5230	40.980	16.126

802.11ac _VHT80_Ch0

802.11ac _VHT80_Ch1

Frequency (MHz)	26dB BW (MHz)	10 Log (B) (dB)	Frequency (MHz)	26dB BW (MHz)	10 Log (B) (dB)
5210	80.320	19.048	5210	80.280	19.046

99% Bandwidth

802.11a_Ch0

802.11a_Ch1

Frequency (MHz)	99% BW (MHz)	10 Log (B) (dB)	Frequency (MHz)	99% BW (MHz)	10 Log (B) (dB)
5180	16.563	12.191	5180	16.507	12.177
5220	16.566	12.192	5220	16.612	12.204
5240	16.632	12.209	5240	16.565	12.192

802.11n_HT20_Ch0

802.11n_HT20_Ch1

Frequency (MHz)	99% BW (MHz)	10 Log (B) (dB)	Frequency (MHz)	99% BW (MHz)	10 Log (B) (dB)
5180	17.692	12.478	5180	17.686	12.476
5220	17.657	12.469	5220	17.700	12.480
5240	17.669	12.472	5240	17.650	12.467

802.11n _HT40_Ch0

802.11n _HT40_Ch1

Frequency (MHz)	99% BW (MHz)	10 Log (B) (dB)	Frequency (MHz)	99% BW (MHz)	10 Log (B) (dB)
5190	36.037	15.567	5190	36.032	15.567
5230	36.041	15.568	5230	36.028	15.566

802.11ac _VHT80_Ch0

802.11ac _VHT80_Ch1

Frequency (MHz)	99% BW (MHz)	10 Log (B) (dB)	Frequency (MHz)	99% BW (MHz)	10 Log (B) (dB)
5210	75.284	18.767	5210	75.252	18.765

Unless otherwise stated the results shown in this test report refer only to the sample(s) tested and such sample(s) are retained for 90 days only.

Unless otherwise stated the results snown in this test report refer only to the sample(s) tested and such sample(s) are retained for 90 days only.
Personal Results of the Results snown in this test report refer only to the sample(s) tested and such sample(s) tested and such sample(s) tested and such sample(s) are retained for 90 days only.
Personal Results of the Results of Resul may be prosecuted to the fullest extent of the law.



Page: 26 of 102

99% BW verification for DFS function

802.11a_Ch0

Measured Frequency Frequency Limit (MHz) (MHz) (MHz) 5240 5248.13 < 5250

802.11a_Ch1

Frequency (MHz)	Measured Frequency (MHz)	Limit (MHz)
5240	5248.13	< 5250

802.11n_HT20_Ch0

Frequency (MHz)	Measured Frequency (MHz)	Limit (MHz)
5240	5248.82	< 5250

802.11n_HT20_Ch1

Frequency (MHz)	Measured Frequency (MHz)	Limit (MHz)
5240	5248.76	< 5250

802.11n _HT40_Ch0

Frequency (MHz)	Measured Frequency (MHz)	Limit (MHz)
5230	5248.00	< 5250

802.11n _HT40_Ch1

Frequency (MHz)	Measured Frequency (MHz)	Limit (MHz)
5230	5248.00	< 5250

802.11ac _VHT80_Ch0

Frequency (MHz)	Measured Frequency (MHz)	Limit (MHz)
5210	5247.6	< 5250

802.11n _HT80_Ch1

Frequency (MHz)	Measured Frequency (MHz)	Limit (MHz)
5210	5247.7	< 5250

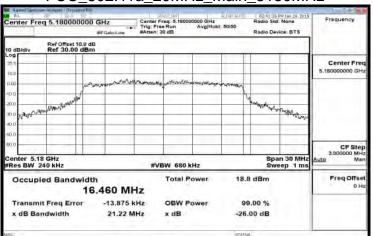
Unless otherwise stated the results shown in this test report refer only to the sample(s) tested and such sample(s) are retained for 90 days only.

Unless otherwise stated the results snown in this test report refer only to the sample(s) tested and such sample(s) are retained for 90 days only.
Personal Results of the Results snown in this test report refer only to the sample(s) tested and such sample(s) tested and such sample(s) tested and such sample(s) are retained for 90 days only.
Personal Results of the Results of Resul may be prosecuted to the fullest extent of the law.

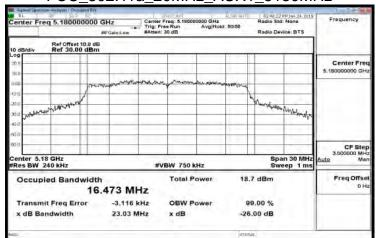


Page: 27 of 102

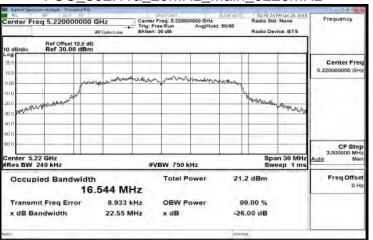
FCC_802.11a_20MHz_Main_5180MHz



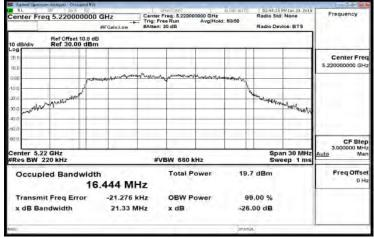
FCC_802.11a_20MHz_AUX1_5180MHz



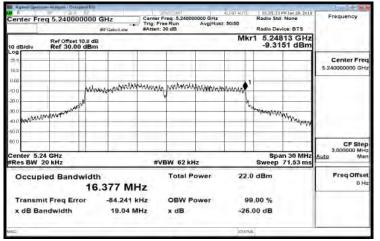
FCC_802.11a_20MHz_Main_5220MHz



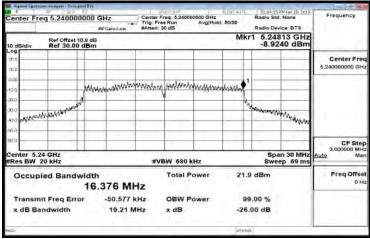
FCC_802.11a_20MHz_AUX1_ 5220MHz



FCC 802.11a 20MHz Main 5240MHz



FCC 802.11a 20MHz AUX1 5240MHz



Unless otherwise stated the results shown in this test report refer only to the sample(s) tested and such sample(s) are retained for 90 days only.

除非另有說明,此報告結果僅對測試之樣品負責,同時此樣品僅保留90天。本報告未經本公司書面許可,不可部份複製。

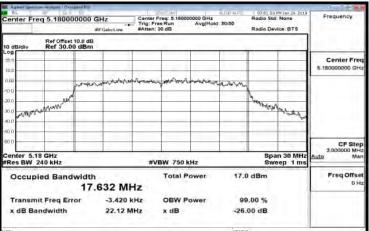
除非另有說明,此報告結果僅對測試之樣品負責,同時此株品僅保留則天。本報告未經本公司書面許勻,不可部份複製。
This document is issued by the Company subject to its General Conditions of Service printed overleaf, available on request or accessible at www.sgs.com/terms and conditions.htm and, for electronic format documents, subject to Terms and Conditions for Electronic Documents at www.sgs.com/terms_e-document.htm. Attention is drawn to the limitation of liability, indemnification and jurisdiction issues defined therein. Any holder of this document is advised that information contained hereon reflects the Company's findings at the time of its intervention only and within the limits of Client's instructions, if any. The Company's sole responsibility is to its Client and this document does not exonerate parties to a transaction from exercising all their rights and obligations under the transaction documents. This document cannot be reproduced except in full, without prior written approval of the Company. Any unauthorized alteration, forgery or falsification of the content or appearance of this document is unlawful and offenders may be prosecuted to the fullest extent of the law.

SGS Taiwan Ltd.

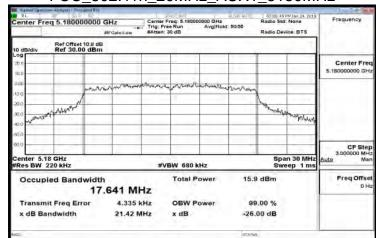


Page: 28 of 102

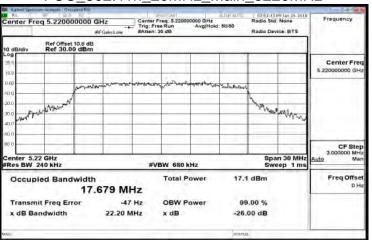
FCC_802.11n_20MHz_Main_5180MHz



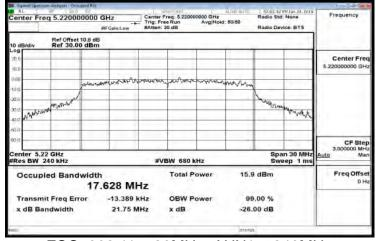
FCC_802.11n_20MHz_AUX1_5180MHz



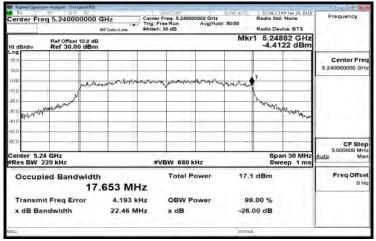
FCC_802.11n_20MHz_Main_5220MHz



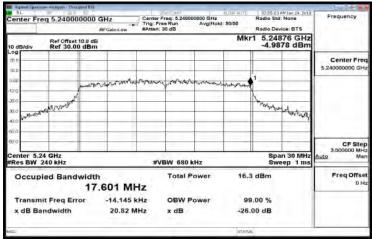
FCC_802.11n_20MHz_AUX1_ 5220MHz



FCC 802.11n 20MHz Main 5240MHz



FCC 802.11n 20MHz AUX1 5240MHz



Unless otherwise stated the results shown in this test report refer only to the sample(s) tested and such sample(s) are retained for 90 days only.

除非另有說明,此報告結果僅對測試之樣品負責,同時此樣品僅保留90天。本報告未經本公司書面許可,不可部份複製。

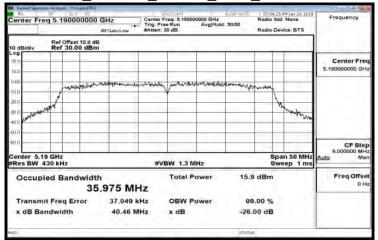
除非分有説明・此報告話未佳對測試之株部員實・同時此株部は大きな報告の大きな報告のでは、 This document is issued by the Company subject to its General Conditions of Service printed overleaf, available on request or accessible at www.sgs.com/terms and conditions.htm and, for electronic format documents, subject to Terms and Conditions for Electronic Documents at www.sgs.com/terms_e-document.htm. Attention is drawn to the limitation of liability, indemnification and jurisdiction issues defined therein. Any holder of this document is advised that information contained hereon reflects the Company's findings at the time of its intervention only and within the limits of Client's instructions, if any. The Company's sole responsibility is to its Client and this document does not exonerate parties to a transaction from exercising all their rights and obligations under the transaction documents. This document cannot be reproduced except in full, without prior written approval of the Company. Any unauthorized alteration, forgery or falsification of the content or appearance of this document is unlawful and offenders may be prosecuted to the fullest extent of the law.

SGS Taiwan Ltd.

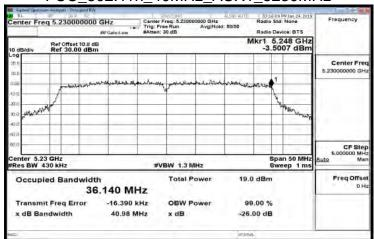


Page: 29 of 102

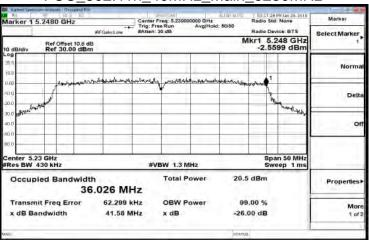
FCC_802.11n_40MHz_Main_5190MHz



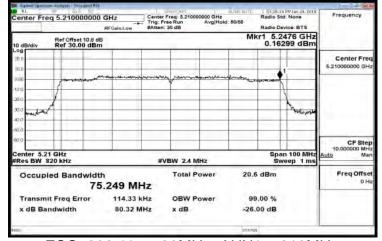
FCC_802.11n_40MHz_AUX1_5230MHz



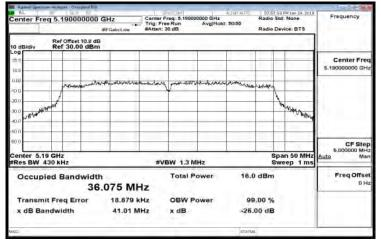
FCC_802.11n_40MHz_Main_5230MHz



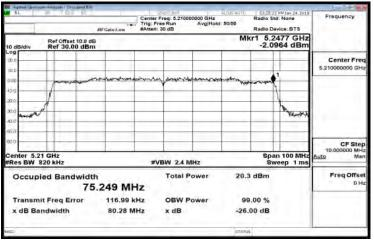
FCC_802.11ac_80MHz_Main_5210MHz



FCC 802.11n 40MHz AUX1 5190MHz



FCC_802.11ac_80MHz_AUX1_5210MHz



Unless otherwise stated the results shown in this test report refer only to the sample(s) tested and such sample(s) are retained for 90 days only.

除非另有說明,此報告結果僅對測試之樣品負責,同時此樣品僅保留90天。本報告未經本公司書面許可,不可部份複製。

This document is issued by the Company subject to its General Conditions of Seneral Conditions Seneral cuted to the fullest extent of the law.

SGS Taiwan Ltd.

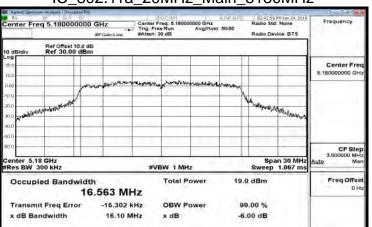
No.134,WuKungRoad,NewTaipeiIndustrialPark,WukuDistrict,NewTaipeiCity,Taiwan24803/新北市五股區新北產業園區五工路 134 號

www.tw.sas.com

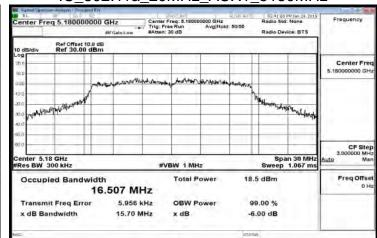


Page: 30 of 102

IC 802.11a 20MHz Main 5180MHz



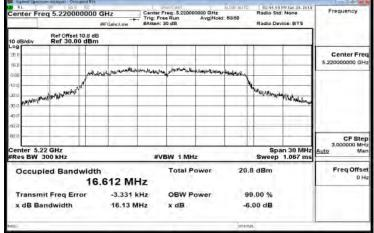
IC 802.11a 20MHz AUX1 5180MHz



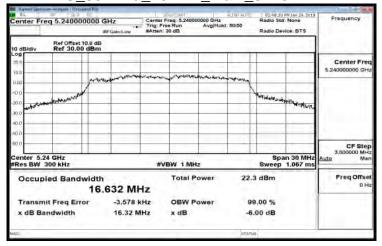
IC_802.11a_20MHz_Main_5220MHz



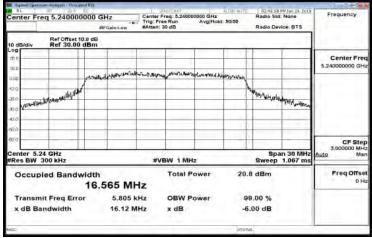
IC_802.11a_20MHz_AUX1 5220MHz



IC 802.11a 20MHz Main 5240MHz



IC 802.11a 20MHz AUX1 5240MHz



Unless otherwise stated the results shown in this test report refer only to the sample(s) tested and such sample(s) are retained for 90 days only.

Unless otherwise stated the results shown in this test report reter only to the sample(s) are retained for 90 days only.
除非另有說明,此報告結果僅對測試之樣品負責,同時此樣品僅保留到天。本報告未經本公司書面許可,不可部份複製。

This document is issued by the Company subject to its General Conditions of Service printed overleaf, available on request or accessible at www.sgs.com/terms_and_conditions.htm and, for electronic format documents, subject to Terms and Conditions for Electronic Documents at www.sgs.com/terms_e-document.htm. Attention is drawn to the limitation of liability, indemnification and jurisdiction issues defined therein. Any holder of this document is advised that information contained hereon reflects the Company's findings at the time of its intervention only and within the limits of Client's instructions, if any. The Company's sole responsibility is to its Client and this document does not exonerate parties to a transaction from exercising all their rights and obligations under the transaction documents. This document cannot be reproduced except in full, without prior written approval of the Company. Any unauthorized alteration, forgery or falsification of the content or appearance of this document is unlawful and offenders may be prosecuted to the fuller content of the full of the f cuted to the fullest extent of the law.

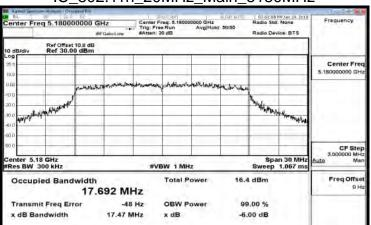
f (886-2) 2298-0488

SGS Taiwan Ltd.

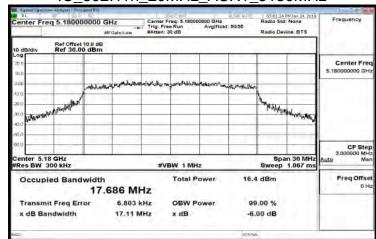


Page: 31 of 102

IC 802.11n 20MHz Main 5180MHz



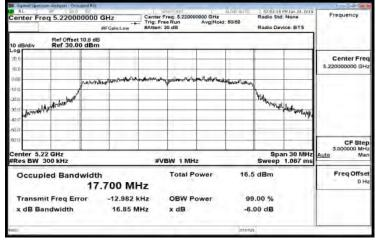
IC 802.11n 20MHz AUX1 5180MHz



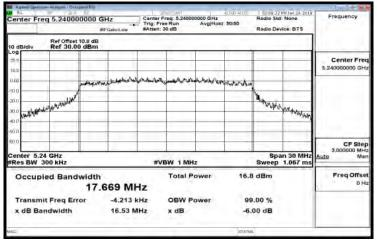
IC_802.11n_20MHz_Main_5220MHz



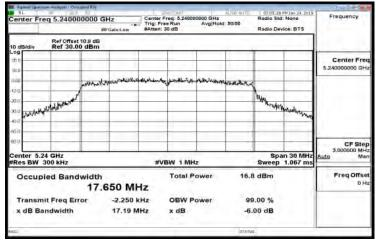
IC_802.11n_20MHz_AUX1 5220MHz



IC 802.11n 20MHz Main 5240MHz



IC 802.11n 20MHz AUX1 5240MHz



Unless otherwise stated the results shown in this test report refer only to the sample(s) tested and such sample(s) are retained for 90 days only.

Unless otherwise stated the results shown in this test report reter only to the sample(s) are retained for 90 days only.
除非另有說明,此報告結果僅對測試之樣品負責,同時此樣品僅保留到天。本報告未經本公司書面許可,不可部份複製。

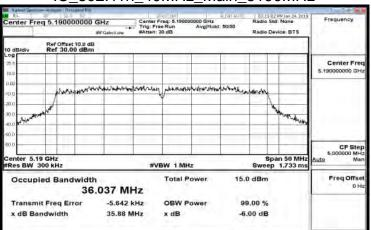
This document is issued by the Company subject to its General Conditions of Service printed overleaf, available on request or accessible at www.sgs.com/terms_and_conditions.htm and, for electronic format documents, subject to Terms and Conditions for Electronic Documents at www.sgs.com/terms_e-document.htm. Attention is drawn to the limitation of liability, indemnification and jurisdiction issues defined therein. Any holder of this document is advised that information contained hereon reflects the Company's findings at the time of its intervention only and within the limits of Client's instructions, if any. The Company's sole responsibility is to its Client and this document does not exonerate parties to a transaction from exercising all their rights and obligations under the transaction documents. This document cannot be reproduced except in full, without prior written approval of the Company. Any unauthorized alteration, forgery or falsification of the content or appearance of this document is unlawful and offenders may be prosecuted to the fuller content of the full of the f cuted to the fullest extent of the law.

f (886-2) 2298-0488

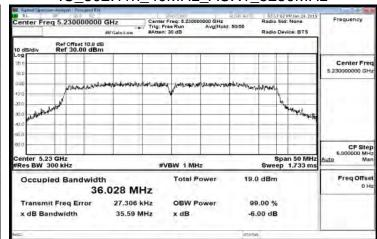


Page: 32 of 102

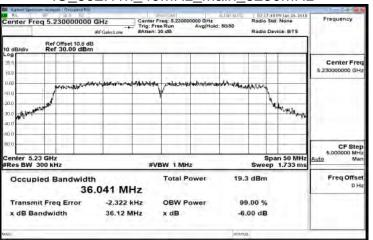
IC 802.11n 40MHz Main 5190MHz



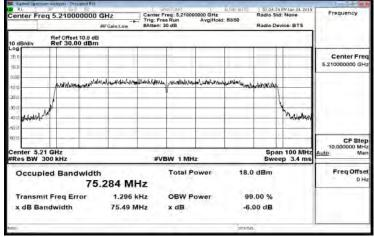
IC 802.11n 40MHz AUX1 5230MHz



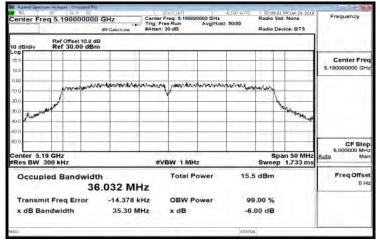
IC_802.11n_40MHz_Main_5230MHz



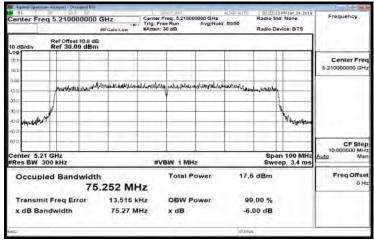
IC_802.11ac_80MHz_Main_ 5210MHz



IC 802.11n 40MHz AUX1 5190MHz



IC 802.11ac 80MHz AUX1 5210MHz



Unless otherwise stated the results shown in this test report refer only to the sample(s) tested and such sample(s) are retained for 90 days only.

除非另有說明,此報告結果僅對測試之樣品負責,同時此樣品僅保留90天。本報告未經本公司書面許可,不可部份複製。

除非另有說明,此報告結果僅對測試之樣品負責,同時此株品僅保留則天。本報告未經本公司書面許勻,不可部份複製。
This document is issued by the Company subject to its General Conditions of Service printed overleaf, available on request or accessible at www.sgs.com/terms and conditions.htm and, for electronic format documents, subject to Terms and Conditions for Electronic Documents at www.sgs.com/terms_e-document.htm. Attention is drawn to the limitation of liability, indemnification and jurisdiction issues defined therein. Any holder of this document is advised that information contained hereon reflects the Company's findings at the time of its intervention only and within the limits of Client's instructions, if any. The Company's sole responsibility is to its Client and this document does not exonerate parties to a transaction from exercising all their rights and obligations under the transaction documents. This document cannot be reproduced except in full, without prior written approval of the Company. Any unauthorized alteration, forgery or falsification of the content or appearance of this document is unlawful and offenders may be prosecuted to the fullest extent of the law.

SGS Taiwan Ltd.



Page: 33 of 102

MAXIMUM CONDUCTED OUTPUT POWER MEASUREMENT

9.1 Standard Applicable

FCC

OPERZTION Band		EUT CATEGORY	LIMIT
		Access Point (Master device)	1 Watt(30dBm)
U-NII-1		Fixed point-to-point Access Ponit	1 Watt(30dBm)
	V	Mobile and portable client device	250mW(23.98dBm)
U-NII-2A			250mW(23.98dBm) or 11dBm+10 log B
U-NII-2C			250mW(23.98dBm) or 11dBm+10 log B
U-NII-3			1 Watt(30dBm)

If transmitting antennas of directional gain greater than 6 dBi are used, the Maximum transmit power shall be reduced by the amount in dB that the direction-al gain of the antenna exceeds 6 dBi.

ISED

OPERZTION FREQUENCY BAND	LIMIT
5150~5250 MHz	EIRP shall not exceed 200 mW or 10 + 10 log ₁₀ B, dBm
5250~5350 MHz	Conducted output power shall not exceed 250 mW or 11 +10 log10B EIRP shall not exceed 1.0 W or 17 + 10 log10B, dBm
5470-5600 MHz and 5650-5725 MHz	Conducted output power shall not exceed 250 mW or 11 +10 log ₁₀ B EIRP shall not exceed 1.0 W or 17 + 10 log ₁₀ B, dBm
5725~5850 MHz	Conducted output power shall not exceed 1 W

For equipment operating in the band 5725-5850 MHz, If transmitting antennas of directional gain greater than 6 dBi are used, the Maximum transmit power shall be reduced by the amount in dB that the directional gain of the antenna exceeds 6 dBi.

Unless otherwise stated the results shown in this test report refer only to the sample(s) tested and such sample(s) are retained for 90 days only.

Unless otherwise stated the results snown in this test report refer only to the sample(s) tested and such sample(s) are retained for 90 days only.
Personal Results of the Results snown in this test report refer only to the sample(s) tested and such sample(s) tested and such sample(s) tested and such sample(s) are retained for 90 days only.
Personal Results of the Results of Resul may be prosecuted to the fullest extent of the law.



Page: 34 of 102

Note:

As per FCC KDB 662911 D01

Unequal antenna gains, with equal transmit powers. For antenna gains given by G1, G2, ..., GN dBi.

- (i) If transmit signals are correlated, then Directional gain
- = $10 \log[(10^{G1/20} + 10^{G2/20} + ... + 10^{GN/20})^2/N_{ANT}] dBi$

[Note the "20"s in the denominator of each exponent and the square of the sum of terms; the object is to combine the signal levels coherently.]

The antenna gain is not grater than 6 dBi. Therefore, reduction of power is not required.

9.2 Measurement Procedure

- Place the EUT on the table and set it in transmitting mode.
- 2. The testing follows FCC KDB 789033 D02 General UNII Test Procedures New Rules .
- Remove the antenna from the EUT and then connect a low loss RF cable from the antenna 3. port to the power meter
- Power Meter is used as the auxiliary test equipment to conduct the output power measurement.
- Record the max. reading and add 10 log(1/duty cycle). 5.
- Repeat above procedures until all frequency (low, middle, and high channel) measured were complete.

Unless otherwise stated the results shown in this test report refer only to the sample(s) tested and such sample(s) are retained for 90 days only.

除非另有說明,此報告結果僅對測試之樣品負責。同時此樣品僅保留別天。本報告未經本公司書面許可,不可部份複製。
This document is issued by the Company subject to its General Conditions of Service printed overleaf, available on request or accessible at www.sgs.com/terms and conditions.htm and, for electronic format documents, subject to Terms and Conditions for Electronic Documents at www.sgs.com/terms e-document.htm.

Attention is drawn to the limitation of liability, indemnification and jurisdiction issues defined therein. Any holder of this document is advised that information contained hereon reflects the Company's findings at the time of its intervention only and within the limits of Client's instructions, if any. The Company's sole responsibility is to its Client and this document does not exonerate parties to a transaction from exercising all their rights and obligations under the transaction documents. This document cannot be reproduced except in full, without prior written approval of the Company. Any unauthorized alteration, forgery or falsification of the content or appearance of this document is unlawful and offenders may be prosecuted to the fullest extent of the law.

f (886-2) 2298-0488

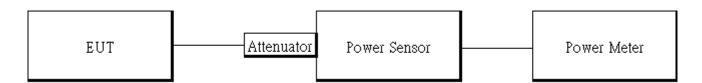


Page: 35 of 102

9.3 Measurement Equipment Used

SGS Conducted Room									
EQUIPMENT TYPE	MFR	MODEL NUMBER	SERIAL NUMBER	LAST CAL.	CAL DUE.				
Power Meter	Anritsu	ML2496A	1326001	08/09/2018	08/02/2019				
Power Sensor	Anritsu	MA2411B	1315048	08/09/2018	08/02/2019				
Power Sensor	Anritsu	MA2411B	1315049	08/09/2018	08/02/2019				
Attenuator	Marvelous	MVE2213-10	RF30	12/25/2018	12/24/2019				

9.4 Test Set-up



9.5 Measurement Result

Conducted output power (FCC)

802.11a Ch0

СН	Frequency (MHz)	Data Rate	TOTAL POWER (dBm)	TOTAL POWER (mW)	REQUIRED LIMIT (dBm)	RESULT
36	5180	6	13.70	23.428	23.98	PASS
44	5220	6	15.38	34.493	23.98	PASS
48	5240	6	15.39	34.573	23.98	PASS

802.11a Ch1

СН	Frequency (MHz)	Data Rate	TOTAL POWER (dBm)	TOTAL POWER (mW)	REQUIRED LIMIT (dBm)	RESULT
36	5180	6	13.90	24.532	23.98	PASS
44	5220	6	15.86	38.524	23.98	PASS
48	5240	6	15.87	38.613	23.98	PASS

Unless otherwise stated the results shown in this test report refer only to the sample(s) tested and such sample(s) are retained for 90 days only.

Unless otherwise stated the results snown in this test report refer only to the sample(s) tested and such sample(s) are retained for 90 days only.
Personal Results of the Results snown in this test report refer only to the sample(s) tested and such sample(s) tested and such sample(s) tested and such sample(s) are retained for 90 days only.
Personal Results of the Results of Resul may be prosecuted to the fullest extent of the law.



Page: 36 of 102

802.11n_HT20_Ch0

СН	Frequency (MHz)	Data Rate	TOTAL POWER (dBm)	TOTAL POWER (mW)	REQUIRED LIMIT (dBm)	RESULT
36	5180	MCS0	14.02	25.212	23.98	PASS
44	5220	MCS0	14.06	25.445	23.98	PASS
48	5240	MCS0	14.31	26.953	23.98	PASS

802.11n HT20 Ch1

СН	Frequency (MHz)	Data Rate	TOTAL POWER (dBm)	TOTAL POWER (mW)	REQUIRED LIMIT (dBm)	RESULT
36	5180	MCS0	14.10	25.680	23.98	PASS
44	5220	MCS0	14.26	26.644	23.98	PASS
48	5240	MCS0	14.38	27.391	23.98	PASS

802.11n HT20 MIMO

					1		T	
СН	Frequency (MHz)	Data	Avg. POWER (dBm)					DECLUT
		Rate	CH 0	CH 1	(dBm)	POWER (mW)	(dBm)	RESULT
36	5180	MCS8	10.4	10.7	14.43	27.757	23.98	PASS
44	5220	MCS8	10.5	10.6	14.40	27.521	23.98	PASS
48	5240	MCS8	10.6	10.8	14.56	28.556	23.98	PASS

802.11n HT40 Ch0

000000000000000000000000000000000000000											
СН	Frequency (MHz)	Data Rate	TOTAL POWER (dBm)	TOTAL POWER (mW)	REQUIRED LIMIT (dBm)	RESULT					
38	5190	MCS0	11.56	14.327	23.98	PASS					
46	5230	MCS0	15.96	39.459	23.98	PASS					

802.11n_HT40_Ch1

СН	Frequency (MHz)	Data Rate	TOTAL POWER (dBm)	TOTAL POWER (mW)	REQUIRED LIMIT (dBm)	RESULT
38	5190	MCS0	12.96	19.776	23.98	PASS
46	5230	MCS0	16.07	40.471	23.98	PASS

Unless otherwise stated the results shown in this test report refer only to the sample(s) tested and such sample(s) are retained for 90 days only.

Unless otherwise stated the results snown in this test report refer only to the sample(s) tested and such sample(s) are retained for 90 days only.
Personal Results of the Results snown in this test report refer only to the sample(s) tested and such sample(s) tested and such sample(s) tested and such sample(s) are retained for 90 days only.
Personal Results of the Results of Resul may be prosecuted to the fullest extent of the law.



Page: 37 of 102

802.11n HT40 MIMO

СН	Frequency	Data	Avg. POW			OTAL TOTAL REQUIRED LIMIT		DEGIII T
СП	(MHz)	Rate CH 0	CH 0	CH 1	(dBm)	(mW)	(dBm)	RESULT
38	5190	MCS8	8.25	9.11	12.44	17.551	23.98	PASS
46	5230	MCS8	13.1	13.5	17.02	50.363	23.98	PASS

802.11ac VHT80 Ch0

СН	Frequency (MHz)	Data Rate	TOTAL POWER (dBm)	TOTAL POWER (mW)	REQUIRED LIMIT (dBm)	RESULT
42	5210	MCS0	13.15	20.641	23.98	PASS

802.11ac VHT80 Ch1

СН	Frequency (MHz)	Data Rate	TOTAL POWER (dBm)	TOTAL POWER (mW)	REQUIRED LIMIT (dBm)	RESULT
42	5210	MCS0	13.28	21.268	23.98	PASS

802.11ac_VHT80_MIMO

СН	Frequency (MHz)	equency Data	Avg. POWER (dBm)			TOTAL POWER	REQUIRED LIMIT	RESULT
			CH 0	CH 1	(dBm)	(mW)	(dBm)	KLSULI
42	5210	MCS0	10.3	10.4	14.09	25.663	23.98	PASS

Unless otherwise stated the results shown in this test report refer only to the sample(s) tested and such sample(s) are retained for 90 days only.

Unless otherwise stated the results snown in this test report refer only to the sample(s) tested and such sample(s) are retained for 90 days only.
Personal Results of the Results snown in this test report refer only to the sample(s) tested and such sample(s) tested and such sample(s) tested and such sample(s) are retained for 90 days only.
Personal Results of the Results of Resul may be prosecuted to the fullest extent of the law.

SGS Taiwan Ltd. No.134, WuKung Road, New Taipei Industrial Park, Wuku District, New Taipei City, Taiwan 24803/新北市五股區新北產業園區五工路 134 號



Page: 38 of 102

EIRP

802.11a_Ch0

СН	Frequency (MHz)	TOTAL POWER (dBm)		EIRP (dBm)	EIRP (mW)	REQUIRED LIMIT (dBm)	RESULT
36	5180	13.70	-2.400	11.30	13.481	23.01 or 10+10log(B)= 22.19	PASS
44	5220	15.38	-2.400	12.98	19.849	23.01 or 10+10log(B)= 22.19	PASS
48	5240	15.39	-2.400	12.99	19.895	23.01 or 10+10log(B)= 22.21	PASS

802.11a_Ch1

СН	Frequency (MHz)	TOTAL POWER (dBm)	Antenna Gain (dBi)	EIRP (dBm)	EIRP (mW)		REQUIRED LIMIT (dBm)		RESULT
36	5180	13.90	-3.600	10.30	10.709	23.01	or 10+10log(B)=	22.18	PASS
44	5220	15.86	-3.600	12.26	16.816	23.01	or 10+10log(B)=	22.20	PASS
48	5240	15.87	-3.600	12.27	16.855	23.01	or 10+10log(B)=	22.19	PASS

802.11n_HT20_Ch0

СН	Frequency (MHz)	TOTAL POWER (dBm)	Antenna Gain (dBi)	EIRP (dBm)	EIRP (mW)	REQUIRED LIMIT (dBm)	RESULT
36	5180	14.02	-2.400	11.62	14.508	23.01 or 10+10log(B)= 22.48	PASS
44	5220	14.06	-2.400	11.66	14.642	23.01 or 10+10log(B)= 22.47	PASS
48	5240	14.31	-2.400	11.91	15.510	23.01 or 10+10log(B)= 22.47	PASS

802.11n_HT20_Ch1

СН	Frequency (MHz)	TOTAL POWER (dBm)	Antenna Gain (dBi)	EIRP (dBm)	EIRP (mW)	REQUIRED LIMIT (dBm)	RESULT
36	5180	14.10	-3.600	10.50	11.210	23.01 or 10+10log(B)= 22.48	PASS
44	5220	14.26	-3.600	10.66	11.631	23.01 or 10+10log(B)= 22.48	PASS
48	5240	14.38	-3.600	10.78	11.956	23.01 or 10+10log(B)= 22.47	PASS

Unless otherwise stated the results shown in this test report refer only to the sample(s) tested and such sample(s) are retained for 90 days only.

Unless otherwise stated the results snown in this test report refer only to the sample(s) tested and such sample(s) are retained for 90 days only.
Personal Results of the Results snown in this test report refer only to the sample(s) tested and such sample(s) tested and such sample(s) tested and such sample(s) are retained for 90 days only.
Personal Results of the Results of Resul may be prosecuted to the fullest extent of the law.



Page: 39 of 102

802.11n_HT20_MIMO

СН	Frequency (MHz)	TOTAL POWER (dBm)	Antenna Gain (dBi)	EIRP (dBm)	EIRP (mW)		REQUIRED LIMIT (dBm)		RESULT
36	5180	14.43	0.031	14.46	27.956	23.01	or 10+10log(B)=	22.48	PASS
44	5220	14.40	0.031	14.43	27.718	23.01	or 10+10log(B)=	22.47	PASS
48	5240	14.56	0.031	14.59	28.761	23.01	or 10+10log(B)=	22.47	PASS

802.11n_HT40_Ch0

СН	Frequency (MHz)	TOTAL POWER (dBm)	Antenna Gain (dBi)	EIRP (dBm)	EIRP (mW)	REQUIRED LIMIT (dBm)	RESULT
38	5190	11.56	-2.400	9.16	8.244	23.01 or 10+10log(B)= 25.57	PASS
46	5230	15.96	-2.400	13.56	22.706	23.01 or 10+10log(B)= 25.57	PASS

802.11n_HT40_Ch1

СН	Frequency (MHz)	TOTAL POWER (dBm)	Antenna Gain (dBi)	EIRP (dBm)	EIRP (mW)		REQUIRED LIMIT (dBm)		RESULT
38	5190	12.96	-3.600	9.36	8.633	23.01	or 10+10log(B)=	25.57	PASS
46	5230	16.07	-3.600	12.47	17.666	23.01	or 10+10log(B)=	25.57	PASS

802.11n_HT40_MIMO

СН	Frequency (MHz)	TOTAL POWER (dBm)	Antenna Gain (dBi)	EIRP (dBm)	EIRP (mW)		REQUIRED LIMIT (dBm)		RESULT
38	5190	12.44	0.031	12.47	17.677	23.01	or 10+10log(B)=	25.57	PASS
46	5230	17.02	0.031	17.05	50.724	23.01	or 10+10log(B)=	25.57	PASS

802.11ac_VHT80_Ch0

СН	Frequency (MHz)	TOTAL POWER (dBm)	Antenna Gain (dBi)	EIRP (dBm)	EIRP (mW)	REQUIRED LIMIT (dBm)	RESULT
42	5210	13.15	-2.400	10.75	11.877	23.01 or 10+10log(B)= 28.77	PASS

Unless otherwise stated the results shown in this test report refer only to the sample(s) tested and such sample(s) are retained for 90 days only.

Unless otherwise stated the results snown in this test report refer only to the sample(s) tested and such sample(s) are retained for 90 days only.
Personal Results of the Results snown in this test report refer only to the sample(s) tested and such sample(s) tested and such sample(s) tested and such sample(s) are retained for 90 days only.
Personal Results of the Results of Resul may be prosecuted to the fullest extent of the law.



Page: 40 of 102

802.11ac_VHT80_Ch1

СН	Frequency (MHz)	TOTAL POWER (dBm)	Antenna Gain (dBi)	EIRP (dBm)	EIRP (mW)	REQUIRED LIMIT (dBm)	RESULT
42	5210	13.28	-3.600	9.68	9.284	23.01 or 10+10log(B)= 28.77	PASS

802.11ac_VHT80_MIMO

СН	Frequency (MHz)	TOTAL POWER (dBm)	Antenna Gain (dBi)	EIRP (dBm)	EIRP (mW)	REQUIRED LIMIT (dBm)	RESULT
42	5210	14.09	0.031	14.12	25.847	23.01 or 10+10log(B)= 28.77	PASS

Unless otherwise stated the results shown in this test report refer only to the sample(s) tested and such sample(s) are retained for 90 days only.

Unless otherwise stated the results snown in this test report refer only to the sample(s) tested and such sample(s) are retained for 90 days only.
Personal Results of the Results snown in this test report refer only to the sample(s) tested and such sample(s) tested and such sample(s) tested and such sample(s) are retained for 90 days only.
Personal Results of the Results of Resul may be prosecuted to the fullest extent of the law.



Page: 41 of 102

10 MAXIMUM POWER SPECTRAL DENSITY

10.1 Standard Applicable

FCC

OPERZTION Band	EUT CATEGORY		LIMIT
		Access Point (Master device)	17dBm/ MHz
U-NII-1	Fixed point-to-point Access Ponit		
		Mobile and portable client device	11dBm/ MHz
U-NII-2A			11dBm/ MHz
U-NII-2C			11dBm/ MHz
U-NII-3			30dBm/ 500kHz

If transmitting antennas of directional gain greater than 6 dBi are used, the Maximum power spectral density shall be reduced by the amount in dB that the directional gain of the antenna exceeds 6 dBi.

ISED

OPERZTION FREQUENCY BAND	LIMIT
5150~5250 MHz	EIRP spectral density 10 dBm / MHz
5250~5350 MHz	11dBm / MHz
5470-5600 MHz and 5650-5725 MHz	11dBm / MHz
5725~5850 MHz	30dBm / 500 kHz

For equipment operating in the band 5725-5850 MHz, If transmitting antennas of directional gain greater than 6 dBi are used, the Maximum power spectral density shall be reduced by the amount in dB that the directional gain of the antenna exceeds 6 dBi.

Unless otherwise stated the results shown in this test report refer only to the sample(s) tested and such sample(s) are retained for 90 days only.

Unless otherwise stated the results snown in this test report refer only to the sample(s) tested and such sample(s) are retained for 90 days only.
Personal Results of the Results snown in this test report refer only to the sample(s) tested and such sample(s) tested and such sample(s) tested and such sample(s) are retained for 90 days only.
Personal Results of the Results of Resul may be prosecuted to the fullest extent of the law.



Page: 42 of 102

Note:

As per FCC KDB 662911 D01

Unequal antenna gains, with equal transmit powers. For antenna gains given by G1, G2, ..., GN dBi.

- (i) If transmit signals are correlated, then Directional gain
- = $10 \log[(10^{G1/20} + 10^{G2/20} + ... + 10^{GN/20})^2/N_{ANT}] dBi$

[Note the "20"s in the denominator of each exponent and the square of the sum of terms; the object is to combine the signal levels coherently.]

The antenna gain is not grater than 6 dBi. Therefore, reduction of power is not required.

10.2 Measurement Procedure

- **1.** Place the EUT on the table and set it in transmitting mode.
- 2. The testing follows FCC KDB 789033 D02 General UNII Test Procedures New Rules.
- 3. Remove the antenna from the EUT and then connect a low loss RF cable from the antenna port to Spectrum.
- 4. For U-NII1, U-NII-2A, U-NII-2C Band:

Set RBW=1MHz, VBW=3MHz, where span is enough to capture the entire bandwidth, Sweep time = Auto (601 pts), detector = sample, traces 100 sweeps of video averaging. (SA-2 with the omission of procedure x, the integration with 26dB EBW bandwidth)

For U-NII-3 Band:

Set RBW=500 kHz, VBW≥ 3RBW, where span is enough to capture the entire bandwidth, Sweep time = Auto (601 pts), detector = sample, traces 100 sweeps of video averaging. (SA-2 with the omission of procedure x, the integration with 26dB EBW bandwidth)

- 5. User the cursor on spectrum to peak search the highest level of trace
- **6.** Record the max. reading and add 10 log(1/duty cycle).
- 7. Repeat above procedures until all default test channel (low, middle, and high) was complete.
- 8. 802.11n MIMO mode: offset is set following "measure and add 10 Log (N)" on spectrum to measure the PSD for MIMO mode. Offset = cable loss + 10 log (N), where N is number of transmitting antenna. N=2 for this given application.

Note: For the test of PSD at MIMO mode, the highest emission of worst case employing Measure and add 10 log (N) technical is reported on this report after the comparison between Main Antenna at single transmitting mode and Aux that yields the higher value. The MIMO transmitting mode produces higher value of outcome

Unless otherwise stated the results shown in this test report refer only to the sample(s) tested and such sample(s) are retained for 90 days only.

除非另有說明,此報告結果僅對測試之樣品負責,同時此樣品僅保留別天。本報告未經本公司書面許可,不可部份複製。
This document is issued by the Company subject to its General Conditions of Service printed overleaf, available on request or accessible at www.sgs.com/terms and conditions.htm and, for electronic format documents, subject to Terms and Conditions for Electronic Documents at www.sgs.com/terms e-document.htm.

Attention is drawn to the limitation of liability, indemnification and jurisdiction issues defined therein. Any holder of this document is advised that information contained hereon reflects the Company's findings at the time of its intervention only and within the limits of Client's instructions, if any. The Company's sole responsibility is to its Client and this document does not exonerate parties to a transaction from exercising all their rights and obligations under the transaction documents. This document cannot be reproduced except in full, without prior written approval of the Company. Any unauthorized alteration, forgery or falsification of the content or appearance of this document is unlawful and offenders may be prosecuted to the fullest extent of the law.

SGS Taiwan Ltd. No.134, WuKung Road, New Taipeilndustrial Park, Wuku District, New TaipeiCity, Taiwan 24803/新北市五股區新北產業園區五工路 134 號

www.tw.sgs.com

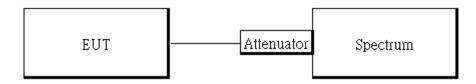


Page: 43 of 102

10.3 **Measurement Equipment Used**

	SGS Conducted Room										
EQUIPMENT TYPE	MFR	MODEL NUMBER	SERIAL NUMBER	LAST CAL.	CAL DUE.						
Spectrum Analyzer	Agilent	N9010A	MY51440113	06/20/2018	06/19/2019						
Attenuator	Marvelous	MVE2213-10	RF30	12/25/2018	12/24/2019						
DC Block	PASTERNACK	PE8210	RF29	12/25/2018	12/24/2019						

10.4 Test Set-up



10.5 **Measurement Result**

For FCC

POWER DENSITY 802.11a MODE										
Frequency (MHz) PSD W/O I Factor (dBm)		Duty Factor	PSD With Duty Factor (dBm)	Limit (dBm)	Margin (dB)					
5180	2.47	0.22	2.69	11	-14.31					
5220	4.93	0.22	5.15	11	-11.85					
5240	0.45	0.22	0.67	11	-16.33					

Р	POWER DENSITY 802.11n HT20 MODE (MIMO)									
Frequency (MHz)	PSD W/O Duty Factor (dBm)	Duty Factor	PSD With Duty Factor (dBm)	Limit (dBm)	Margin (dB)					
5180	-1.95	0.72	-1.23	11	-18.23					
5220	-3.85	0.72	-3.13	11	-20.13					
5240	-3.24	0.72	-2.52	11	-19.52					

Unless otherwise stated the results shown in this test report refer only to the sample(s) tested and such sample(s) are retained for 90 days only.

Unless otherwise stated the results snown in this test report refer only to the sample(s) tested and such sample(s) are retained for 90 days only.
Personal Results of the Results snown in this test report refer only to the sample(s) tested and such sample(s) tested and such sample(s) tested and such sample(s) are retained for 90 days only.
Personal Results of the Results of Resul may be prosecuted to the fullest extent of the law.



Page: 44 of 102

POWER DENSITY 802.11n HT40 MODE (MIMO)									
Frequency (MHz)	PSD W/O Duty Factor (dBm)	Duty Factor	PSD With Duty Factor (dBm)	Limit (dBm)	Margin (dB)				
5190	-4.52	0.73	-3.79	11	-20.79				
5230	-1.43	0.73	-0.70	11	-17.70				

POWER DENSITY 802.11ac VHT80 MODE (MIMO)									
Frequency (MHz)									
5210	0 -5.61 0.75 -4.86 11 -21.86								

For IC

EIRP spectral density 802.11a MODE									
Freq. (MHz)	PSD (dBm)	Ant. Gain (dBi)	EIRP SD (dBm)	Limit (dBm)	Margin (dB)				
5180	2.69	-2.40	0.29	10	-9.71				
5220	5.15	-2.40	2.75	10	-7.25				
5240	0.67	-2.40	-1.73	10	-11.73				

EIRP spectral density 802.11n HT20 MODE (MIMO)								
Freq. (MHz)	PSD (dBm)	Ant. Gain (dBi)	EIRP SD (dBm)	Limit (dBm)	Margin (dB)			
5180	-1.23	0.03	-1.19	10	-11.19			
5220	-3.13	0.03	-3.09	10	-13.09			
5240	-2.52	0.03	-2.48	10	-12.48			

Unless otherwise stated the results shown in this test report refer only to the sample(s) tested and such sample(s) are retained for 90 days only.

t (886-2) 2299-3279

Unless otherwise stated the results snown in this test report refer only to the sample(s) tested and such sample(s) are retained for 90 days only.
Personal Results of the Results snown in this test report refer only to the sample(s) tested and such sample(s) tested and such sample(s) tested and such sample(s) are retained for 90 days only.
Personal Results of the Results of Resul may be prosecuted to the fullest extent of the law.

SGS Taiwan Ltd. No.134,WuKungRoad,NewTaipeilndustrialPark,WukuDistrict,NewTaipeiCity,Taiwan24803/新北市五股區新北產業園區五工路 134 號

www.tw.sgs.com



Page: 45 of 102

EIRP spectral density 802.11n HT40 MODE (MIMO)								
Freq. (MHz)	PSD (dBm)	Ant. Gain (dBi)	EIRP SD (dBm)	Limit (dBm)	Margin (dB)			
5180	-3.79	0.03	-3.76	10	-13.76			
5220	-0.70	0.03	-0.67	10	-10.67			

EIRP spectral density 802.11ac VHT80 MODE (MIMO)							
Freq. (MHz)							
5210	-4.86	0.03	-4.83	10	-14.83		

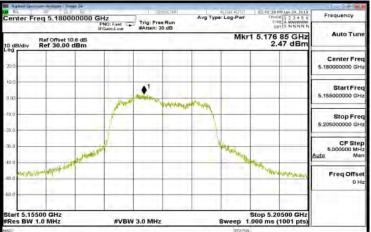
Unless otherwise stated the results shown in this test report refer only to the sample(s) tested and such sample(s) are retained for 90 days only.

Unless otherwise stated the results snown in this test report refer only to the sample(s) tested and such sample(s) are retained for 90 days only.
Personal Results of the Results snown in this test report refer only to the sample(s) tested and such sample(s) tested and such sample(s) tested and such sample(s) are retained for 90 days only.
Personal Results of the Results of Resul may be prosecuted to the fullest extent of the law.



Page: 46 of 102

802.11a 20MHz 5180MHz

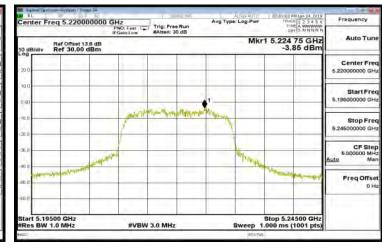


802.11n 20MHz 5180MHz



802.11a 20MHz 5220MHz

802.11n_20MHz_5220MHz



nter Freq 5.220000000 GHz Mkr1 5.222 30 GHz 4.93 dBm Center Fre Stop Fre CF Step

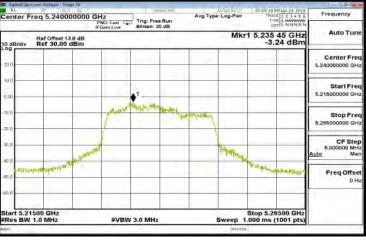
802.11a 20MHz 5240MHz

#VBW 3.0 MHz

5.19500 GHz BW 1.0 MHz



802.11n 20MHz 5240MHz



Unless otherwise stated the results shown in this test report refer only to the sample(s) tested and such sample(s) are retained for 90 days only.

Unless otherwise stated the results shown in this test report reter only to the sample(s) are retained for 90 days only.
除非另有說明,此報告結果僅對測試之樣品負責,同時此樣品僅保留到天。本報告未經本公司書面許可,不可部份複製。

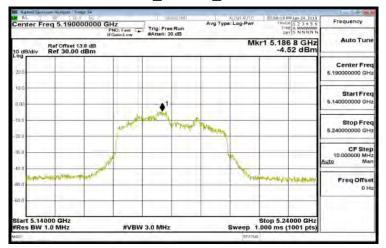
This document is issued by the Company subject to its General Conditions of Service printed overleaf, available on request or accessible at www.sgs.com/terms_and_conditions.htm and, for electronic format documents, subject to Terms and Conditions for Electronic Documents at www.sgs.com/terms_e-document.htm. Attention is drawn to the limitation of liability, indemnification and jurisdiction issues defined therein. Any holder of this document is advised that information contained hereon reflects the Company's findings at the time of its intervention only and within the limits of Client's instructions, if any. The Company's sole responsibility is to its Client and this document does not exonerate parties to a transaction from exercising all their rights and obligations under the transaction documents. This document cannot be reproduced except in full, without prior written approval of the Company. Any unauthorized alteration, forgery or falsification of the content or appearance of this document is unlawful and offenders may be prosecuted to the fuller content of the full of the f cuted to the fullest extent of the law.

SGS Taiwan Ltd.

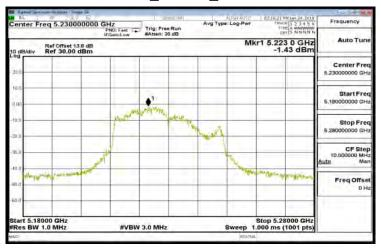


Page: 47 of 102

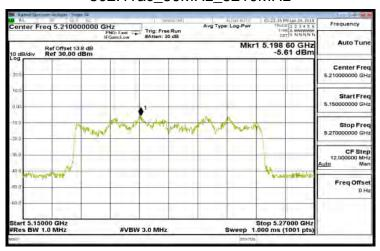
802.11n 40MHz 5190MHz



802.11n_40MHz_5230MHz



802.11ac 80MHz 5210MHz



Unless otherwise stated the results shown in this test report refer only to the sample(s) tested and such sample(s) are retained for 90 days only.

Unless otherwise stated the results shown in this test report reter only to the sample(s) tested and such sample(s) are retained for 90 days only. 除非另有說明,此根告结果僅對調試之樣品負責。同時此樣品僅保留的反。 本粮号结果心可書面許可,不可能的複製。
This document is issued by the Company subject to its General Conditions of Service printed overleaf, available on request or accessible at www.sgs.com/terms and conditions.htm and, for electronic format documents, subject to Terms and Conditions for Electronic Documents at www.sgs.com/terms e-document.htm. Attention is drawn to the limitation of liability, indemnification and jurisdiction issues defined therein. Any holder of this document is advised that information contained hereon reflects the Company's findings at the time of its intervention only and within the limits of Cleint's instructions, if any. The Company's sole responsibility is to its Client and this document does not exonerate parties to a transaction from exercising all their rights and obligations under the transaction documents. This document cannot be reproduced except in full, without prior written approval of the Company. Any unauthorized alteration, forgery or falsification of the content or appearance of this document is unlawful and offenders may be prosecuted to the fuller extent of the law. cuted to the fullest extent of the law.

f (886-2) 2298-0488



Page: 48 of 102

11 UNDESIRABLE RADIATED EMISSION MEASUREMENT

11.1 Standard Applicable

The maximum emissions outside of the frequency bands of operation shall be attenuated in accordance with the following limits:

- 1. For transmitters operating in the 5.15-5.25 GHz band: All emissions outside of the 5.15-5.35 GHz band shall not exceed an e.i.r.p. of −27 dBm/MHz.
- 2. For transmitters operating in the 5.725-5.85 GHz band: All emissions shall be limited to a level of -27 dBm/MHz at 75 MHz or more above or below the band edge increasing linearly to 10 dBm/MHz at 25 MHz above or below the band edge, and from 25 MHz above or below the band edge increasing linearly to a level of 15.6 dBm/MHz at 5 MHz above or below the band edge, and from 5 MHz above or below the band edge increasing linearly to a level of 27 dBm/MHz at the band edge.

APPLICABLE TO	LI	MIT		
FCC KDB 789033 D02 General UNII Test Procedures New Rules	FIELD STRENGTH AT 3m			
	PK: 74 (dBμV/m)	AV 54 (dBµV/m)		
APPLICABLE TO	EIRP LIMIT	FIELD STRENGTH AT 3m		
15.407(b)(1) RSS-247 6.2.1.2				
15.407(b)(2) RSS-247 6.2.2.2	PK: -27 (dBm/MHz)	PK: 68.3 (dBµV/m)		
15.407(b)(3) RSS-247 6.2.3.2				
	PK:-27 (dBm/MHz) *1	PK: 68.2(dBµV/m) *1		
15.407(b)(4)(i)	PK:10 (dBm/MHz) *2	PK:105.2 (dBµV/m) *2		
RSS-247 6.2.4.2	PK:15.6 (dBm/MHz) *3 PK:27 (dBm/MHz) *4	PK: 110.8(dBµV/m) *3 PK:122.2 (dBµV/m) *4		

^{*1} beyond 75 MHz or more above of the bandedge.

EIRP = ((E*d)^2) / 30, where E is the field in V/m, d is the measurement distance (3m), EIRP is the equivalent isotropically radiated power in Watts.

Unless otherwise stated the results shown in this test report refer only to the sample(s) tested and such sample(s) are retained for 90 days only.

Unless otherwise stated the results snown in this test report refer only to the sample(s) desired and such sample(s) are retained for so days only. 除非另有說明,此概告結果僅對測試之樣品負責,同時此樣品僅保留90天。本報告未經本公司書面許可,不可部份複製。
This document is issued by the Company subject to its General Conditions of Service printed overleaf, available on request or accessible at www.sgs.com/terms and conditions.htm and, for electronic format documents, subject to Terms and Conditions for Electronic Documents at www.sgs.com/terms_and_conditions.htm and, for electronic format documents, subject to Terms and Conditions for Electronic Documents at www.sgs.com/terms_and_conditions.htm and jurisdiction issues defined therein. Any holder of this document is advised that information contained hereon reflects the Company's findings at the time of its intervention only and within the limits of Client's instructions, if any. The Company's sole responsibility is to its Client and this document does not exonerate parties to a transaction from exercising all their rights and obligations under the transaction documents. This document cannot be reproduced except in full, without prior written approval of the Company. Any unauthorized alteration, forgery or falsification of the content or appearance of this document is unlawful and offenders may be prosecuted to the fullest extent of the law.

SGS Taiwan Ltd. No.134, WuKung Road, New Taipeilndustrial Park, Wuku District, New TaipeiCity, Taiwan 24803/新北市五股區新北產業園區五工路 134 號

^{*2} below the band edge increasing linearly to 10 dBm/MHz at 25 MHz above.

^{*3} below the band edge increasing linearly to a level of 15.6 dBm/MHz at 5 MHz above.

^{*4} from 5 MHz above or below the band edge increasing linearly to a level of 27 dBm/MHz at the band edge.



Page: 49 of 102

Unwanted spurious emissions which fall in the restricted bands must comply with the radiated emission limits specified as below table:

Frequency (MHz)	Field strength (microvolts/meter)	Distance (meters)
0.009-0.490	2400/F(KHz)	300
0.490-1.705	24000/F(KHz)	30
1.705-30	30	30
30-88	100	3
88-216	150	3
216-960	200	3
Above 960	500	3

Note:

- 1. The lower limit shall apply at the transition frequencies.
- 2. Emission level $(dB\mu V/m) = 20 \log Emission level (dB\mu V/m)$

Unless otherwise stated the results shown in this test report refer only to the sample(s) tested and such sample(s) are retained for 90 days only.

Unless otherwise stated the results snown in this test report refer only to the sample(s) tested and such sample(s) are retained for 90 days only.
Personal Results of the Results snown in this test report refer only to the sample(s) tested and such sample(s) tested and such sample(s) tested and such sample(s) are retained for 90 days only.
Personal Results of the Results of Resul may be prosecuted to the fullest extent of the law.

f (886-2) 2298-0488



Page: 50 of 102

11.2 **Measurement Equipment Used**

SGS SAC-III									
EQUIPMENT TYPE	MFR	MODEL NUMBER	SERIAL NUMBER	LAST CAL.	CAL DUE.				
Broadband Antenna	TESEQ	CBL 6112D	35243	2018/10/30	2019/10/29				
Horn Antenna	Schwarzbeck	BBHA9120D	1187	2019/01/09	2020/1/8				
Horn Antenna	SCHWAZBECK	BBHA9170	185	2018/08/02	2019/8/1				
Loop Antenna	ETS.LINDGREN	6502	148045	2018/04/19	2019/4/18				
EMI Test Receiver	R&S	ESU 40	100363	2018/04/11	2019/4/10				
Pre-Amplifier	EMC Instruments	EMC330	980096	2018/12/25	2019/12/24				
Pre-Amplifier	EMC Instruments	EMC0011830	980199	2018/12/25	2019/12/24				
Pre-Amplifier	EMC Instruments	EMC184045B	980135	2018/12/25	2019/12/24				
Attenuator	Marvelous	WATT-218FS-10	RF246	2018/12/25	2019/12/24				
Band Rejection Filter	Micro-Tronics	G015	RF100	2018/12/25	2019/12/24				
Band Rejection Filter	Micro-Tronics	G016	RF101	2018/12/25	2019/12/24				
Band Rejection Filter	Micro-Tronics	G021	RF102	2018/12/25	2019/12/24				
Coaxial Cable	Huber+Suhner	RG 214/U	W21.01	2018/12/25	2019/12/24				
Coaxial Cable	Huber Suhner	EMC106-SM-SM-7200	150703	2018/12/25	2019/12/24				
Coaxial Cable	Huber Suhner	SUCOFLEX 104	MY17388/4	2018/12/25	2019/12/24				

Unless otherwise stated the results shown in this test report refer only to the sample(s) tested and such sample(s) are retained for 90 days only.

Unless otherwise stated the results snown in this test report refer only to the sample(s) tested and such sample(s) are retained for 90 days only.
Personal Results of the Results snown in this test report refer only to the sample(s) tested and such sample(s) tested and such sample(s) tested and such sample(s) are retained for 90 days only.
Personal Results of the Results of Resul may be prosecuted to the fullest extent of the law.

f (886-2) 2298-0488

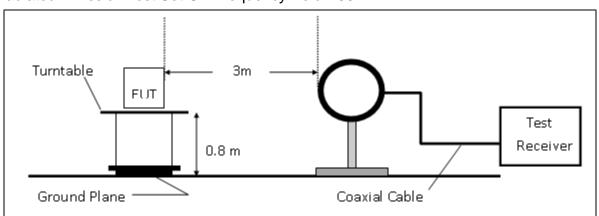
SGS Taiwan Ltd. No.134, WuKung Road, New Taipeilndustrial Park, Wuku District, New TaipeiCity, Taiwan 24803/新北市五股區新北產業園區五工路 134 號



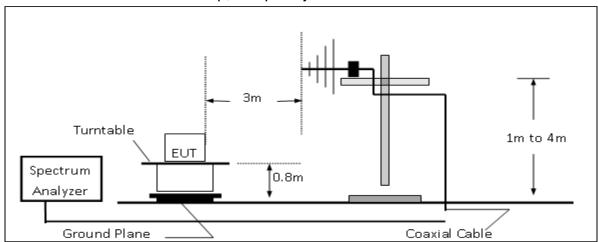
Page: 51 of 102

11.3 **Test SET-UP**

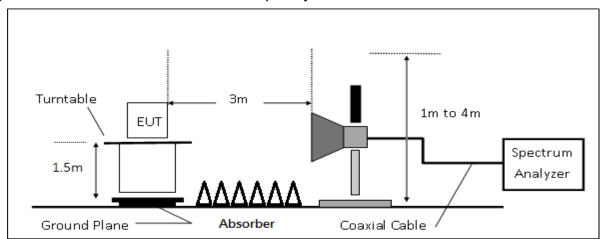
(A) Radiated Emission Test Set-UP Frequency Below 30MHz.



(B) Radiated Emission Test Set-Up, Frequency form 30MHz to 1000MHz



(C) Radiated Emission Test Set-UP Frequency Over 1 GHz



Unless otherwise stated the results shown in this test report refer only to the sample(s) tested and such sample(s) are retained for 90 days only.

Unless otherwise stated the results snown in this test report refer only to the sample(s) tested and such sample(s) are retained for 90 days only.
Personal Results of the Results snown in this test report refer only to the sample(s) tested and such sample(s) tested and such sample(s) tested and such sample(s) are retained for 90 days only.
Personal Results of the Results of Resul may be prosecuted to the fullest extent of the law.



Page: 52 of 102

11.4 **Measurement Procedure**

- The EUT was placed on a turn table which is 0.8m above ground plane. 1.
- 2. The testing follows FCC KDB 789033 D02 General UNII Test Procedures New Rules.
- The EUT was placed on a turn table with 0.8m for frequency< 1GHz and 1.5m for frequency> 3. 1GHz above ground plane.
- The turn table shall rotate 360 degrees to determine the position of maximum emission level. 4.
- 5. EUT is set 3m away from the receiving antenna which varied from 1m to 4m to find out the highest emissions.
- 6. Set the spectrum analyzer as RBW=120 kHz and VBW=300 kHz for Peak Detector (PK) and Quasi-peak (QP) at frequency below 1 GHz.
- Set the spectrum analyzer as RBW=1 MHz, VBW=3 MHz for Peak Detector at frequency above 1 GHz.
- Set the spectrum analyzer as RBW=1 MHz, VBW=10 Hz (Duty cycle > 98%) or VBW ≥ 1/T 8. (Duty cycle < 98%) for Average Detector at frequency above 1 GHz.
- Maximum procedure was performed on the six highest emissions to ensure EUT compliance.
- 10. And also, each emission was to be maximized by changing the polarization of receiving antenna both horizontal and vertical.
- 11. Repeat above procedures until all frequency measured were complete.

11.5 Field Strength Calculation

The field strength is calculated by adding the Antenna Factor and Cable Factor and subtracting the Amplifier Gain and Duty Cycle Correction Factor (if any) from the measured reading. The basic equation with a sample calculation is as follows:

FS = RA + AF + CL - AG

Where FS = Fie	<u> </u>	CL = Cable Attenuation Factor (Cable Loss)
RA = Rea	ading Amplitude	AG = Amplifier Gain
AF = Ant	enna Factor	

Actual FS(dB μ V/m) = SPA. Reading level(dB μ V) + Factor(dB)

Factor(dB) = Antenna Factor(dB μ V/m) + Cable Loss(dB) – Pre_Amplifier Gain(dB)

Unless otherwise stated the results shown in this test report refer only to the sample(s) tested and such sample(s) are retained for 90 days only.

除非另有說明,此報告結果僅對測試之樣品負責,同時此樣品僅保留別天。本報告未經本公司書面許可,不可部份複製。
This document is issued by the Company subject to its General Conditions of Service printed overleaf, available on request or accessible at www.sgs.com/terms and conditions.htm and, for electronic format documents, subject to Terms and Conditions for Electronic Documents at www.sgs.com/terms e-document.htm.

Attention is drawn to the limitation of liability, indemnification and jurisdiction issues defined therein. Any holder of this document is advised that information contained hereon reflects the Company's findings at the time of its intervention only and within the limits of Client's instructions, if any. The Company's sole responsibility is to its Client and this document does not exonerate parties to a transaction from exercising all their rights and obligations under the transaction documents. This document cannot be reproduced except in full, without prior written approval of the Company. Any unauthorized alteration, forgery or falsification of the content or appearance of this document is unlawful and offenders may be prosecuted to the fullest extent of the law.

f (886-2) 2298-0488

SGS Taiwan Ltd. No.134, WuKung Road, New Taipeilndustrial Park, Wuku District, New TaipeiCity, Taiwan 24803/新北市五股區新北產業園區五工路 134 號



Page: 53 of 102

11.6 Test Results of Radiated Spurious Emissions form 9 KHz to 30 MHz

The low frequency, which started from 9 kHz to 30MHz, was pre-scanned and the result which was 20dB lower than the limit per 15.31(o) was not reported.

11.7 **Measurement Result**

Refer to next page for tabular data sheets.

Unless otherwise stated the results shown in this test report refer only to the sample(s) tested and such sample(s) are retained for 90 days only.

Unless otherwise stated the results shown in this test report refer only to the sample(s) tested and such sample(s) are retained for 90 days only. 除非另有說明,此報告结果僅對測試之樣品負責,同時此樣品僅保留90天。本報告未經本公司書面許可,不可部份複製。
This document is issued by the Company subject to its General Conditions of Service printed overleaf, available on request or accessible at www.sgs.com/terms and conditions.htm and, for electronic format documents, subject to Terms and Conditions for Electronic Documents at www.sgs.com/terms e-document.htm. Attention is drawn to the limitation of liability, indemnification and jurisdiction issues defined therein. Any holder of this document is advised that information contained hereon reflects the Company's findings at the time of its intervention only and within the limits of Client's instructions, if any. The Company's sole responsibility is to its Client and this document does not exonerate parties to a transaction from exercising all their rights and obligations under the transaction documents. This document cannot be reproduced except in full, without prior written approval of the Company. Any unauthorized alteration, forgery or falsification of the content or appearance of this document is unlawful and offenders and the fullest extent of the law may be prosecuted to the fullest extent of the law.

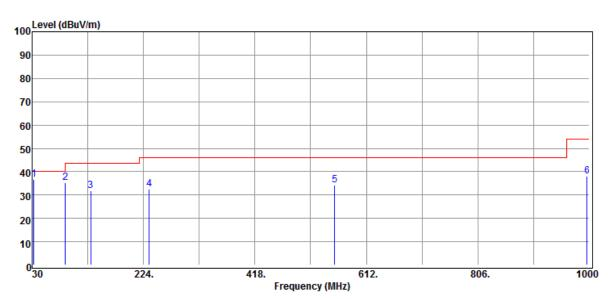
SGS Taiwan Ltd. No.134, WuKung Road, New Taipeilndustrial Park, Wuku District, New Taipei City, Taiwan 24803/新北市五股區新北產業園區五工路 134 號



Page: 54 of 102

Radiated Spurious Emission Measurement Result Below 1GHz Worst-Case Data: 802.11a 5150~5250 MHz

Test Date Operation Mode :802.11a / Band 1 :2019-01-28 Test Mode :TX CH MID Temp./Humi. :25/60 **EUT Pol** :H Plan Antenna Pol. :VERTICAL Test Channel :5220 MHz Engineer :Ashton



Freq.	Detector Mode	Spectrum Reading Level	Factor	Actual FS	Limit @3m	Margin
MHz	PK/QP/AV	dΒμV	dB	dBµV/m	dBµV/m	dB
32.91	Peak	40.62	-3.88	36.74	40.00	-3.26
88.20	Peak	52.20	-16.82	35.38	43.50	-8.12
131.85	Peak	44.24	-12.29	31.95	43.50	-11.55
233.70	Peak	45.07	-12.61	32.46	46.00	-13.54
556.71	Peak	37.47	-3.28	34.19	46.00	-11.81
996.12	Peak	34.38	3.55	37.93	54.00	-16.07

Unless otherwise stated the results shown in this test report refer only to the sample(s) tested and such sample(s) are retained for 90 days only.

Unless otherwise stated the results snown in this test report refer only to the sample(s) tested and such sample(s) are retained for 90 days only.
Personal Results of the Results snown in this test report refer only to the sample(s) tested and such sample(s) tested and such sample(s) tested and such sample(s) are retained for 90 days only.
Personal Results of the Results of Resul may be prosecuted to the fullest extent of the law.



Page: 55 of 102

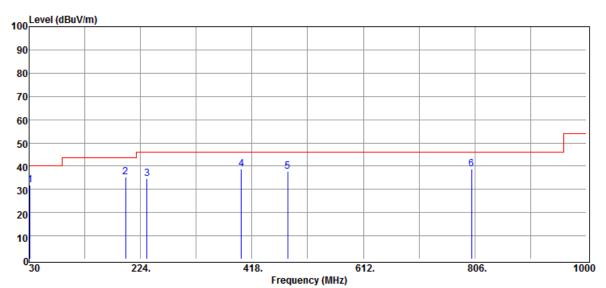
Operation Mode Test Mode

:802.11a / Band 1

:TX CH MID **EUT Pol** :H Plan Test Channel :5220 MHz

Test Date Temp./Humi. Antenna Pol. :2019-01-28 :25/60 :HORIZONTAL

Engineer :Ashton



Freq.	Detector Mode	Spectrum Reading Level	Factor	Actual FS	Limit @3m	Margin
MHz	PK/QP/AV	dΒμV	dB	dBµV/m	dBµV/m	dB
31.94	Peak	34.87	-3.13	31.74	40.00	-8.26
197.81	Peak	49.57	-14.37	35.20	43.50	-8.30
235.64	Peak	47.12	-12.41	34.71	46.00	-11.29
399.57	Peak	44.79	-6.09	38.70	46.00	-7.30
480.08	Peak	42.53	-4.96	37.57	46.00	-8.43
800.18	Peak	38.74	-0.11	38.63	46.00	-7.37

Unless otherwise stated the results shown in this test report refer only to the sample(s) tested and such sample(s) are retained for 90 days only.

Unless otherwise stated the results snown in this test report refer only to the sample(s) tested and such sample(s) are retained for 90 days only.
Personal Results of the Results snown in this test report refer only to the sample(s) tested and such sample(s) tested and such sample(s) tested and such sample(s) are retained for 90 days only.
Personal Results of the Results of Resul may be prosecuted to the fullest extent of the law.



Page: 56 of 102

Operation Mode Test Mode

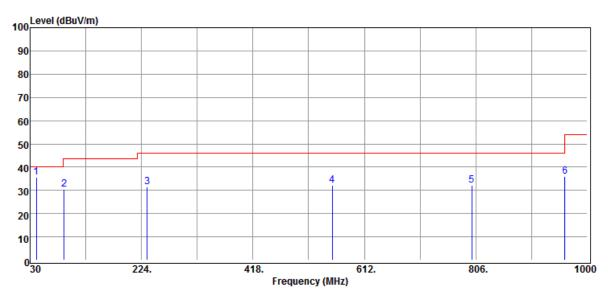
:802.11ac80 / Band 1

:TX CH LOW

EUT Pol :H Plan Test Channel :5210MHz **Test Date** Temp./Humi. Antenna Pol. :2019-01-28

:25/60 :VERTICAL

Engineer :Ashton



Freq.	Detector Mode	Spectrum Reading Level	Factor	Actual FS	Limit @3m	Margin
MHz	PK/QP/AV	dΒμ̈V	dB	dBμV/m	dBµV/m	dB
40.67	Peak	44.38	-8.57	35.81	40.00	-4.19
89.17	Peak	47.32	-16.71	30.61	43.50	-12.89
233.70	Peak	44.02	-12.61	31.41	46.00	-14.59
555.74	Peak	35.48	-3.32	32.16	46.00	-13.84
799.21	Peak	32.23	-0.07	32.16	46.00	-13.84
961.20	Peak	32.55	3.41	35.96	54.00	-18.04

Unless otherwise stated the results shown in this test report refer only to the sample(s) tested and such sample(s) are retained for 90 days only.

Unless otherwise stated the results snown in this test report refer only to the sample(s) tested and such sample(s) are retained for 90 days only.
Personal Results of the Results snown in this test report refer only to the sample(s) tested and such sample(s) tested and such sample(s) tested and such sample(s) are retained for 90 days only.
Personal Results of the Results of Resul may be prosecuted to the fullest extent of the law.



Page: 57 of 102

Operation Mode Test Mode

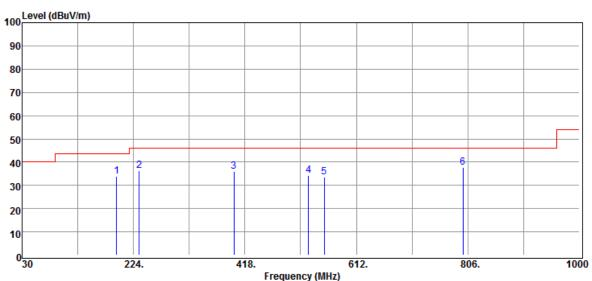
:802.11ac80 / Band 1

:TX CH LOW **EUT Pol** :H Plan

Test Channel :5210MHz **Test Date** :2019-01-28 Temp./Humi. :25/60

Antenna Pol. :HORIZONTAL

Engineer :Ashton



			, (<u>-</u> ,			
Freq.	Detector Mode	Spectrum Reading Level	Factor	Actual FS	Limit @3m	Margin
MHz	PK/QP/AV	dΒμV	dB	dBµV/m	dBµV/m	dB
194.90	Peak	48.66	-14.66	34.00	43.50	-9.50
233.70	Peak	49.09	-12.61	36.48	46.00	-9.52
398.60	Peak	42.11	-6.19	35.92	46.00	-10.08
528.58	Peak	38.39	-4.13	34.26	46.00	-11.74
555.74	Peak	36.88	-3.32	33.56	46.00	-12.44
797.27	Peak	37.65	0.00	37.65	46.00	-8.35

Unless otherwise stated the results shown in this test report refer only to the sample(s) tested and such sample(s) are retained for 90 days only.

Unless otherwise stated the results snown in this test report refer only to the sample(s) tested and such sample(s) are retained for 90 days only.
Personal Results of the Results snown in this test report refer only to the sample(s) tested and such sample(s) tested and such sample(s) tested and such sample(s) are retained for 90 days only.
Personal Results of the Results of Resul may be prosecuted to the fullest extent of the law.



Page: 58 of 102

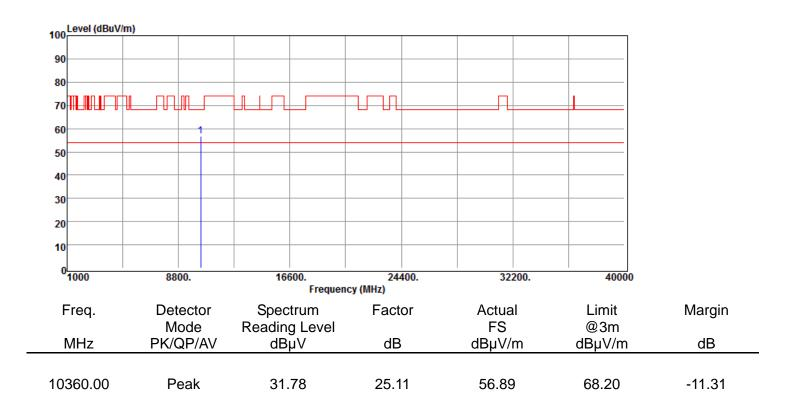
Above 1GHz Worst-Case Data:

Radiated Spurious Emission Measurement Result 802.11a, 5150~5250 MHz

Operation Mode :802.11a / Band 1 Test Date :2019-01-28

Test Mode :TX CH LOW Temp./Humi. :25/60 **EUT Pol** :H Plan

Antenna Pol. :VERTICAL **Test Channel** :5180 MHz Engineer :Ashton



Unless otherwise stated the results shown in this test report refer only to the sample(s) tested and such sample(s) are retained for 90 days only.

Unless otherwise stated the results snown in this test report refer only to the sample(s) tested and such sample(s) are retained for 90 days only.
Personal Results of the Results snown in this test report refer only to the sample(s) tested and such sample(s) tested and such sample(s) tested and such sample(s) are retained for 90 days only.
Personal Results of the Results of Resul may be prosecuted to the fullest extent of the law.

No.134, WuKungRoad, New TaipeiIndustrial Park, WukuDistrict, New TaipeiCity, Taiwan 24803/新北市五股區新北產業園區五工路 134 號

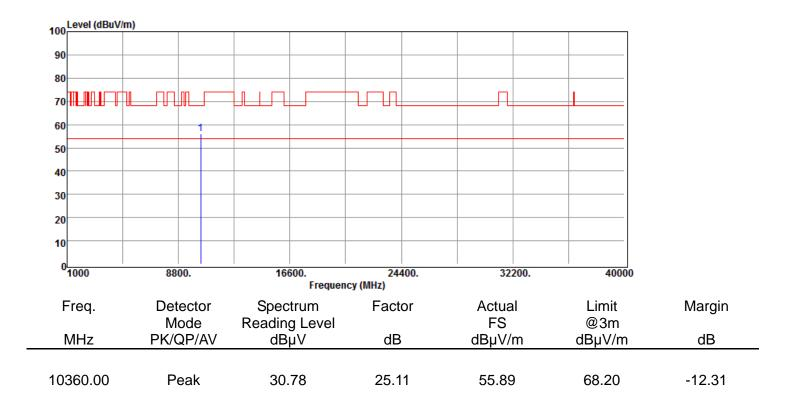
台灣檢驗科技股份有限公司



Page: 59 of 102

Operation Mode :802.11a / Band 1 **Test Date** :2019-01-28 Test Mode :TX CH LOW Temp./Humi. :25/60

EUT Pol Antenna Pol. :H Plan :HORIZONTAL Test Channel :5180 MHz Engineer :Ashton



Unless otherwise stated the results shown in this test report refer only to the sample(s) tested and such sample(s) are retained for 90 days only.

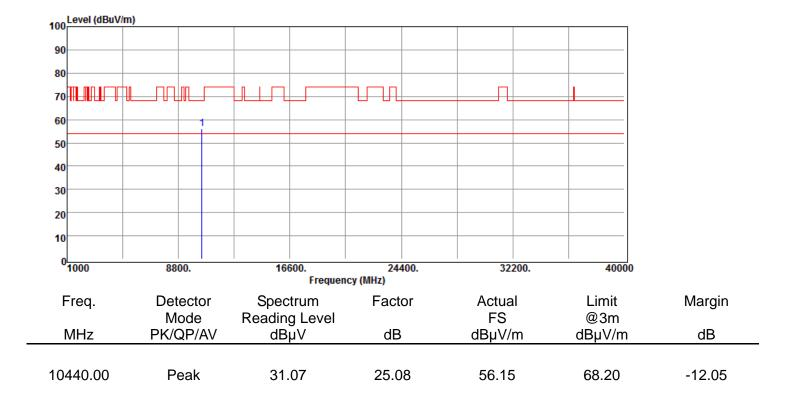
Unless otherwise stated the results snown in this test report refer only to the sample(s) tested and such sample(s) are retained for 90 days only.
Personal Results of the Results snown in this test report refer only to the sample(s) tested and such sample(s) tested and such sample(s) tested and such sample(s) are retained for 90 days only.
Personal Results of the Results of Resul may be prosecuted to the fullest extent of the law.



Page: 60 of 102

Operation Mode :802.11a / Band 1 Test Mode :TX CH MID **EUT Pol** :H Plan Test Channel :5220 MHz

Test Date :2019-01-28 Temp./Humi. :25/60 Antenna Pol. :VERTICAL Engineer :Ashton



Unless otherwise stated the results shown in this test report refer only to the sample(s) tested and such sample(s) are retained for 90 days only.

Unless otherwise stated the results snown in this test report refer only to the sample(s) tested and such sample(s) are retained for 90 days only.
Personal Results of the Results snown in this test report refer only to the sample(s) tested and such sample(s) tested and such sample(s) tested and such sample(s) are retained for 90 days only.
Personal Results of the Results of Resul may be prosecuted to the fullest extent of the law.

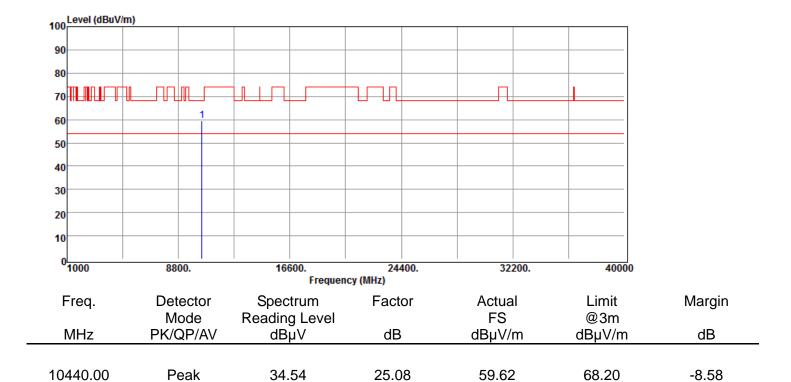


Page: 61 of 102

Operation Mode :802.11a / Band 1 **Test Date** :2019-01-28 Test Mode :TX CH MID Temp./Humi. :25/60

EUT Pol Antenna Pol. :H Plan :HORIZONTAL





Unless otherwise stated the results shown in this test report refer only to the sample(s) tested and such sample(s) are retained for 90 days only.

Unless otherwise stated the results snown in this test report refer only to the sample(s) tested and such sample(s) are retained for 90 days only.
Personal Results of the Results snown in this test report refer only to the sample(s) tested and such sample(s) tested and such sample(s) tested and such sample(s) are retained for 90 days only.
Personal Results of the Results of Resul may be prosecuted to the fullest extent of the law.



10480.00

Report No.: E2/2019/10030

Page: 62 of 102

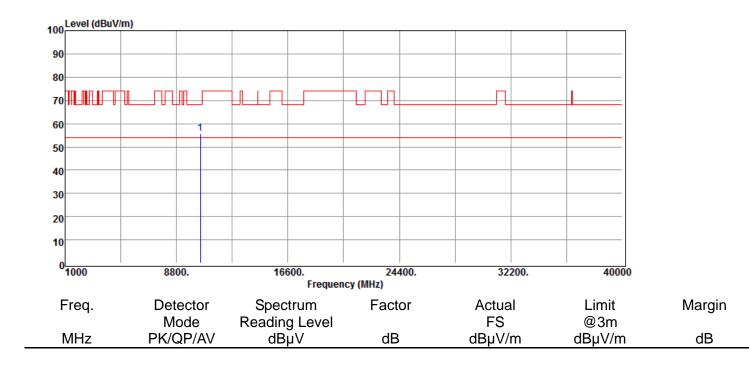
Operation Mode :802.11a / Band 1 Test Mode :TX CH HIGH **EUT Pol** :H Plan Test Channel :5240 MHz

Peak

Test Date :2019-01-28 Temp./Humi. :25/60 Antenna Pol. :VERTICAL Engineer :Ashton

68.20

-12.35



24.96

55.85

Unless otherwise stated the results shown in this test report refer only to the sample(s) tested and such sample(s) are retained for 90 days only.

30.89

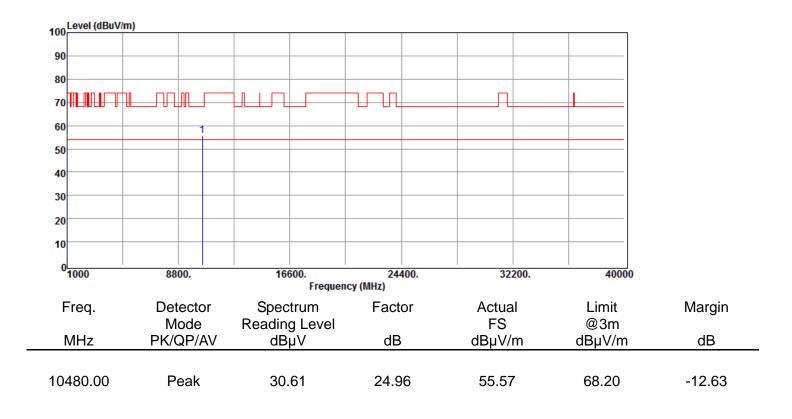
Unless otherwise stated the results snown in this test report refer only to the sample(s) tested and such sample(s) are retained for 90 days only.
Personal Results of the Results snown in this test report refer only to the sample(s) tested and such sample(s) tested and such sample(s) tested and such sample(s) are retained for 90 days only.
Personal Results of the Results of Resul may be prosecuted to the fullest extent of the law.



Page: 63 of 102

Operation Mode :802.11a / Band 1 **Test Date** :2019-01-28 Test Mode :TX CH HIGH Temp./Humi. :25/60

EUT Pol Antenna Pol. :H Plan :HORIZONTAL Test Channel :5240 MHz Engineer :Ashton



Unless otherwise stated the results shown in this test report refer only to the sample(s) tested and such sample(s) are retained for 90 days only.

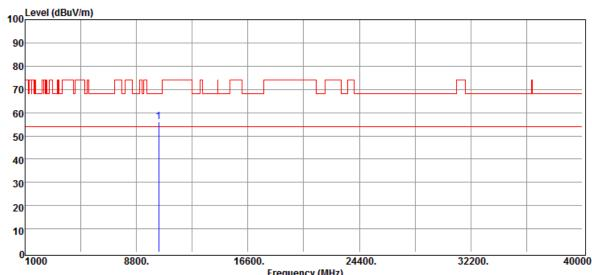
Unless otherwise stated the results snown in this test report refer only to the sample(s) tested and such sample(s) are retained for 90 days only.
Personal Results of the Results snown in this test report refer only to the sample(s) tested and such sample(s) tested and such sample(s) tested and such sample(s) are retained for 90 days only.
Personal Results of the Results of Resul may be prosecuted to the fullest extent of the law.



Page: 64 of 102

Radiated Spurious Emission Measurement Result 802.11n HT20, 5150~5250 MHz

Operation Mode :802.11n20 / Band 1 **Test Date** :2019-01-28 Test Mode :TX CH LOW Temp./Humi. :25/60 **EUT Pol** :H Plan Antenna Pol. :VERTICAL Test Channel :5180 MHz Engineer :Ashton



			rrequenc	y (WII12)			
	Freq.	Detector Mode	Spectrum Reading Level	Factor	Actual FS	Limit @3m	Margin
_	MHz	PK/QP/AV	dΒμV	dB	dBμV/m	dBμV/m	dB
	10360.00	Peak	30.90	25.11	56.01	68.20	-12.19

Unless otherwise stated the results shown in this test report refer only to the sample(s) tested and such sample(s) are retained for 90 days only.

Unless otherwise stated the results snown in this test report refer only to the sample(s) tested and such sample(s) are retained for 90 days only.
Personal Results of the Results snown in this test report refer only to the sample(s) tested and such sample(s) tested and such sample(s) tested and such sample(s) are retained for 90 days only.
Personal Results of the Results of Resul may be prosecuted to the fullest extent of the law.

| No.134, WuKungRoad, NewTaipeiIndustrialPark, WukuDistrict, NewTaipeiCity, Taiwan 24803/新北市五股區新北產業園區五工路 134 號 SGS Taiwan Ltd.

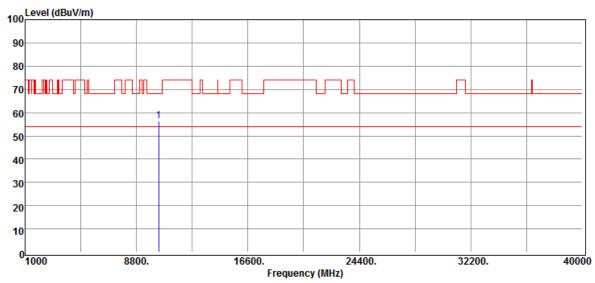


Page: 65 of 102

Operation Mode :802.11n20 / Band 1 **Test Date** :2019-01-28

Test Mode :TX CH LOW Temp./Humi. :25/60 **EUT Pol** Antenna Pol. :H Plan :HORIZONTAL

Test Channel :5180 MHz Engineer :Ashton



Freq. MHz	Detector Mode PK/QP/AV	Spectrum Reading Level dBµV	Factor dB	Actual FS dBµV/m	Limit @3m dBµV/m	Margin dB
10360.00	Peak	31.28	25.11	56.39	68.20	-11.81

Unless otherwise stated the results shown in this test report refer only to the sample(s) tested and such sample(s) are retained for 90 days only.

Unless otherwise stated the results snown in this test report refer only to the sample(s) tested and such sample(s) are retained for 90 days only.
Personal Results of the Results snown in this test report refer only to the sample(s) tested and such sample(s) tested and such sample(s) tested and such sample(s) are retained for 90 days only.
Personal Results of the Results of Resul may be prosecuted to the fullest extent of the law.



Page: 66 of 102

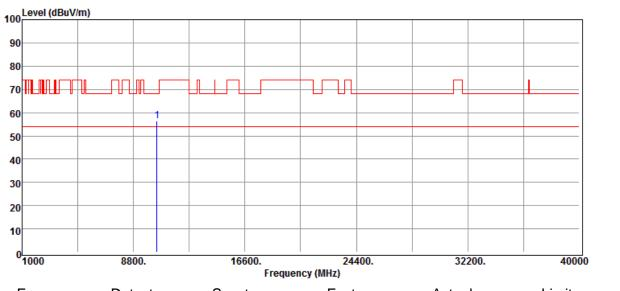
Operation Mode Test Mode **EUT Pol**

:802.11n20 / Band 1

:TX CH MID :H Plan

Test Channel :5220 MHz **Test Date** :2019-01-28 Temp./Humi. :25/60 Antenna Pol. :VERTICAL

Engineer :Ashton



Freq.	Detector Mode	Spectrum Reading Level	Factor	Actual FS	Limit @3m	Margin
MHz	PK/QP/AV	dBµV	dB	dBμV/m	dBµV/m	dB
10440.00	Peak	31.35	25.08	56.43	68.20	-11.77

Unless otherwise stated the results shown in this test report refer only to the sample(s) tested and such sample(s) are retained for 90 days only.

Unless otherwise stated the results snown in this test report refer only to the sample(s) tested and such sample(s) are retained for 90 days only.
Personal Results of the Results snown in this test report refer only to the sample(s) tested and such sample(s) tested and such sample(s) tested and such sample(s) are retained for 90 days only.
Personal Results of the Results of Resul may be prosecuted to the fullest extent of the law.

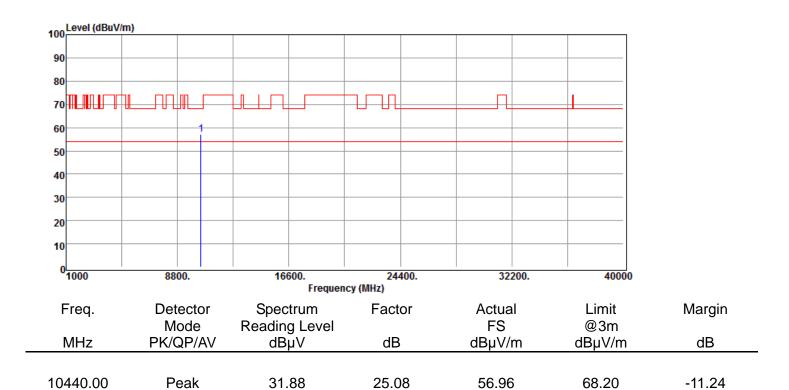


Page: 67 of 102

Operation Mode :802.11n20 / Band 1 **Test Date** :2019-01-28

Test Mode :TX CH MID Temp./Humi. :25/60 **EUT Pol** Antenna Pol. :H Plan :HORIZONTAL

Test Channel :5220 MHz Engineer :Ashton



Unless otherwise stated the results shown in this test report refer only to the sample(s) tested and such sample(s) are retained for 90 days only.

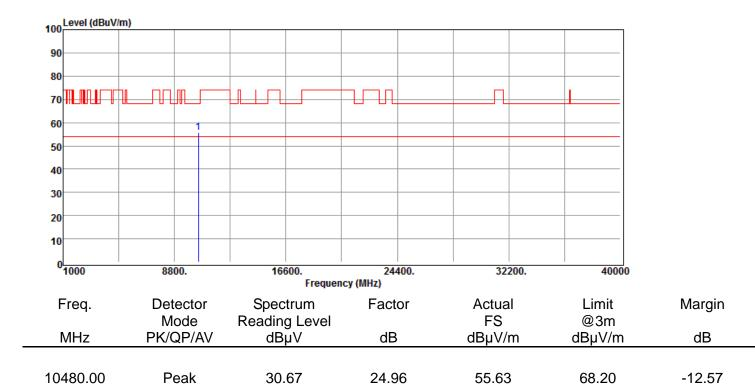
Unless otherwise stated the results snown in this test report refer only to the sample(s) tested and such sample(s) are retained for 90 days only.
Personal Results of the Results snown in this test report refer only to the sample(s) tested and such sample(s) tested and such sample(s) tested and such sample(s) are retained for 90 days only.
Personal Results of the Results of Resul may be prosecuted to the fullest extent of the law.



Page: 68 of 102

Operation Mode :802.11n20 / Band 1 Test Mode :TX CH HIGH **EUT Pol** :H Plan Test Channel :5240 MHz

Test Date :2019-01-28 Temp./Humi. :25/60 Antenna Pol. :VERTICAL Engineer :Ashton



Unless otherwise stated the results shown in this test report refer only to the sample(s) tested and such sample(s) are retained for 90 days only.

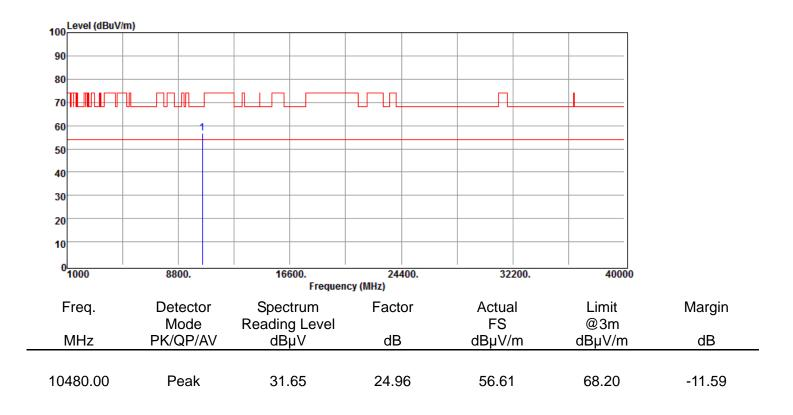
Unless otherwise stated the results snown in this test report refer only to the sample(s) tested and such sample(s) are retained for 90 days only.
Personal Results of the Results snown in this test report refer only to the sample(s) tested and such sample(s) tested and such sample(s) tested and such sample(s) are retained for 90 days only.
Personal Results of the Results of Resul may be prosecuted to the fullest extent of the law.



Page: 69 of 102

Operation Mode :802.11n20 / Band 1 **Test Date** :2019-01-28 Test Mode :TX CH HIGH Temp./Humi. :25/60

EUT Pol Antenna Pol. :H Plan :HORIZONTAL Test Channel :5240 MHz Engineer :Ashton



Unless otherwise stated the results shown in this test report refer only to the sample(s) tested and such sample(s) are retained for 90 days only.

Unless otherwise stated the results snown in this test report refer only to the sample(s) tested and such sample(s) are retained for 90 days only.
Personal Results of the Results snown in this test report refer only to the sample(s) tested and such sample(s) tested and such sample(s) tested and such sample(s) are retained for 90 days only.
Personal Results of the Results of Resul may be prosecuted to the fullest extent of the law.

No.134,WuKungRoad,NewTaipeiIndustrialPark,WukuDistrict,NewTaipeiCity,Taiwan24803/新北市五股區新北產業園區五工路 134 號

台灣檢驗科技股份有限公司

t (886-2) 2299-3279

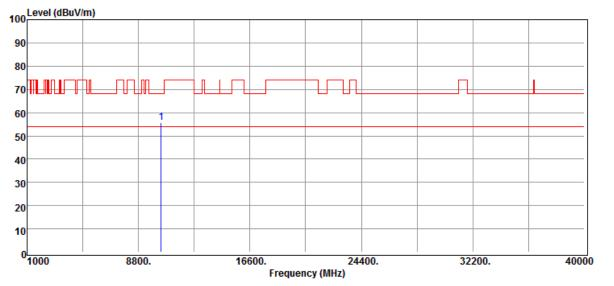
f (886-2) 2298-0488 www.tw.sgs.com



Page: 70 of 102

Radiated Spurious Emission Measurement Result 802.11n HT40, 5150~5250 MHz

Operation Mode :802.11n40 / Band 1 **Test Date** :2019-01-28 Test Mode :TX CH LOW Temp./Humi. :25/60 **EUT Pol** :H Plan Antenna Pol. :VERTICAL Test Channel :5190 MHz Engineer :Ashton



riequency (winz)									
	Freq.	Detector Mode	Spectrum Reading Level	Factor	Actual FS	Limit @3m	Margin		
_	MHz	PK/QP/AV	dΒμV	dB	dBµV/m	dBµV/m	dB		
_	10380.00	Peak	30.67	25.16	55.83	68.20	-12.37		

Unless otherwise stated the results shown in this test report refer only to the sample(s) tested and such sample(s) are retained for 90 days only.

Unless otherwise stated the results snown in this test report refer only to the sample(s) tested and such sample(s) are retained for 90 days only.
Personal Results of the Results snown in this test report refer only to the sample(s) tested and such sample(s) tested and such sample(s) tested and such sample(s) are retained for 90 days only.
Personal Results of the Results of Resul may be prosecuted to the fullest extent of the law.

| No.134, WuKungRoad, NewTaipeiIndustrialPark, WukuDistrict, NewTaipeiCity, Taiwan 24803/新北市五股區新北產業園區五工路 134 號 SGS Taiwan Ltd.

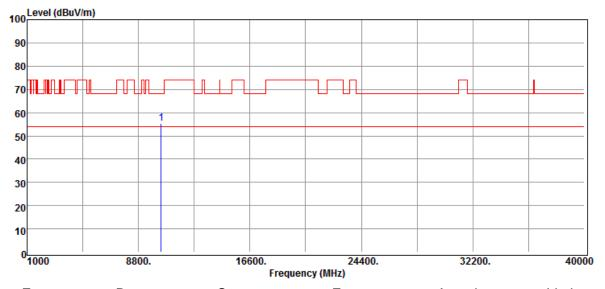


Page: 71 of 102

Operation Mode :802.11n40 / Band 1 **Test Date** :2019-01-28

Test Mode :TX CH LOW Temp./Humi. :25/60 **EUT Pol** Antenna Pol. :H Plan :HORIZONTAL

Test Channel :5190 MHz Engineer :Ashton



Frequency (wn2)							
Freq.	Detector Mode	Spectrum Reading Level	Factor	Actual FS	Limit @3m	Margin	
MHz	PK/QP/AV	dΒμ̈V	dB	dBμV/m	dBµV/m	dB	
10380.00	Peak	30.29	25.16	55.45	68.20	-12.75	

Unless otherwise stated the results shown in this test report refer only to the sample(s) tested and such sample(s) are retained for 90 days only.

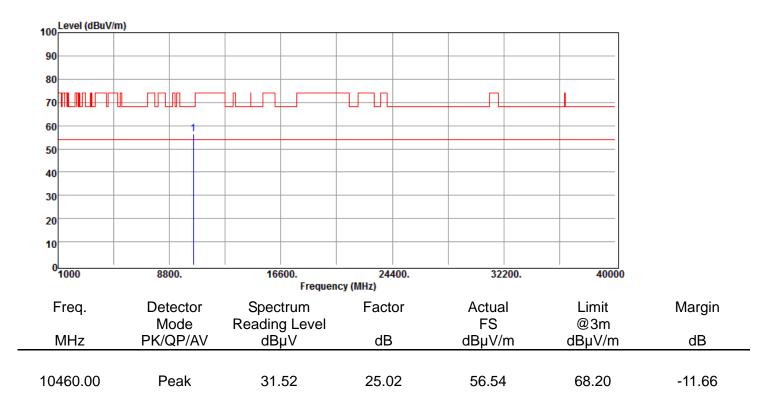
Unless otherwise stated the results snown in this test report refer only to the sample(s) tested and such sample(s) are retained for 90 days only.
Personal Results of the Results snown in this test report refer only to the sample(s) tested and such sample(s) tested and such sample(s) tested and such sample(s) are retained for 90 days only.
Personal Results of the Results of Resul may be prosecuted to the fullest extent of the law.



Page: 72 of 102

Operation Mode :802.11n40 / Band 1 Test Mode :TX CH HIGH **EUT Pol** :H Plan Test Channel :5230 MHz

Test Date :2019-01-28 Temp./Humi. :25/60 Antenna Pol. :VERTICAL Engineer :Ashton



Unless otherwise stated the results shown in this test report refer only to the sample(s) tested and such sample(s) are retained for 90 days only.

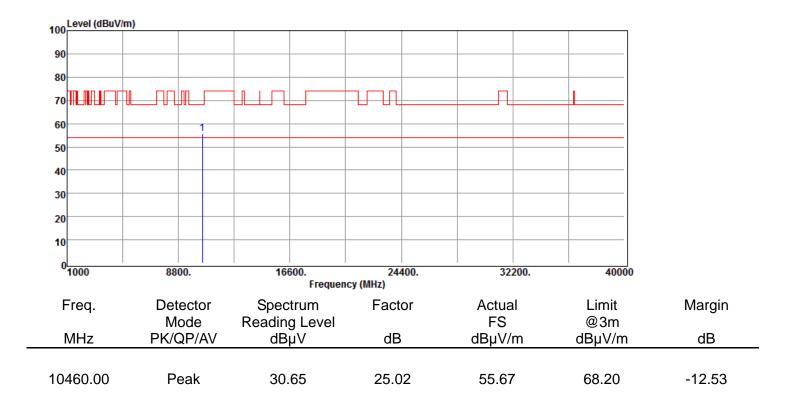
Unless otherwise stated the results snown in this test report refer only to the sample(s) tested and such sample(s) are retained for 90 days only.
Personal Results of the Results snown in this test report refer only to the sample(s) tested and such sample(s) tested and such sample(s) tested and such sample(s) are retained for 90 days only.
Personal Results of the Results of Resul may be prosecuted to the fullest extent of the law.



Page: 73 of 102

Operation Mode :802.11n40 / Band 1 **Test Date** :2019-01-28 Test Mode

:TX CH HIGH Temp./Humi. :25/60 **EUT Pol** Antenna Pol. :H Plan :HORIZONTAL Test Channel :5230 MHz Engineer :Ashton



Unless otherwise stated the results shown in this test report refer only to the sample(s) tested and such sample(s) are retained for 90 days only.

Unless otherwise stated the results snown in this test report refer only to the sample(s) tested and such sample(s) are retained for 90 days only.
Personal Results of the Results snown in this test report refer only to the sample(s) tested and such sample(s) tested and such sample(s) tested and such sample(s) are retained for 90 days only.
Personal Results of the Results of t may be prosecuted to the fullest extent of the law.

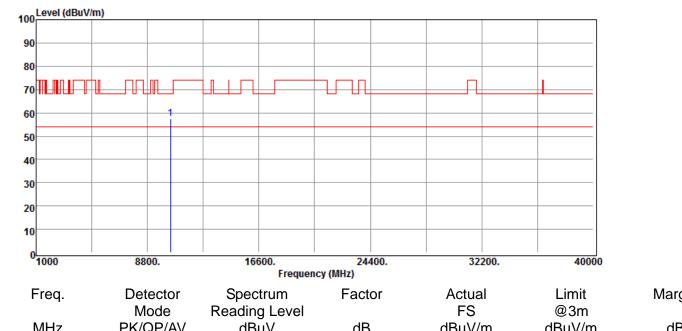
No.134,WuKungRoad,NewTaipeiIndustrialPark,WukuDistrict,NewTaipeiCity,Taiwan24803/新北市五股區新北產業園區五工路 134 號



Page: 74 of 102

Radiated Spurious Emission Measurement Result 802.11ac VHT80, 5150~5250 MHz

Operation Mode :802.11ac80 / Band 1 **Test Date** :2019-01-28 Test Mode :TX CH LOW Temp./Humi. :25/60 **EUT Pol** :H Plan Antenna Pol. :VERTICAL Test Channel :5210 MHz Engineer :Ashton



Freq.	Detector Mode	Spectrum Reading Level	Factor	Actual FS	Limit @3m	Margin	
MHz	PK/QP/AV	dBµV	dB	dBµV/m	dBµV/m	dB	
10420.00	Peak	32.26	25.14	57.40	68.20	-10.80	

Unless otherwise stated the results shown in this test report refer only to the sample(s) tested and such sample(s) are retained for 90 days only.

Unless otherwise stated the results snown in this test report refer only to the sample(s) tested and such sample(s) are retained for 90 days only.
Personal Results of the Results snown in this test report refer only to the sample(s) tested and such sample(s) tested and such sample(s) tested and such sample(s) are retained for 90 days only.
Personal Results of the Results of t may be prosecuted to the fullest extent of the law.

SGS Taiwan Ltd. | No.134,WuKungRoad,NewTaipeiIndustrialPark,WukuDistrict,NewTaipeiCity,Taiwan24803/新北市五股區新北產業園區五工路 134 號

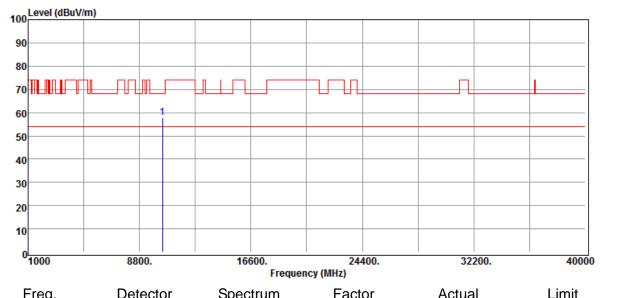


Page: 75 of 102

Operation Mode :802.11ac80 / Band 1 **Test Date** :2019-01-28

Test Mode :TX CH LOW Temp./Humi. :25/60 **EUT Pol** Antenna Pol. :H Plan :HORIZONTAL

Test Channel :5210 MHz Engineer :Ashton



		riequenc	y (MHZ)				
Freq.	Detector Mode	Spectrum Reading Level	Factor	Actual FS	Limit @3m	Margin	
MHz	PK/QP/AV	dΒμV	dB	dBµV/m	dBμV/m	dB	
10420.00	Peak	32.59	25.14	57.73	68.20	-10.47	•

Unless otherwise stated the results shown in this test report refer only to the sample(s) tested and such sample(s) are retained for 90 days only.

Unless otherwise stated the results snown in this test report refer only to the sample(s) tested and such sample(s) are retained for 90 days only.
Personal Results of the Results snown in this test report refer only to the sample(s) tested and such sample(s) tested and such sample(s) tested and such sample(s) are retained for 90 days only.
Personal Results of the Results of t may be prosecuted to the fullest extent of the law.

| No.134,WuKungRoad,NewTaipeiIndustrialPark,WukuDistrict,NewTaipeiCity,Taiwan24803/新北市五股區新北產業園區五工路 134 號 SGS Taiwan Ltd.



:2019-01-28

Page: 76 of 102

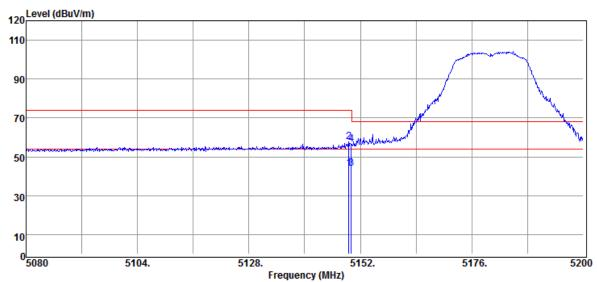
Band edge falling to restricted band

802.11a mode

Operation Mode :802.11a / Band 1

Test Mode :BE CH LOW Temp./Humi. :25/60 **EUT Pol** :H Plan Antenna Pol. :VERTICAL **Test Channel** :5180 MHz Engineer :Ashton

Test Date



		•				
Freq.	Detector Mode	Spectrum Reading Level	Factor	Actual FS	Limit @3m	Margin
MHz	PK/QP/AV	dΒμV	dB	dBμV/m	dBµV/m	dB
5149.48	Average	32.20	11.83	44.03	54.00	-9.97
5149.48	Peak	46.09	11.83	57.92	74.00	-16.08
5150.00	Average	32.28	11.84	44.12	54.00	-9.88
5150.00	Peak	44.77	11.84	56.61	74.00	-17.39

Unless otherwise stated the results shown in this test report refer only to the sample(s) tested and such sample(s) are retained for 90 days only.

Unless otherwise stated the results snown in this test report refer only to the sample(s) tested and such sample(s) are retained for 90 days only.
Personal Results of the Results snown in this test report refer only to the sample(s) tested and such sample(s) tested and such sample(s) tested and such sample(s) are retained for 90 days only.
Personal Results of the Results of t may be prosecuted to the fullest extent of the law.

| No.134, WuKungRoad, NewTaipeiIndustrialPark, WukuDistrict, NewTaipeiCity, Taiwan 24803/新北市五股區新北產業園區五工路 134 號 SGS Taiwan Ltd.



Page: 77 of 102

Operation Mode Test Mode

:802.11a / Band 1

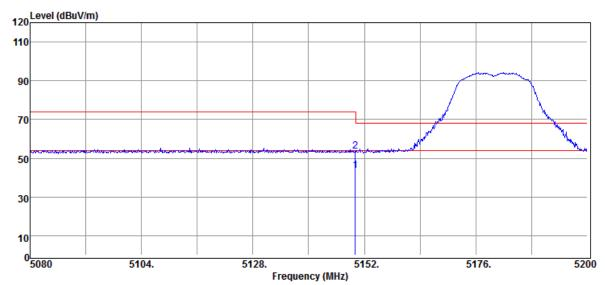
EUT Pol Test Channel

:BE CH LOW :H Plan :5180 MHz

Test Date Temp./Humi. Antenna Pol. :2019-01-28 :25/60

:HORIZONTAL

Engineer :Ashton



Freq.	Detector Mode	Spectrum Reading Level	Factor	Actual FS	Limit @3m	Margin
MHz	PK/QP/AV	dΒμV	dB	dBμV/m	dBμV/m	dB
						_
5150.00	Average	31.66	11.84	43.50	54.00	-10.50
5150.00	Peak	41.52	11.84	53.36	74.00	-20.64

Unless otherwise stated the results shown in this test report refer only to the sample(s) tested and such sample(s) are retained for 90 days only.

Unless otherwise stated the results snown in this test report refer only to the sample(s) tested and such sample(s) are retained for 90 days only.
Personal Results of the Results snown in this test report refer only to the sample(s) tested and such sample(s) tested and such sample(s) tested and such sample(s) are retained for 90 days only.
Personal Results of the Results of t may be prosecuted to the fullest extent of the law.

No.134,WuKungRoad,NewTaipeiIndustrialPark,WukuDistrict,NewTaipeiCity,Taiwan24803/新北市五股區新北產業園區五工路 134 號

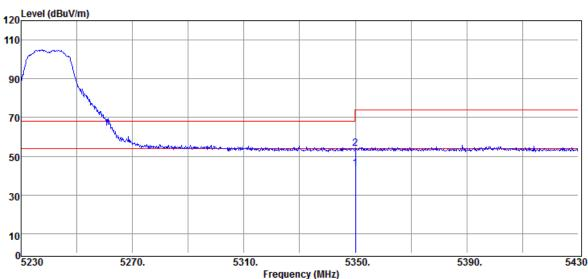


Page: 78 of 102

Operation Mode Test Mode **EUT Pol** Test Channel

:802.11a / Band 1 :BE CH HIGH

:H Plan :5240 MHz **Test Date** :2019-01-28 Temp./Humi. :25/60 Antenna Pol. :VERTICAL Engineer :Ashton



			, ,,				
Freq.	Detector Mode	Spectrum Reading Level	Factor	Actual FS	Limit @3m	Margin	
MHz	PK/QP/AV	dΒμV	dB	dBµV/m	dBµV/m	dB	
5350.00	Average	31.88	11.81	43.69	54.00	-10.31	
5350.00	Peak	42 15	11 81	53.96	74 00	-20 04	

Unless otherwise stated the results shown in this test report refer only to the sample(s) tested and such sample(s) are retained for 90 days only.

Unless otherwise stated the results snown in this test report refer only to the sample(s) tested and such sample(s) are retained for 90 days only.
Personal Results of the Results snown in this test report refer only to the sample(s) tested and such sample(s) tested and such sample(s) tested and such sample(s) are retained for 90 days only.
Personal Results of the Results of t may be prosecuted to the fullest extent of the law.

SGS Taiwan Ltd.

| No.134,WuKungRoad,NewTaipeiIndustrialPark,WukuDistrict,NewTaipeiCity,Taiwan24803/新北市五股區新北產業園區五工路 134 號



Page: 79 of 102

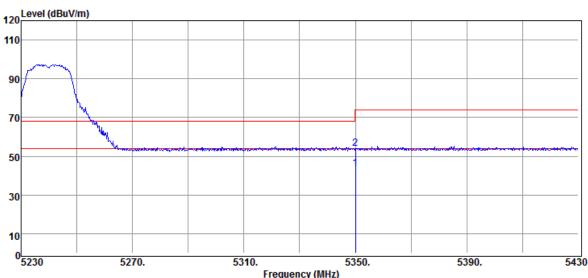
Operation Mode Test Mode

:802.11a / Band 1 :BE CH HIGH

EUT Pol :H Plan Test Channel :5240 MHz **Test Date** :2019-01-28 Temp./Humi. :25/60

Antenna Pol. :HORIZONTAL

Engineer :Ashton



Freq.	Detector Mode	Spectrum Reading Level	Factor	Actual FS	Limit @3m	Margin
MHz	PK/QP/AV	dΒμV	dB	dBμV/m	dBµV/m	dB
5350.00	Average	31.79	11.81	43.60	54.00	-10.40
5350.00	Peak	42.32	11.81	54.13	74.00	-19.87

Unless otherwise stated the results shown in this test report refer only to the sample(s) tested and such sample(s) are retained for 90 days only.

Unless otherwise stated the results snown in this test report refer only to the sample(s) tested and such sample(s) are retained for 90 days only.
Personal Results of the Results snown in this test report refer only to the sample(s) tested and such sample(s) tested and such sample(s) tested and such sample(s) are retained for 90 days only.
Personal Results of the Results of t may be prosecuted to the fullest extent of the law.

No.134,WuKungRoad,NewTaipeiIndustrialPark,WukuDistrict,NewTaipeiCity,Taiwan24803/新北市五股區新北產業園區五工路 134 號

t (886-2) 2299-3279

www.tw.sgs.com



Page: 80 of 102

Operation Mode Test Mode **EUT Pol** Test Channel

:802.11n20 / Band 1

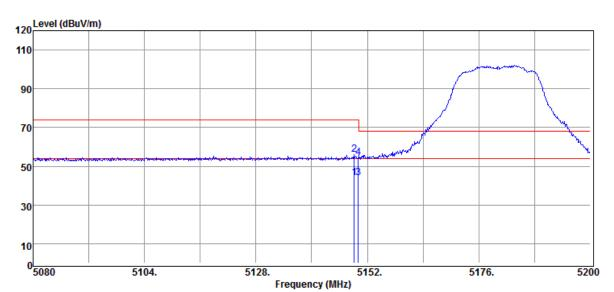
:BE CH LOW

:H Plan :5180 MHz **Test Date** Temp./Humi. Antenna Pol. Engineer

:2019-01-28

:25/60 :VERTICAL

:Ashton



Freq.	Detector Mode	Spectrum Reading Level	Factor	Actual FS	Limit @3m	Margin
MHz	PK/QP/AV	dΒμV	dB	dBµV/m	dBµV/m	dB
5149.12	Average	32.06	11.83	43.89	54.00	-10.11
5149.12	Peak	44.24	11.83	56.07	74.00	-17.93
5150.00	Average	32.07	11.84	43.91	54.00	-10.09
5150.00	Peak	42.59	11.84	54.43	74.00	-19.57

Unless otherwise stated the results shown in this test report refer only to the sample(s) tested and such sample(s) are retained for 90 days only.



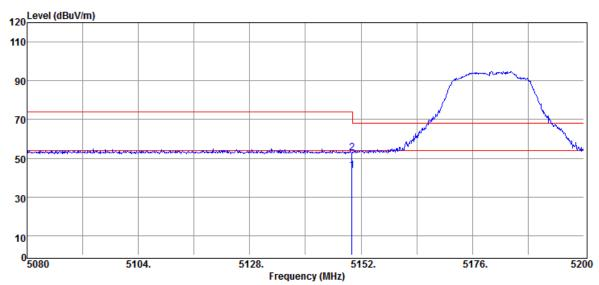
Page: 81 of 102

802.11n20 HT mode

:802.11n20 / Band 1 **Operation Mode Test Date** :2019-01-28 Test Mode :BE CH LOW Temp./Humi. :25/60

EUT Pol Antenna Pol. :H Plan :HORIZONTAL

Test Channel :5180 MHz Engineer :Ashton



Freq.	Detector Mode	Spectrum Reading Level	Factor	Actual FS	Limit @3m	Margin
MHz	PK/QP/AV	dΒμV	dB	dBµV/m	dBμV/m	dB
5150.00	Average	31.61	11.84	43.45	54.00	-10.55
5150.00	Peak	40.99	11.84	52.83	74.00	-21.17

Unless otherwise stated the results shown in this test report refer only to the sample(s) tested and such sample(s) are retained for 90 days only.

t (886-2) 2299-3279

Unless otherwise stated the results snown in this test report refer only to the sample(s) tested and such sample(s) are retained for 90 days only.
Personal Results of the Results snown in this test report refer only to the sample(s) tested and such sample(s) tested and such sample(s) tested and such sample(s) are retained for 90 days only.
Personal Results of the Results of t may be prosecuted to the fullest extent of the law.

No.134, WuKungRoad, New Taipei Industrial Park, Wuku District, New Taipei City, Taiwan 24803/新北市五股區新北產業園區五工路 134 號



Page: 82 of 102

Operation Mode Test Mode **EUT Pol**

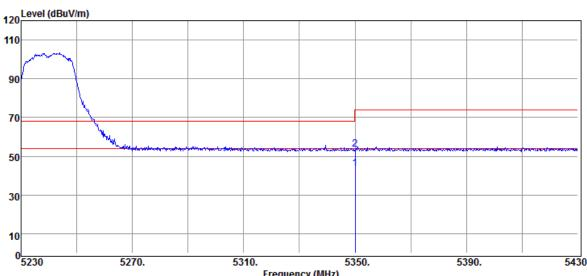
Test Channel

:802.11n20 / Band 1

:BE CH HIGH

:H Plan :5240 MHz **Test Date** :2019-01-28 Temp./Humi. :25/60 Antenna Pol. :VERTICAL

Engineer :Ashton



riequency (minz)									
	Freq.	Detector Mode	Spectrum Reading Level	Factor	Actual FS	Limit @3m	Margin		
	MHz	PK/QP/AV	dΒμV	dB	dBµV/m	dBµV/m	dB		
_									
	5350.00	Average	31.97	11.81	43.78	54.00	-10.22		
	5350.00	Peak	41.80	11.81	53.61	74.00	-20.39		

Unless otherwise stated the results shown in this test report refer only to the sample(s) tested and such sample(s) are retained for 90 days only.

Unless otherwise stated the results snown in this test report refer only to the sample(s) tested and such sample(s) are retained for 90 days only.
Personal Results of the Results snown in this test report refer only to the sample(s) tested and such sample(s) tested and such sample(s) tested and such sample(s) are retained for 90 days only.
Personal Results of the Results of t may be prosecuted to the fullest extent of the law.

SGS Taiwan Ltd.

No.134,WuKungRoad,NewTaipeiIndustrialPark,WukuDistrict,NewTaipeiCity,Taiwan24803/新北市五股區新北產業園區五工路 134 號



Page: 83 of 102

Operation Mode Test Mode

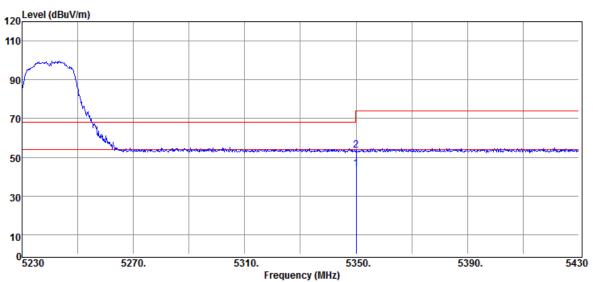
:802.11n20 / Band 1

:BE CH HIGH

EUT Pol :H Plan Test Channel :5240 MHz **Test Date** :2019-01-28 Temp./Humi. :25/60

Antenna Pol. :HORIZONTAL

Engineer :Ashton



Freq.	Detector Mode	Spectrum Reading Level	Factor	Actual FS	Limit @3m	Margin
MHz	PK/QP/AV	dΒμV	dB	dBμV/m	dBμV/m	dB
						_
5350.00	Average	32.04	11.81	43.85	54.00	-10.15
5350.00	Peak	41.78	11.81	53.59	74.00	-20.41

Unless otherwise stated the results shown in this test report refer only to the sample(s) tested and such sample(s) are retained for 90 days only.

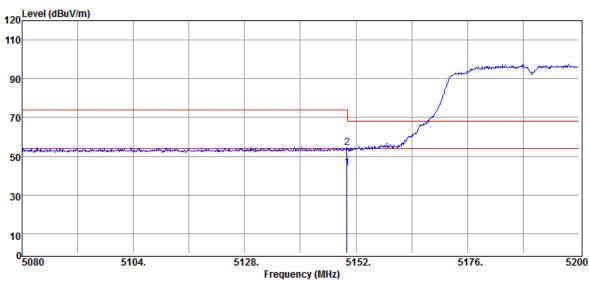


Page: 84 of 102

802.11n40 HT mode

:802.11n40 / Band 1 **Operation Mode** Test Mode :BE CH LOW **EUT Pol** :H Plan Test Channel :5190 MHz

Test Date :2019-01-28 Temp./Humi. :25/60 Antenna Pol. :VERTICAL Engineer :Ashton



Freq.	Detector Mode	Spectrum Reading Level	Factor	Actual FS	Limit @3m	Margin
MHz	PK/QP/AV	dΒμV	dB	dBμV/m	dBµV/m	dB
5150.00	Average	32.23	11.84	44.07	54.00	-9.93
5150.00	Peak	42.50	11.84	54.34	74.00	-19.66

Unless otherwise stated the results shown in this test report refer only to the sample(s) tested and such sample(s) are retained for 90 days only.

Unless otherwise stated the results snown in this test report refer only to the sample(s) tested and such sample(s) are retained for 90 days only.
Personal Results of the Results snown in this test report refer only to the sample(s) tested and such sample(s) tested and such sample(s) tested and such sample(s) are retained for 90 days only.
Personal Results of the Results of t may be prosecuted to the fullest extent of the law.

No.134,WuKungRoad,NewTaipeiIndustrialPark,WukuDistrict,NewTaipeiCity,Taiwan24803/新北市五股區新北產業園區五工路 134 號



Page: 85 of 102

Operation Mode Test Mode

:802.11n40 / Band 1

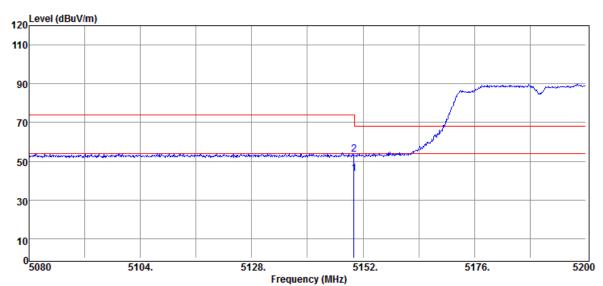
:BE CH LOW

EUT Pol Test Channel :H Plan :5190 MHz **Test Date** Temp./Humi. Antenna Pol. :2019-01-28

:25/60

:HORIZONTAL

Engineer :Ashton



Freq.	Detector Mode	Spectrum Reading Level	Factor	Actual FS	Limit @3m	Margin
MHz	PK/QP/AV	dΒμV	dB	dBµV/m	dBμV/m	dB
						_
5150.00	Average	31.86	11.84	43.70	54.00	-10.30
5150.00	Peak	41.82	11.84	53.66	74.00	-20.34

Unless otherwise stated the results shown in this test report refer only to the sample(s) tested and such sample(s) are retained for 90 days only.



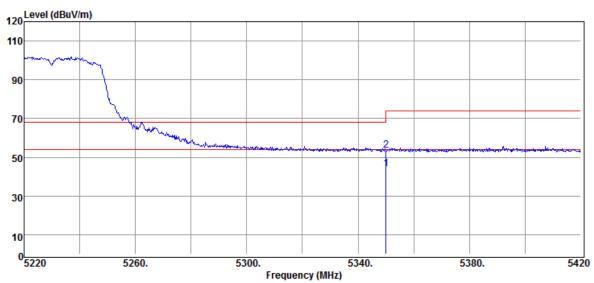
Page: 86 of 102

Operation Mode Test Mode **EUT Pol** Test Channel

:802.11n40 / Band 1

:BE CH HIGH

:H Plan :5230 MHz **Test Date** :2019-01-28 Temp./Humi. :25/60 Antenna Pol. :VERTICAL Engineer :Ashton



Freq.	Detector Mode	Spectrum Reading Level	Factor	Actual FS	Limit @3m	Margin
MHz	PK/QP/AV	dΒμV	dB	dBμV/m	dBµV/m	dB
						_
5350.00	Average	32.24	11.81	44.05	54.00	-9.95
5350.00	Peak	41.93	11.81	53.74	74.00	-20.26

Unless otherwise stated the results shown in this test report refer only to the sample(s) tested and such sample(s) are retained for 90 days only.

Unless otherwise stated the results snown in this test report refer only to the sample(s) tested and such sample(s) are retained for 90 days only.
Personal Results of the Results snown in this test report refer only to the sample(s) tested and such sample(s) tested and such sample(s) tested and such sample(s) are retained for 90 days only.
Personal Results of the Results of t may be prosecuted to the fullest extent of the law.

No.134,WuKungRoad,NewTaipeiIndustrialPark,WukuDistrict,NewTaipeiCity,Taiwan24803/新北市五股區新北產業園區五工路 134 號

www.tw.sgs.com



Page: 87 of 102

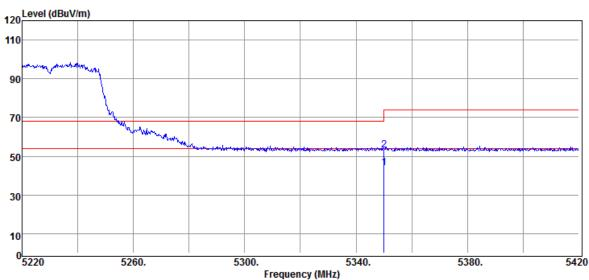
Operation Mode Test Mode

:802.11n40 / Band 1 :BE CH HIGH

EUT Pol :H Plan Test Channel :5230 MHz **Test Date** :2019-01-28 Temp./Humi. :25/60

Antenna Pol. :HORIZONTAL

Engineer :Ashton



		riequenc	y (MI12)				
Freq.	Detector Mode	Spectrum Reading Level	Factor	Actual FS	Limit @3m	Margin	
MHz	PK/QP/AV	dΒμV	dB	dBµV/m	dBµV/m	dB	
5350.00	Average	32.12	11.81	43.93	54.00	-10.07	
5350.00	Peak	41.35	11.81	53.16	74.00	-20.84	

Unless otherwise stated the results shown in this test report refer only to the sample(s) tested and such sample(s) are retained for 90 days only.

Unless otherwise stated the results snown in this test report refer only to the sample(s) tested and such sample(s) are retained for 90 days only.
Personal Results of the Results snown in this test report refer only to the sample(s) tested and such sample(s) tested and such sample(s) tested and such sample(s) are retained for 90 days only.
Personal Results of the Results of t may be prosecuted to the fullest extent of the law.

t (886-2) 2299-3279

No.134,WuKungRoad,NewTaipeiIndustrialPark,WukuDistrict,NewTaipeiCity,Taiwan24803/新北市五股區新北產業園區五工路 134 號



:2019-01-28

:VERTICAL

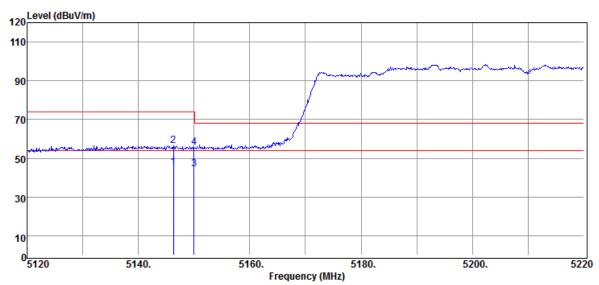
:25/60

Page: 88 of 102

802.11ac80 VHT mode

Operation Mode :802.11ac80 / Band 1 **Test Date** Test Mode :BE CH LOW Temp./Humi. **EUT Pol** Antenna Pol. :H Plan

Test Channel :5210 MHz Engineer :Ashton



Freq.	Detector Mode	Spectrum Reading Level	Factor	Actual FS	Limit @3m	Margin
MHz	PK/QP/AV	dΒμV	dB	dBµV/m	dBµV/m	dB
5146.30	Average	33.42	11.84	45.26	54.00	-8.74
5146.30	Peak	44.69	11.84	56.53	74.00	-17.47
5150.00	Average	32.39	11.84	44.23	54.00	-9.77
5150.00	Peak	43.88	11.84	55.72	74.00	-18.28

Unless otherwise stated the results shown in this test report refer only to the sample(s) tested and such sample(s) are retained for 90 days only.

Unless otherwise stated the results snown in this test report refer only to the sample(s) tested and such sample(s) are retained for 90 days only.
Personal Results of the Results snown in this test report refer only to the sample(s) tested and such sample(s) tested and such sample(s) tested and such sample(s) are retained for 90 days only.
Personal Results of the Results of t may be prosecuted to the fullest extent of the law.

No.134,WuKungRoad,NewTaipeiIndustrialPark,WukuDistrict,NewTaipeiCity,Taiwan24803/新北市五股區新北產業園區五工路 134 號 SGS Taiwan Ltd.



Page: 89 of 102

Operation Mode Test Mode

:802.11ac80 / Band 1

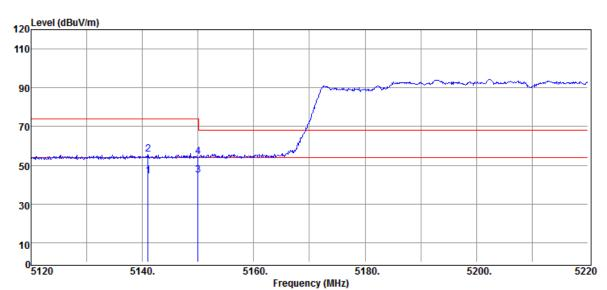
:BE CH LOW

EUT Pol :H Plan Test Channel :5210 MHz **Test Date** Temp./Humi. Antenna Pol. :2019-01-28

:25/60

:HORIZONTAL

Engineer :Ashton



Freq.	Detector Mode	Spectrum Reading Level	Factor	Actual FS	Limit @3m	Margin
MHz	PK/QP/AV	dΒμV	dB	dBμV/m	dBµV/m	dB
5141.00	Average	32.60	11.83	44.43	54.00	-9.57
5141.00	Peak	43.91	11.83	55.74	74.00	-18.26
5150.00	Average	32.85	11.84	44.69	54.00	-9.31
5150.00	Peak	42.47	11.84	54.31	74.00	-19.69

Unless otherwise stated the results shown in this test report refer only to the sample(s) tested and such sample(s) are retained for 90 days only.



Page: 90 of 102

Operation Mode Test Mode **EUT Pol**

Test Channel

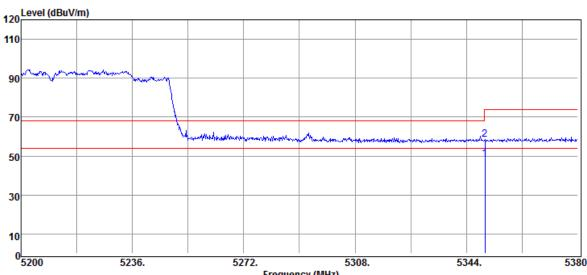
:802.11ac80 / Band 1

:BE CH HIGH

:H Plan :5210 MHz **Test Date** Temp./Humi. Antenna Pol. :2019-02-20

:21/57 :VERTICAL

Engineer :Ashton



		Frequenc	y (WHZ)			
Freq.	Detector Mode	Spectrum Reading Level	Factor	Actual FS	Limit @3m	Margin
MHz	PK/QP/AV	dΒμV	dB	dBµV/m	dBµV/m	dB
5350.00	Average	36.76	11.81	48.57	54.00	-5.43
5350.00	Peak	46.55	11.81	58.36	74.00	-15.64

Unless otherwise stated the results shown in this test report refer only to the sample(s) tested and such sample(s) are retained for 90 days only.



Page: 91 of 102

Operation Mode Test Mode

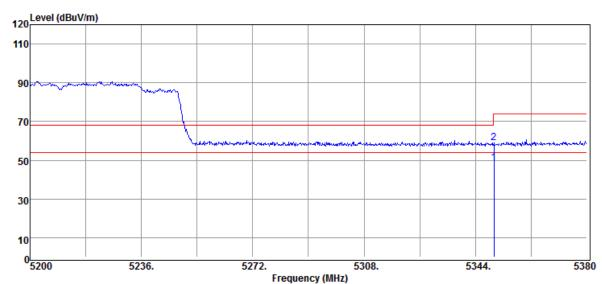
:802.11ac80 / Band 1

:BE CH HIGH

EUT Pol Test Channel :H Plan :5210 MHz **Test Date** Temp./Humi. Antenna Pol. :2019-02-20 :21/57

:HORIZONTAL

Engineer :Ashton



Freq.	Detector Mode	Spectrum Reading Level	Factor	Actual FS	Limit @3m	Margin
MHz	PK/QP/AV	dΒμV	dB	dBµV/m	dBµV/m	dB
						_
5350.00	Average	36.95	11.81	48.76	54.00	-5.24
5350.00	Peak	46.99	11.81	58.80	74.00	-15.20

Unless otherwise stated the results shown in this test report refer only to the sample(s) tested and such sample(s) are retained for 90 days only.



Page: 92 of 102

12 TRANSMISSION IN THE ABSENCE OF DATA

Standard Applicable 12.1

According to §15.407(c)

The device shall automatically discontinue transmission in case of either absence of information to transmit or operational failure. These provisions are not intended to preclude the transmission of control or signaling information or the use of repetitive codes used by certain digital technologies to complete frame or burst intervals. Applicants shall include in their application for equipment authorization a description of how this requirement is met.

12.2 Result

While the EUT is not transmitting any information, the EUT can automatically discontinue transmission and become standby mode for power saving. The EUT can detect the controlling signal of ASK message transmitting from remote device and verify whether it shall resend or discontinue transmission.

Unless otherwise stated the results shown in this test report refer only to the sample(s) tested and such sample(s) are retained for 90 days only.

除非另有說明,此報告結果僅對測試之樣品負責,同時此樣品僅保留別天。本報告未經本公司書面許可,不可部份複製。
This document is issued by the Company subject to its General Conditions of Service printed overleaf, available on request or accessible at www.sgs.com/terms and conditions.htm and, for electronic format documents, subject to Terms and Conditions for Electronic Documents at www.sgs.com/terms e-document.htm.

Attention is drawn to the limitation of liability, indemnification and jurisdiction issues defined therein. Any holder of this document is advised that information contained hereon reflects the Company's findings at the time of its intervention only and within the limits of Client's instructions, if any. The Company's sole responsibility is to its Client and this document does not exonerate parties to a transaction from exercising all their rights and obligations under the transaction documents. This document cannot be reproduced except in full, without prior written approval of the Company. Any unauthorized alteration, forgery or falsification of the content or appearance of this document is unlawful and offenders may be prosecuted to the fullest extent of the law.

SGS Taiwan Ltd. No.134, WuKung Road, New Taipeilndustrial Park, Wuku District, New Taipei City, Taiwan 24803/新北市五股區新北產業園區五工路 134 號



Page: 93 of 102

13 FREQUENCY STABILITY

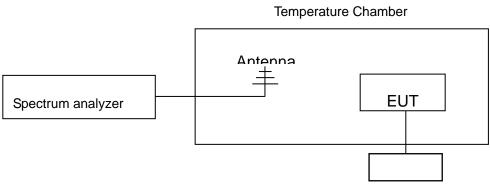
Standard Applicable 13.1

Manufacturers of U-NII devices are responsible for ensuring frequency stability such that an emission is maintained within the band of operation under all conditions of normal operation as specified in the user's manual.

13.2 Measurement Procedure

- 1. The EUT was placed inside temperature chamber and powered and powered by nominal DC voltage.
- 2. Set EUT as normal operation.
- 3. Turn the EUT on and couple its output to spectrum.
- 4. Turn the EUT off and set the chamber to the highest temperature specified.
- 5. Allow sufficient time (approximately 30 min) for the temperature of the chamber to stabilize, turn the EUT and measure the operating frequency.
- 6. Repeat step with the temperature chamber set to the lowest temperature.

Test SET-UP 13.3



Variable AC Power Supply

Measurement Equipment Used: 13.4

SGS Conducted Room										
EQUIPMENT TYPE MFR MODEL NUMBER SERIAL NUMBER LAST CAL. CAL DE										
Spectrum Analyzer Agilent		N9010A	MY51440113	06/20/2018	06/19/2019					
Attenuator	Marvelous	MVE2213-10	RF30	12/25/2018	12/24/2019					
DC Block	PASTERNACK	RF29	12/25/2018	12/24/2019						

Unless otherwise stated the results shown in this test report refer only to the sample(s) tested and such sample(s) are retained for 90 days only

除非另有說明,此報告結果僅對測試之樣品負責,同時此樣品僅保留別天。本報告未經本公司書面許可,不可部份複製。
This document is issued by the Company subject to its General Conditions of Service printed overleaf, available on request or accessible at www.sgs.com/terms and conditions.htm and, for electronic format documents, subject to Terms and Conditions for Electronic Documents at www.sgs.com/terms e-document.htm.

Attention is drawn to the limitation of liability, indemnification and jurisdiction issues defined therein. Any holder of this document is advised that information contained hereon reflects the Company's findings at the time of its intervention only and within the limits of Client's instructions, if any. The Company's sole responsibility is to its Client and this document does not exonerate parties to a transaction from exercising all their rights and obligations under the transaction documents. This document cannot be reproduced except in full, without prior written approval of the Company. Any unauthorized alteration, forgery or falsification of the content or appearance of this document is unlawful and offenders may be prosecuted to the fullest extent of the law.

SGS Taiwan Ltd.

| No.134,WuKungRoad,NewTaipeiIndustrialPark,WukuDistrict,NewTaipeiCity,Taiwan24803/新北市五股區新北產業園區五工路 134 號



Page: 94 of 102

13.5 **Measurement Result**

Startup:

Operation Mode	802.11 a	Test Date	2019.01.28
Temperature	:23 ℃	Test By	Scott
Humidity	:68 %		

Test Temp.(℃)	Test Voltage(V)	Channel	Measured Frequency (MHz)	Spectrum Frequency (MHz)	Δ Frequency (MHz)
		36	5180	5,179.95491	0.00000870
	20.9	44	5220	5,219.90970	0.00001730
		48	5240	5,239.93293	0.00001280
0		36	5180	5,179.95516	0.00000866
	17.1	44	5220	5,219.98659	0.00000257
		48	5240	5,239.99578	0.00000081
		36	5180	5,179.95516	0.00000866
25	19	44	5220	5,219.98659	0.00000257
		48	5240	5,239.99578	0.00000081
		36	5180	5,179.95516	0.00000866
	20.9	44	5220	5,219.98659	0.00000257
40		48	5240	5,239.99578	0.00000081
		36	5180	5,179.95516	0.00000866
	17.1	44	5220	5,219.98659	0.00000257
		48	5240	5,239.99578	0.00000081

Unless otherwise stated the results shown in this test report refer only to the sample(s) tested and such sample(s) are retained for 90 days only.

Unless otherwise stated the results snown in this test report refer only to the sample(s) tested and such sample(s) are retained for 90 days only.
Personal Results of the Results snown in this test report refer only to the sample(s) tested and such sample(s) tested and such sample(s) tested and such sample(s) are retained for 90 days only.
Personal Results of the Results of t may be prosecuted to the fullest extent of the law.

SGS Taiwan Ltd. No.134, WuKung Road, New Taipeilndustrial Park, Wuku District, New TaipeiCity, Taiwan 24803/新北市五股區新北產業園區五工路 134 號



Page: 95 of 102

Operation Mode	802.11 n_HT40	Test Date	2019.01.28
Temperature	:23 ℃	Test By	Scott
Humidity	:68 %		

Test Temp.(℃)	Test Voltage(V)	Channel	Measured Frequency (MHz)	Spectrum Frequency (MHz)	Δ Frequency (MHz)
	20.9	38	5190	5,189.98612	0.00000267
0		46	5230	5,229.94138	0.00001121
	17.1	38	5190	5,189.98228	0.00000341
		46	5230	5,229.99509	0.0000094
25	19	38	5190	5,189.91342	0.00001668
		46	5230	5,229.97996	0.00000383
	20.9	38	5190	5,189.94805	0.00001001
40		46	5230	5,229.91974	0.00001535
40	17.1	38	5190	5,189.92819	0.00001384
		46	5230	5,229.95118	0.00000933

Operation Mode	802.11 ac_VHT80	Test Date	2019.01.28
Temperature	:23 ℃	Test By	Scott
Humidity	:68 %		

Test Temp.(℃)	Test Voltage(V)	Channel	Measured Frequency (MHz)	Spectrum Frequency (MHz)	Δ Frequency (MHz)
0	20.9	42	5210	5,209.93120	0.00001321
	17.1	42	5210	5,209.92709	0.00001399
25	19	42	5210	5,209.93831	0.00001184
40	20.9	42	5210	5,209.96005	0.00000767
	17.1	42	5210	5,209.95822	0.00000802

Unless otherwise stated the results shown in this test report refer only to the sample(s) tested and such sample(s) are retained for 90 days only.

Unless otherwise stated the results snown in this test report refer only to the sample(s) tested and such sample(s) are retained for 90 days only.
Personal Results of the Results snown in this test report refer only to the sample(s) tested and such sample(s) tested and such sample(s) tested and such sample(s) are retained for 90 days only.
Personal Results of the Results of t may be prosecuted to the fullest extent of the law.

SGS Taiwan Ltd. No.134, WuKung Road, New Taipeilndustrial Park, Wuku District, New TaipeiCity, Taiwan 24803/新北市五股區新北產業園區五工路 134 號 f (886-2) 2298-0488



Page: 96 of 102

2 Minutes:

Operation Mode	802.11 a	Test Date	2019.01.28
Temperature	:23 ℃	Test By	Scott
Humidity	:68 %		

Test Temp.(℃)	Test Voltage(V)	Channel	Measured Frequency (MHz)	Spectrum Frequency (MHz)	Δ Frequency (MHz)
		36	5180	5,179.95516	0.00000866
	20.9	44	5220	5,219.98659	0.00000257
		48	5240	5,239.99578	0.00000081
0		36	5180	5,179.95516	0.00000866
	17.1	44	5220	5,219.98659	0.00000257
		48	5240	5,239.99578	0.00000081
		36	5180	5,179.95516	0.00000866
25	19	44	5220	5,219.98659	0.00000257
		48	5240	5,239.99578	0.00000081
		36	5180	5,179.95516	0.00000866
	20.9	44	5220	5,219.98659	0.00000257
40		48	5240	5,239.99578	0.00000081
		36	5180	5,179.95516	0.00000866
	17.1	44	5220	5,219.98659	0.00000257
		48	5240	5,239.99578	0.00000081

Unless otherwise stated the results shown in this test report refer only to the sample(s) tested and such sample(s) are retained for 90 days only.

Unless otherwise stated the results snown in this test report refer only to the sample(s) tested and such sample(s) are retained for 90 days only.
Personal Results of the Results snown in this test report refer only to the sample(s) tested and such sample(s) tested and such sample(s) tested and such sample(s) are retained for 90 days only.
Personal Results of the Results of t may be prosecuted to the fullest extent of the law.

SGS Taiwan Ltd. No.134, WuKung Road, New Taipeilndustrial Park, Wuku District, New TaipeiCity, Taiwan 24803/新北市五股區新北產業園區五工路 134 號

www.tw.sgs.com



Page: 97 of 102

Operation Mode	802.11 n_HT40	Test Date	2019.01.28
Temperature	:23 ℃	Test By	Scott
Humidity	:68 %		

Test Temp.(°C)	Test Voltage(V)	Channel	Measured Frequency (MHz)	Spectrum Frequency (MHz)	Δ Frequency (MHz)
	20.9	38	5190	5,189.92326	0.00001479
0		46	5230	5,229.90132	0.00001887
	17.1	38	5190	5,189.93175	0.00001315
		46	5230	5,229.93670	0.00001210
25	19	38	5190	5,189.94693	0.00001023
		46	5230	5,229.96436	0.00000681
	20.9	38	5190	5,189.90265	0.00001876
40		46	5230	5,229.93980	0.00001151
40	17.1	38	5190	5,189.96976	0.00000583
		46	5230	5,229.91420	0.00001641

Operation Mode	802.11 ac_VHT80	Test Date	2019.01.28
Temperature	:23 ℃	Test By	Scott
Humidity	:68 %		

Test Temp.(°C)	Test Voltage(V)	Channel	Measured Frequency (MHz)	Spectrum Frequency (MHz)	Δ Frequency (MHz)
0	20.9	42	5210	5,209.99800	0.00000038
	17.1	42	5210	5,209.93934	0.00001164
25	19	42	5210	5,209.95220	0.00000917
40	20.9	42	5210	5,209.92469	0.00001445
	17.1	42	5210	5,209.98991	0.00000194

Unless otherwise stated the results shown in this test report refer only to the sample(s) tested and such sample(s) are retained for 90 days only.

Unless otherwise stated the results snown in this test report refer only to the sample(s) tested and such sample(s) are retained for 90 days only.
Personal Results of the Results snown in this test report refer only to the sample(s) tested and such sample(s) tested and such sample(s) tested and such sample(s) are retained for 90 days only.
Personal Results of the Results of t may be prosecuted to the fullest extent of the law.

SGS Taiwan Ltd. No.134, WuKung Road, New Taipeilndustrial Park, Wuku District, New TaipeiCity, Taiwan 24803/新北市五股區新北產業園區五工路 134 號



Page: 98 of 102

5 Minutes:

Operation Mode	802.11 a	Test Date	2019.01.28
Temperature	:23 ℃	Test By	Scott
Humidity	:68 %		

Test Temp.(°C)	Test Voltage(V)	Channel	Measured Frequency (MHz)	Spectrum Frequency (MHz)	Δ Frequency (MHz)
		36	5180	5,179.95516	0.00000866
	20.9	44	5220	5,219.98659	0.00000257
		48	5240	5,239.99578	0.00000081
0		36	5180	5,179.95516	0.00000866
	17.1	44	5220	5,219.98659	0.00000257
		48	5240	5,239.99578	0.00000081
		36	5180	5,179.95516	0.00000866
25	19	44	5220	5,219.98659	0.00000257
		48	5240	5,239.99578	0.00000081
		36	5180	5,179.95516	0.00000866
40	20.9	44	5220	5,219.98659	0.00000257
40		48	5240	5,239.99578	0.00000081
		36	5180	5,179.95516	0.00000866
	17.1	44	5220	5,219.98659	0.00000257
		48	5240	5,239.99578	0.00000081

Unless otherwise stated the results shown in this test report refer only to the sample(s) tested and such sample(s) are retained for 90 days only.

Unless otherwise stated the results snown in this test report refer only to the sample(s) tested and such sample(s) are retained for 90 days only.
Personal Results of the Results snown in this test report refer only to the sample(s) tested and such sample(s) tested and such sample(s) tested and such sample(s) are retained for 90 days only.
Personal Results of the Results of t may be prosecuted to the fullest extent of the law.

SGS Taiwan Ltd. No.134, WuKung Road, New Taipeilndustrial Park, Wuku District, New TaipeiCity, Taiwan 24803/新北市五股區新北產業園區五工路 134 號



Page: 99 of 102

Operation Mode	802.11 n_HT40	Test Date	2019.01.28
Temperature	:23 ℃	Test By	Scott
Humidity	:68 %		

Test Temp.(°C)	Test Voltage(V)	Channel	Measured Frequency (MHz)	Spectrum Frequency (MHz)	Δ Frequency (MHz)
	20.9	38	5190	5,189.99407	0.00000114
0		46	5230	5,229.91056	0.00001710
	17.1	38	5190	5,189.92433	0.00001458
		46	5230	5,229.98523	0.00000282
25	19	38	5190	5,189.94876	0.00000987
		46	5230	5,229.99727	0.00000052
	20.9	38	5190	5,189.95471	0.00000873
40		46	5230	5,229.96509	0.00000667
40	17.1	38	5190	5,189.98928	0.00000207
		46	5230	5,229.95479	0.00000864

Operation Mode	802.11 ac_VHT80	Test Date	2019.01.28
Temperature	:23 ℃	Test By	Scott
Humidity	:68 %		

Test Temp.(℃)	Test Voltage(V)	Channel	Measured Frequency (MHz)	Spectrum Frequency (MHz)	Δ Frequency (MHz)
0	20.9	42	5210	5,209.97111	0.00000555
	17.1	42	5210	5,209.97355	0.00000508
25	19	42	5210	5,209.90021	0.00001915
40	20.9	42	5210	5,209.92919	0.00001359
	17.1	42	5210	5,209.97740	0.00000434

Unless otherwise stated the results shown in this test report refer only to the sample(s) tested and such sample(s) are retained for 90 days only.

Unless otherwise stated the results snown in this test report refer only to the sample(s) tested and such sample(s) are retained for 90 days only.
Personal Results of the Results snown in this test report refer only to the sample(s) tested and such sample(s) tested and such sample(s) tested and such sample(s) are retained for 90 days only.
Personal Results of the Results of t may be prosecuted to the fullest extent of the law.

SGS Taiwan Ltd. No.134,WuKungRoad,NewTaipeilndustrialPark,WukuDistrict,NewTaipeiCity,Taiwan24803/新北市五股區新北產業園區五工路 134 號



Page: 100 of 102

10 Minutes:

Operation Mode	802.11 a	Test Date	2019.01.28
Temperature	:23 ℃	Test By	Scott
Humidity	:68 %		

Test Temp.(°C)	Test Voltage(V)	Channel	Measured Frequency (MHz)	Spectrum Frequency (MHz)	Δ Frequency (MHz)
		36	5180	5,179.95516	0.00000866
	20.9	44	5220	5,219.98659	0.00000257
		48	5240	5,239.99578	0.00000081
0		36	5180	5,179.95516	0.00000866
	17.1	44	5220	5,219.98659	0.00000257
		48	5240	5,239.99578	0.00000081
		36	5180	5,179.95516	0.00000866
25	19	44	5220	5,219.98659	0.00000257
		48	5240	5,239.99578	0.00000081
		36	5180	5,179.95516	0.00000866
40	20.9	44	5220	5,219.98659	0.00000257
		48	5240	5,239.99578	0.00000081
		36	5180	5,179.95516	0.00000866
	17.1	44	5220	5,219.98659	0.00000257
		48	5240	5,239.99578	0.00000081

Unless otherwise stated the results shown in this test report refer only to the sample(s) tested and such sample(s) are retained for 90 days only.

Unless otherwise stated the results snown in this test report refer only to the sample(s) tested and such sample(s) are retained for 90 days only.
Personal Results of the Results snown in this test report refer only to the sample(s) tested and such sample(s) tested and such sample(s) tested and such sample(s) are retained for 90 days only.
Personal Results of the Results of t may be prosecuted to the fullest extent of the law.

f (886-2) 2298-0488

SGS Taiwan Ltd. No.134, WuKung Road, New Taipeilndustrial Park, Wuku District, New TaipeiCity, Taiwan 24803/新北市五股區新北產業園區五工路 134 號



Page: 101 of 102

Operation Mode	802.11 n_HT40	Test Date	2019.01.28
Temperature	:23 ℃	Test By	Scott
Humidity	:68 %		

Test Temp.(°C)	Test Voltage(V)	Channel	Measured Frequency (MHz)	Spectrum Frequency (MHz)	Δ Frequency (MHz)
	20.9	38	5190	5,189.96797	0.00000617
0		46	5230	5,229.99313	0.00000131
	17.1	38	5190	5,189.98502	0.00000289
		46	5230	5,229.99293	0.00000135
25	19	38	5190	5,189.97194	0.00000541
		46	5230	5,229.98170	0.00000350
40	20.9	38	5190	5,189.91052	0.00001724
		46	5230	5,229.97355	0.00000506
	17.1	38	5190	5,189.92502	0.00001445
		46	5230	5,229.98658	0.00000257

Operation Mode	802.11 ac_VHT80	Test Date	2019.01.28
Temperature	:23 ℃	Test By	Scott
Humidity	:68 %		

Test Temp.(℃)	Test Voltage(V)	Channel	Measured Frequency (MHz)	Spectrum Frequency (MHz)	Δ Frequency (MHz)
0	20.9	42	5210	5,209.95367	0.00000889
	17.1	42	5210	5,209.98943	0.00000203
25	19	42	5210	5,209.90615	0.00001801
40	20.9	42	5210	5,209.98709	0.00000248
	17.1	42	5210	5,209.97695	0.00000442

Unless otherwise stated the results shown in this test report refer only to the sample(s) tested and such sample(s) are retained for 90 days only.

Unless otherwise stated the results snown in this test report refer only to the sample(s) tested and such sample(s) are retained for 90 days only.
Personal Results of the Results snown in this test report refer only to the sample(s) tested and such sample(s) tested and such sample(s) tested and such sample(s) are retained for 90 days only.
Personal Results of the Results of t may be prosecuted to the fullest extent of the law.

SGS Taiwan Ltd. No.134, WuKung Road, New Taipeilndustrial Park, Wuku District, New TaipeiCity, Taiwan 24803/新北市五股區新北產業園區五工路 134 號



Page: 102 of 102

14 ANTENNA REQUIREMENT

Standard Applicable 14.1

According to §15.203, an intentional radiator shall be designed to ensure that no antenna other than furnished by the responsible party shall be used with the device.

According to §15.407, If transmitting antennas of directional gain greater than 6 dBi are used, both the maximum conducted output power and the maximum power spectral density shall be reduced by the amount in dB that the directional gain of the antenna exceeds 6 dBi.

14.2 **Antenna Connected Construction**

The antenna is designed as permanently attached and no consideration of replacement. Please see EUT photo for details.

~ End of Report ~

Unless otherwise stated the results shown in this test report refer only to the sample(s) tested and such sample(s) are retained for 90 days only.

除非另有說明,此報告結果僅對測試之樣品負責,同時此樣品僅保留別天。本報告未經本公司書面許可,不可部份複製。
This document is issued by the Company subject to its General Conditions of Service printed overleaf, available on request or accessible at www.sgs.com/terms and conditions.htm and, for electronic format documents, subject to Terms and Conditions for Electronic Documents at www.sgs.com/terms e-document.htm.

Attention is drawn to the limitation of liability, indemnification and jurisdiction issues defined therein. Any holder of this document is advised that information contained hereon reflects the Company's findings at the time of its intervention only and within the limits of Client's instructions, if any. The Company's sole responsibility is to its Client and this document does not exonerate parties to a transaction from exercising all their rights and obligations under the transaction documents. This document cannot be reproduced except in full, without prior written approval of the Company. Any unauthorized alteration, forgery or falsification of the content or appearance of this document is unlawful and offenders may be prosecuted to the fullest extent of the law.

SGS Taiwan Ltd. No.134, WuKung Road, New Taipeilndustrial Park, Wuku District, New Taipei City, Taiwan 24803/新北市五股區新北產業園區五工路 134 號