



**FCC TEST REPORT** 

Test report
On Behalf of
E-LIVI(SHENZHEN) ELECTRONICS CO., LTD

For

Bluetooth Speaker Model No.: R5, K1, K2, K3, R1, R2, R3, P201, P202

FCC ID: 2AHR2-R5

Prepared for: E-LIVI(SHENZHEN) ELECTRONICS CO., LTD

ROOM 7168,7TH FLOOR, BLOCK C.ELECTRONICS TECHNOLOGY, BUILDING

NO.2070 SHENNAN MIDDLE ROAD, Shenzhen, China

Prepared By: Shenzhen HUAK Testing Technology Co., Ltd.

1F, B2 Building, Junfeng Zhongcheng Zhizao Innovation Park, Fuhai Street,

Bao'an District, Shenzhen City, China

Date of Test: Jun 17, 2018 ~ Jun. 25, 2018

Date of Report: Jun. 25, 2018
Report Number: HK180625329-E



# **TEST RESULT CERTIFICATION**

Applicant's name	E-LIVI(SF	HENZHEN) ELECTRONICS CO., LTD				
Addes		168,7TH FLOOR,BLOCK C.ELECTRONICS				
Address:	TECHNOLOGY, BUILDING NO.2070 SHENNAN MIDDLE					
	•	henzhen, China				
Manufacture's Name:	E-LIVI(SI	HENZHEN) ELECTRONICS CO., LTD				
	ROOM 7	168,7TH FLOOR,BLOCK C.ELECTRONICS				
Address:	TECHNO	LOGY, BUILDING NO.2070 SHENNAN MIDDLE				
	ROAD, S	henzhen, China				
Product description						
Trade Mark:	N/A					
Product name:		·				
Model and/or type reference :	R5, K1, K	2, K3, R1, R2, R3, P201, P202				
Standards:	FCC Rule	es and Regulations Part 15 Subpart C Section 15.249 3.10: 2013				
and will not assume liability reproduced material due to its p	for dama					
Date (s) of performance of tests  Date of Issue						
Test Result	i	Pass				
Testing Engine	eer :	Good Dian				
		(Gary Qian)				
Technical Mar	nager :	Edon Hu				
		(Eden Hu)				
Authorized Sig	gnatory :	Jason Zhou				

(Jason Zhou)

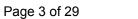
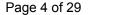




Table of Contents	Page
1. TEST SUMMARY	4
2 . GENERAL INFORMATION	5
2.1 GENERAL DESCRIPTION OF EUT	5
2.2 Operation of EUT during testing	6
2.3 DESCRIPTION OF TEST SETUP	7
2.4 MEASUREMENT INSTRUMENTS LIST	8
3. CONDUCTED EMISSIONS TEST	9
3.1 Conducted Power Line Emission Limit	9
3.2 Test Setup	9
3.3 Test Procedure	9
3.4 Test Result	9
4 RADIATED EMISSION TEST	12
4.1 Radiation Limit	12
4.2 Test Setup	12
4.3 Test Procedure	13
4.4 Test Result	13
5 BAND EDGE	19
5.1 Limits	19
5.2 Test Procedure	19
5.3 Test Result	19
6 OCCUPIED BANDWIDTH MEASUREMENT	21
6.1 Test Setup	21
6.2 Test Procedure	21
6.3 Measurement Equipment Used	21
6.4 Test Result	21
7 ANTENNA REQUIREMENT	27
8 PHOTOGRAPH OF TEST	28
8.1 Radiated Emission	28
8.2 Conducted Emission	29





## 1. TEST SUMMARY

## 1.1 TEST PROCEDURES AND RESULTS

DESCRIPTION OF TEST	RESULT
CONDUCTED EMISSIONS TEST	COMPLIANT
RADIATED EMISSION TEST	COMPLIANT
BAND EDGE	COMPLIANT
OCCUPIED BANDWIDTH MEASUREMENT	COMPLIANT
ANTENNA REQUIREMENT	COMPLIANT

### 1.2 TEST FACILITY

Test Firm : Shenzhen HUAK Testing Technology Co., Ltd.

Address 1F, B2 Building, Junfeng Zhongcheng Zhizao Innovation Park, Fuhai

Street, Bao'an District, Shenzhen City, China

### 1.3 MEASUREMENT UNCERTAINTY

Measurement Uncertainty

Conducted Emission Expanded Uncertainty = 2.23dB, k=2
Radiated emission expanded uncertainty(9kHz-30MHz) = 3.08dB, k=2
Radiated emission expanded uncertainty(30MHz-1000MHz) = 4.42dB, k=2
Radiated emission expanded uncertainty(Above 1GHz) = 4.06dB, k=2



# 2. GENERAL INFORMATION

# 2.1 GENERAL DESCRIPTION OF EUT

Equipment	Bluetooth Speaker
Model Name	R5
Serial No	K1, K2, K3, R1, R2, R3, P201, P202
Model Difference	All model's the function, software and electric circuit are the same, only with a product color and model named different. Test sample model: R5.
FCC ID	2AHR2-R5
Antenna Type	PCB Antenna
Antenna Gain	0 dBi
BT Operation frequency	2402-2480MHz
Number of Channels	79CH
Modulation Type	GFSK, π/4DQPSK, 8DPSK
Power Source	DC3.7V From Battery or DC5V 1A From Micro USB
Power Rating	DC3.7V From Battery or DC5V 1A From Micro USB





## 2.1.1 Carrier Frequency of Channels

Channel         Channel         (MHz)         Channel         (MHz)           00         2402         27         2429         54         2456           01         2403         28         2430         55         2457           02         2404         29         2431         56         2458           03         2405         30         2432         57         2459           04         2406         31         2433         58         2460           05         2407         32         2434         59         2461           06         2408         33         2435         60         2462           07         2409         34         2436         61         2463           08         2410         35         2437         62         2464           09         2411         36         2438         63         2465           10         2412         37         2439         64         2466           11         2413         38         2440         65         2467           12         2414         39         2441         66         2468 <t< th=""><th colspan="9">Channel List</th></t<>	Channel List								
00         2402         27         2429         54         2456           01         2403         28         2430         55         2457           02         2404         29         2431         56         2458           03         2405         30         2432         57         2459           04         2406         31         2433         58         2460           05         2407         32         2434         59         2461           06         2408         33         2435         60         2462           07         2409         34         2436         61         2463           08         2410         35         2437         62         2464           09         2411         36         2438         63         2465           10         2412         37         2439         64         2466           11         2413         38         2440         65         2467           12         2414         39         2441         66         2468           13         2415         40         2442         67         2469	Channel		Channel		Channel	Frequency (MHz)			
01         2403         28         2430         55         2457           02         2404         29         2431         56         2458           03         2405         30         2432         57         2459           04         2406         31         2433         58         2460           05         2407         32         2434         59         2461           06         2408         33         2435         60         2462           07         2409         34         2436         61         2463           08         2410         35         2437         62         2464           09         2411         36         2438         63         2465           10         2412         37         2439         64         2466           11         2413         38         2440         65         2467           12         2414         39         2441         66         2468           13         2415         40         2442         67         2469           14         2416         41         2443         68         2470	00		27		54				
03         2405         30         2432         57         2459           04         2406         31         2433         58         2460           05         2407         32         2434         59         2461           06         2408         33         2435         60         2462           07         2409         34         2436         61         2463           08         2410         35         2437         62         2464           09         2411         36         2438         63         2465           10         2412         37         2439         64         2466           11         2413         38         2440         65         2467           12         2414         39         2441         66         2468           13         2415         40         2442         67         2469           14         2416         41         2443         68         2470           15         2417         42         2444         69         2471           16         2418         43         2445         70         2472	01	2403	28	2430	55	2457			
04         2406         31         2433         58         2460           05         2407         32         2434         59         2461           06         2408         33         2435         60         2462           07         2409         34         2436         61         2463           08         2410         35         2437         62         2464           09         2411         36         2438         63         2465           10         2412         37         2439         64         2466           11         2413         38         2440         65         2467           12         2414         39         2441         66         2468           13         2415         40         2442         67         2469           14         2416         41         2443         68         2470           15         2417         42         2444         69         2471           16         2418         43         2445         70         2472           17         2419         44         2446         71         2473	02	2404	29	2431	56	2458			
05         2407         32         2434         59         2461           06         2408         33         2435         60         2462           07         2409         34         2436         61         2463           08         2410         35         2437         62         2464           09         2411         36         2438         63         2465           10         2412         37         2439         64         2466           11         2413         38         2440         65         2467           12         2414         39         2441         66         2468           13         2415         40         2442         67         2469           14         2416         41         2443         68         2470           15         2417         42         2444         69         2471           16         2418         43         2445         70         2472           17         2419         44         2446         71         2473           18         2420         45         2447         72         2474	03	2405	30	2432	57	2459			
06         2408         33         2435         60         2462           07         2409         34         2436         61         2463           08         2410         35         2437         62         2464           09         2411         36         2438         63         2465           10         2412         37         2439         64         2466           11         2413         38         2440         65         2467           12         2414         39         2441         66         2468           13         2415         40         2442         67         2469           14         2416         41         2443         68         2470           15         2417         42         2444         69         2471           16         2418         43         2445         70         2472           17         2419         44         2446         71         2473           18         2420         45         2447         72         2474           19         2421         46         2448         73         2475	04	2406	31	2433	58	2460			
07         2409         34         2436         61         2463           08         2410         35         2437         62         2464           09         2411         36         2438         63         2465           10         2412         37         2439         64         2466           11         2413         38         2440         65         2467           12         2414         39         2441         66         2468           13         2415         40         2442         67         2469           14         2416         41         2443         68         2470           15         2417         42         2444         69         2471           16         2418         43         2445         70         2472           17         2419         44         2446         71         2473           18         2420         45         2447         72         2474           19         2421         46         2448         73         2475           20         2422         47         2449         74         2476	05	2407	32	2434	59	2461			
08         2410         35         2437         62         2464           09         2411         36         2438         63         2465           10         2412         37         2439         64         2466           11         2413         38         2440         65         2467           12         2414         39         2441         66         2468           13         2415         40         2442         67         2469           14         2416         41         2443         68         2470           15         2417         42         2444         69         2471           16         2418         43         2445         70         2472           17         2419         44         2446         71         2473           18         2420         45         2447         72         2474           19         2421         46         2448         73         2475           20         2422         47         2449         74         2476           21         2423         48         2450         75         2477	06	2408	33	2435	60	2462			
09         2411         36         2438         63         2465           10         2412         37         2439         64         2466           11         2413         38         2440         65         2467           12         2414         39         2441         66         2468           13         2415         40         2442         67         2469           14         2416         41         2443         68         2470           15         2417         42         2444         69         2471           16         2418         43         2445         70         2472           17         2419         44         2446         71         2473           18         2420         45         2447         72         2474           19         2421         46         2448         73         2475           20         2422         47         2449         74         2476           21         2423         48         2450         75         2477           22         2424         49         2451         76         2478	07	2409	34	2436	61	2463			
10         2412         37         2439         64         2466           11         2413         38         2440         65         2467           12         2414         39         2441         66         2468           13         2415         40         2442         67         2469           14         2416         41         2443         68         2470           15         2417         42         2444         69         2471           16         2418         43         2445         70         2472           17         2419         44         2446         71         2473           18         2420         45         2447         72         2474           19         2421         46         2448         73         2475           20         2422         47         2449         74         2476           21         2423         48         2450         75         2477           22         2424         49         2451         76         2478           23         2425         50         2452         77         2479	08	2410	35	2437	62	2464			
11       2413       38       2440       65       2467         12       2414       39       2441       66       2468         13       2415       40       2442       67       2469         14       2416       41       2443       68       2470         15       2417       42       2444       69       2471         16       2418       43       2445       70       2472         17       2419       44       2446       71       2473         18       2420       45       2447       72       2474         19       2421       46       2448       73       2475         20       2422       47       2449       74       2476         21       2423       48       2450       75       2477         22       2424       49       2451       76       2478         23       2425       50       2452       77       2479         24       2426       51       2453       78       2480	09	2411	36	2438	63	2465			
12     2414     39     2441     66     2468       13     2415     40     2442     67     2469       14     2416     41     2443     68     2470       15     2417     42     2444     69     2471       16     2418     43     2445     70     2472       17     2419     44     2446     71     2473       18     2420     45     2447     72     2474       19     2421     46     2448     73     2475       20     2422     47     2449     74     2476       21     2423     48     2450     75     2477       22     2424     49     2451     76     2478       23     2425     50     2452     77     2479       24     2426     51     2453     78     2480	10	2412	37	2439	64	2466			
13     2415     40     2442     67     2469       14     2416     41     2443     68     2470       15     2417     42     2444     69     2471       16     2418     43     2445     70     2472       17     2419     44     2446     71     2473       18     2420     45     2447     72     2474       19     2421     46     2448     73     2475       20     2422     47     2449     74     2476       21     2423     48     2450     75     2477       22     2424     49     2451     76     2478       23     2425     50     2452     77     2479       24     2426     51     2453     78     2480	11	2413	38	2440	65	2467			
14     2416     41     2443     68     2470       15     2417     42     2444     69     2471       16     2418     43     2445     70     2472       17     2419     44     2446     71     2473       18     2420     45     2447     72     2474       19     2421     46     2448     73     2475       20     2422     47     2449     74     2476       21     2423     48     2450     75     2477       22     2424     49     2451     76     2478       23     2425     50     2452     77     2479       24     2426     51     2453     78     2480	12	2414	39	2441	66	2468			
15         2417         42         2444         69         2471           16         2418         43         2445         70         2472           17         2419         44         2446         71         2473           18         2420         45         2447         72         2474           19         2421         46         2448         73         2475           20         2422         47         2449         74         2476           21         2423         48         2450         75         2477           22         2424         49         2451         76         2478           23         2425         50         2452         77         2479           24         2426         51         2453         78         2480	13	2415	40	2442	67	2469			
16     2418     43     2445     70     2472       17     2419     44     2446     71     2473       18     2420     45     2447     72     2474       19     2421     46     2448     73     2475       20     2422     47     2449     74     2476       21     2423     48     2450     75     2477       22     2424     49     2451     76     2478       23     2425     50     2452     77     2479       24     2426     51     2453     78     2480	14	2416	41	2443	68	2470			
17     2419     44     2446     71     2473       18     2420     45     2447     72     2474       19     2421     46     2448     73     2475       20     2422     47     2449     74     2476       21     2423     48     2450     75     2477       22     2424     49     2451     76     2478       23     2425     50     2452     77     2479       24     2426     51     2453     78     2480	15	2417	42	2444	69	2471			
18     2420     45     2447     72     2474       19     2421     46     2448     73     2475       20     2422     47     2449     74     2476       21     2423     48     2450     75     2477       22     2424     49     2451     76     2478       23     2425     50     2452     77     2479       24     2426     51     2453     78     2480	16	2418	43	2445	70	2472			
19     2421     46     2448     73     2475       20     2422     47     2449     74     2476       21     2423     48     2450     75     2477       22     2424     49     2451     76     2478       23     2425     50     2452     77     2479       24     2426     51     2453     78     2480	17	2419	44	2446	71	2473			
20     2422     47     2449     74     2476       21     2423     48     2450     75     2477       22     2424     49     2451     76     2478       23     2425     50     2452     77     2479       24     2426     51     2453     78     2480	18	2420	45	2447	72	2474			
21     2423     48     2450     75     2477       22     2424     49     2451     76     2478       23     2425     50     2452     77     2479       24     2426     51     2453     78     2480	19	2421	46	2448	73	2475			
22     2424     49     2451     76     2478       23     2425     50     2452     77     2479       24     2426     51     2453     78     2480	20	2422	47	2449		2476			
23     2425     50     2452     77     2479       24     2426     51     2453     78     2480		2423	48	2450		2477			
24         2426         51         2453         78         2480		2424	49	2451	76	2478			
	23	2425	50	2452	77	2479			
25 2427 52 2454	24	2426	51	2453	78	2480			
	25	2427	52	2454					
26 2428 53 2455	26	2428	53	2455					

# 2.2 Operation of EUT during testing

Operating Mode The mode is used: **Transmitting mode** 

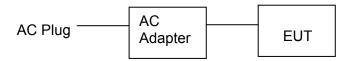
Low Channel: 2402MHz Middle Channel: 2441MHz High Channel: 2480MHz





2.3 DESCRIPTION OF TEST SETUP

Operation of EUT during conducted testing:



Operation of EUT during Radiation and Above1GHz Radiation testing:



Adapter information

Model: HW-051000CHQ

Input: 100-240V~, 50/60Hz, 0.5A

Output: 5VDC, 1A



2.4 MEASUREMENT INSTRUMENTS LIST

Item	Equipment	Manufacturer	Model No.	Serial No.	Last Cal.	Cal.
1.	L.I.S.N. Artificial Mains Network	R&S	ENV216	HKE-002	Dec. 28, 2017	1 Year
2.	Receiver	R&S	ESCI 7	HKE-010	Dec. 28, 2017	1 Year
3.	RF automatic control unit	Tonscend	JS0806-2	HKE-060	Dec. 28, 2017	1 Year
4.	Spectrum analyzer	R&S	FSP40	HKE-025	Dec. 28, 2017	1 Year
5.	Spectrum analyzer	Agilent	N9020A	HKE-048	Dec. 28, 2017	1 Year
6.	Preamplifier	Schwarzbeck	BBV 9743	HKE-006	Dec. 28, 2017	1 Year
7.	EMI Test Receiver	Rohde & Schwarz	ESCI 7	HKE-010	Dec. 28, 2017	1 Year
8.	Bilog Broadband Antenna	Schwarzbeck	VULB9163	HKE-012	Dec. 28, 2017	1 Year
9.	Loop Antenna	Schwarzbeck	FMZB 1519 B	HKE-014	Dec. 28, 2017	1 Year
10.	Horn Antenna	Schewarzbeck	9120D	HKE-013	Dec. 28, 2017	1 Year
11.	Pre-amplifier	EMCI	EMC051845 SE	HKE-015	Dec. 28, 2017	1 Year
12.	Pre-amplifier	Agilent	83051A	HKE-016	Dec. 28, 2017	1 Year
13.	EMI Test Software EZ-EMC	Tonscend	JS1120-B Version	HKE-083	Dec. 28, 2017	N/A
14.	Power Sensor	Agilent	E9300A	HKE-086	Dec. 28, 2017	1 Year
15.	Spectrum analyzer	Agilent	N9020A	HKE-048	Dec. 28, 2017	1 Year
16.	Signal generator	Agilent	N5182A	HKE-029	Dec. 28, 2017	1 Year
17.	Signal Generator	Agilent	83630A	HKE-028	Dec. 28, 2017	1 Year
18.	Shielded room	Shiel Hong	4*3*3	HKE-039	Dec. 28, 2017	3 Year





### CONDUCTED EMISSIONS TEST

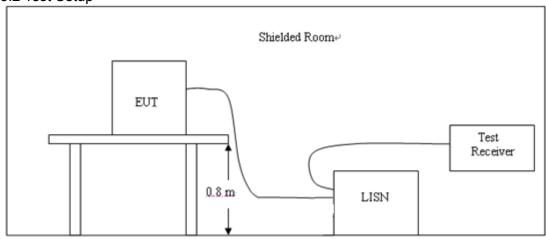
### 3.1 Conducted Power Line Emission Limit

For unintentional device, according to § 15.107(a) Line Conducted Emission Limits is as following

Eroguenev	Maximum RF Line Voltage (dBμV)						
Frequency (MHz)	CLAS	SS A	CLASS B				
(11112)	Q.P.	Ave.	Q.P.	Ave.			
0.15 - 0.50	79	66	66-56*	56-46*			
0.50 - 5.00	73	60	56	46			
5.00 - 30.0	73	60	60	50			

<sup>\*</sup> Decreasing linearly with the logarithm of the frequency
For intentional device, according to §15.207(a) Line Conducted Emission Limit is same as above table.

## 3.2 Test Setup



### 3.3 Test Procedure

- 1, The equipment was set up as per the test configuration to simulate typical actual usage per the user's manual. The EUT is a tabletop system, a wooden table with a height of 0.1 meters is used and is placed on the ground plane as per ANSI C63.10.
- 2, Support equipment, if needed, was placed as per ANSI C63.10.
- 3, All I/O cables were positioned to simulate typical actual usage as per ANSI C63.10.
- 4, If a EUT received DC power from the USB Port of Notebook PC, the PC's adapter received AC120V/60Hz power through a Line Impedance Stabilization Network (LISN) which supplied power source and was grounded to the ground plane.
- 5, All support equipments received AC power from a second LISN, if any.
- 6, The EUT test program was started. Emissions were measured on each current carrying line of the EUT using a spectrum Analyzer / Receiver connected to the LISN powering the EUT. The LISN has two monitoring points: Line 1 (Hot Side) and Line 2 (Neutral Side). Two scans were taken: one with Line 1 connected to Analyzer / Receiver and Line 2 connected to a 50 ohm load; the second scan had Line 1 connected to a 50 ohm load and Line 2 connected to the Analyzer / Receiver.
- 7, Analyzer / Receiver scanned from 150 KHz to 30MHz for emissions in each of the test modes.

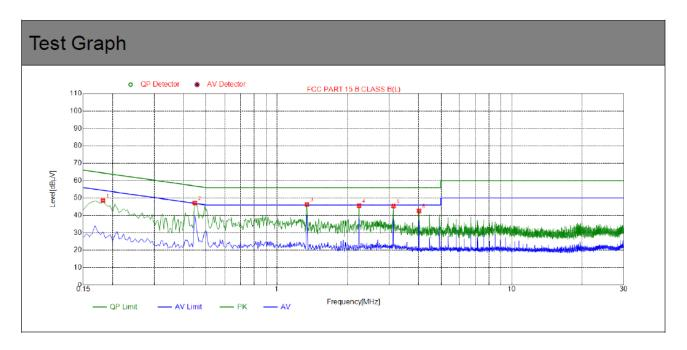
#### 3.4 Test Result

#### **PASS**

All the test modes completed for test. only the worst result of 8DPSK High Channel was reported as below:



Test Specification: Line

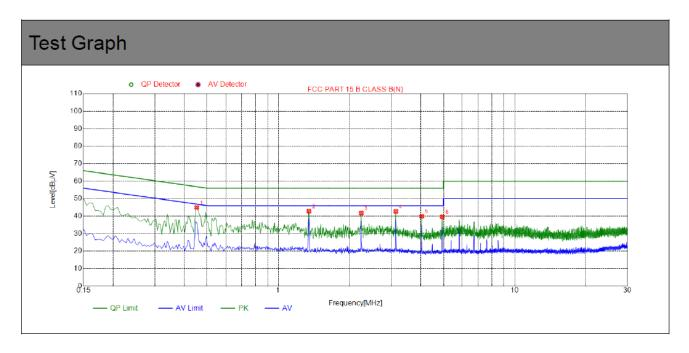


NO.	Freq. [MHz]	Level [dBµ∀]	Factor [dB]	Limit [dBµ√]	Margin [dB]	Detector
1	0.1815	48.45	10.06	64.42	15.97	PK
2	0.4470	47.17	10.04	56.93	9.76	PK
3	1.3425	46.29	10.10	56.00	9.71	PK
4	2.2380	45.55	10.17	56.00	10.45	PK
5	3.1380	45.33	10.23	56.00	10.67	PK
6	4.0335	42.56	10.25	56.00	13.44	PK

Remark: Transd = Cable lose + Antenna factor - Pre-amplifier; Margin = Limit – Level



Test Specification: Neutral



NO.	Freq. [MHz]	Level [dBµ√]	Factor [dB]	Limit [dBµ∀]	Margin [dB]	Detector
1	0.4515	44.95	10.04	56.85	11.90	PK
2	1.3470	42.84	10.10	56.00	13.16	PK
3	2.2425	41.72	10.17	56.00	14.28	PK
4	3.1425	42.70	10.23	56.00	13.30	PK
5	4.0425	39.84	10.25	56.00	16.16	PK
6	4.9380	39.62	10.26	56.00	16.38	PK

Remark: Transd = Cable lose + Antenna factor - Pre-amplifier; Margin = Limit – Level



## **4 RADIATED EMISSION TEST**

#### 4.1 Radiation Limit

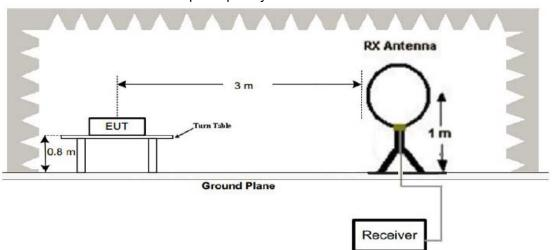
For unintentional device, according to § 15.109(a), except for Class A digital devices, the field strength of radiated emissions from unintentional radiators at a distance of 3 meters shall not exceed the following values:

Frequency (MHz) Distance (Meters		Radiated (dBµV/m)	Radiated (µV/m)	
0.009-0.49	3	20log(2400/F(KHz))+40log(300/3)	2400/F(KHz)	
0.49-1.705	3	20log(24000/F(KHz))+ 40log(30/3)	24000/F(KHz)	
1.705-30	3	20log(30)+ 40log(30/3)	30	
30-88	3	40.0	100	
88-216	3	43.5	150	
216-960	3	46.0	200	
Above 960	3	54.0	500	

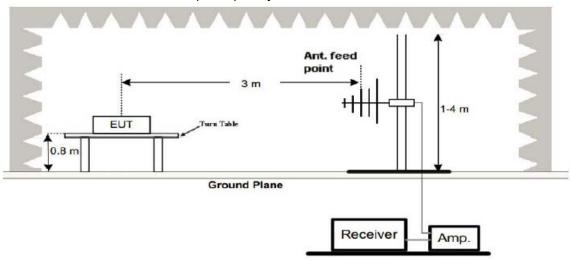
For intentional device, according to § 15.209(a), the general requirement of field strength of radiated emissions from intentional radiators at a distance of 3 meters shall not exceed the above table.

## 4.2 Test Setup

## (1) Radiated Emission Test-Up Frequency Below 30MHz

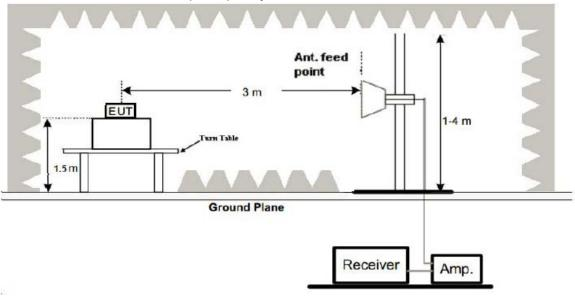


## (2) Radiated Emission Test-Up Frequency 30MHz~1GHz





(3) Radiated Emission Test-Up Frequency Above 1GHz



### 4.3 Test Procedure

- 1. Below 1GHz measurement the EUT is placed on turntable which is 0.8m above ground plane. And above 1GHz measurement EUT was placed on low permittivity and low tangent turn table which is 1.5m above ground plane.
- 2. The turntable shall be rotated for 360 degrees to determine the position of maximum emission level.
- 3. EUT is set 3m away from the receiving antenna, which is varied from 1m to 4m to find out the highest emissions.
- 4. Maximum procedure was performed on the six highest emissions to ensure EUT compliance.
- 5. And also, each emission was to be maximized by changing the polarization of receiving antenna both horizontal and vertical.
- 6. Repeat above procedures until the measurements for all frequencies are complete.
- 7. The test frequency range from 9KHz to 25GHz per FCC PART 15.33(a).

#### Note

For battery operated equipment, the equipment tests shall be performed using a new battery.

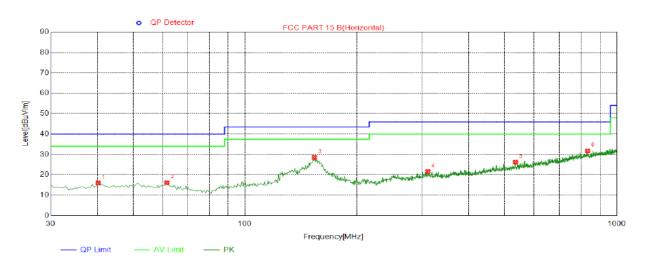
#### 4.4 Test Result

## **PASS**

All the test modes completed for test. only the worst result of 8DPSK Low Channel was reported as below:



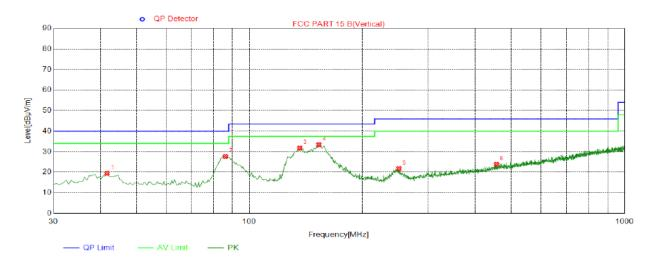
Below 1GHz Test Results: Antenna polarity: H



NO.	Freq.	Level [dBµV/m]	Factor [dB]	Limit [dBµV/m]	Margin [dB]	Trace	Height [cm]	Angle [°]	Polarity
1	40.1850	16.05	-16.55	40.00	23.95	PK	100	154	Horizontal
2	61.5250	16.11	-16.49	40.00	23.89	PK	100	113	Horizontal
3	153.6750	28.55	-10.33	43.50	14.95	PK	100	135	Horizontal
4	310.8150	21.58	-12.95	46.00	24.42	PK	100	314	Horizontal
5	535.3700	26.18	-7.25	46.00	19.82	PK	100	135	Horizontal
6	833.6450	31.73	-1.58	46.00	14.27	PK	100	299	Horizontal

Remark: Transd = Cable lose + Antenna factor - Pre-amplifier; Margin = Limit – Level

Antenna polarity: V



NO.	Freq.	Level [dBµV/m]	Factor [dB]	Limit [dBµV/m]	Margin [dB]	Trace	Height [cm]	Angle [°]	Polarity
1	41.6400	19.43	-16.56	40.00	20.57	PK	100	168	Vertical
2	86.2600	27.64	-18.30	40.00	12.36	PK	100	359	Vertical
3	136.2150	31.79	-12.99	43.50	11.71	PK	100	168	Vertical
4	153.1900	33.40	-10.43	43.50	10.10	PK	100	144	Vertical
5	250.6750	21.72	-14.39	46.00	24.28	PK	100	168	Vertical
6	456.8000	23.79	-8.80	46.00	22.21	PK	100	72	Vertical

Remark: Transd = Cable lose + Antenna factor - Pre-amplifier; Margin = Limit – Level

### Remark:

- (1) Measuring frequencies from 9 KHz to the 1 GHz, Radiated emission test from 9KHz to 30MHz was verified, and no any emission was found except system noise floor.
- (2) \* denotes emission frequency which appearing within the Restricted Bands specified in provision of 15.205, then the general radiated emission limits in 15.209 apply.
- (3) The IF bandwidth of EMI Test Receiver between 30MHz to 1GHz was 120KHz, 1 MHz for measuring above 1 GHz, below 30MHz was 10KHz.



Above 1 GHz Test Results:

CH Low (2402MHz)

Horizontal:

Frequency	Meter Reading	Factor	Emission Level	Limits	Margin		
(MHz)	(dBµV)	(dB)	(dBµV/m)	(dBµV/m)	(dB)	Detector Type	
2402	113.22	-5.81	107.41	114.00	-6.59	peak	
2402	86.39	-5.81	80.58	94.00	-13.42	AVG	
4804	56.74	-3.65	53.09	74.00	-20.91	peak	
4804	46.58	-3.65	42.93	54.00	-11.07	AVG	
7206	57.34	-0.95	56.39	74.00	-17.61	peak	
7206	42.16	-0.95	41.21	54.00	-12.79	AVG	
Remark: Facto	Remark: Factor = Antenna Factor + Cable Loss – Pre-amplifier.						

## Vertical:

Frequency	Meter Reading	Factor	Emission Level	Limits	Margin			
(MHz)	(dBµV)	(dB)	(dBµV/m)	(dBµV/m)	(dB)	Detector Type		
2402	112.79	-5.81	106.98	114.00	-7.02	peak		
2402	86.59	-5.81	80.78	94.00	-13.22	AVG		
4804	56.84	-3.65	53.19	74.00	-20.81	peak		
4804	46.31	-3.65	42.66	54.00	-11.34	AVG		
7206	56.48	-0.95	55.53	74.00	-18.47	peak		
7206	41.72	-0.95	40.77	54.00	-13.23	AVG		
Remark: Facto	Remark: Factor = Antenna Factor + Cable Loss – Pre-amplifier.							



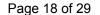
CH Middle (2441MHz)

Horizontal:

Frequency	Meter Reading	Factor	Emission Level	Limits	Margin	D			
(MHz)	(dBµV)	(dB)	(dBµV/m)	(dBµV/m)	(dB)	Detector Type			
2441.00	112.48	-5.73	106.75	114.00	-7.25	peak			
2441.00	86.24	-5.73	80.51	94.00	-13.49	AVG			
4882.00	56.35	-3.54	52.81	74.00	-21.19	peak			
4882.00	46.57	-3.54	43.03	54.00	-10.97	AVG			
7323.00	56.42	-0.81	55.61	74.00	-18.39	peak			
7323.00	41.66	-0.81	40.85	54.00	-13.15	AVG			
Remark: Facto	or = Antenna Fac	Remark: Factor = Antenna Factor + Cable Loss – Pre-amplifier.							

## Vertical:

Meter Reading	Factor	Emission Level	Limits	Margin	Detector
(dBµV)	(dB)	(dBµV/m)	(dBµV/m)	(dB)	Detector Type
112.04	-5.73	106.31	114.00	-7.69	peak
85.93	-5.73	80.20	94.00	-13.80	AVG
56.17	-3.54	52.63	74.00	-21.37	peak
45.68	-3.54	42.14	54.00	-11.86	AVG
55.84	-0.81	55.03	74.00	-18.97	peak
41.35	-0.81	40.54	54.00	-13.46	AVG
	(dBμV) 112.04 85.93 56.17 45.68 55.84	(dBμV) (dB)  112.04 -5.73  85.93 -5.73  56.17 -3.54  45.68 -3.54  55.84 -0.81	(dBμV)     (dB)     (dBμV/m)       112.04     -5.73     106.31       85.93     -5.73     80.20       56.17     -3.54     52.63       45.68     -3.54     42.14       55.84     -0.81     55.03	(dBμV)     (dB)     (dBμV/m)     (dBμV/m)       112.04     -5.73     106.31     114.00       85.93     -5.73     80.20     94.00       56.17     -3.54     52.63     74.00       45.68     -3.54     42.14     54.00       55.84     -0.81     55.03     74.00	(dBμV)     (dB)     (dBμV/m)     (dBμV/m)     (dBμV/m)       112.04     -5.73     106.31     114.00     -7.69       85.93     -5.73     80.20     94.00     -13.80       56.17     -3.54     52.63     74.00     -21.37       45.68     -3.54     42.14     54.00     -11.86       55.84     -0.81     55.03     74.00     -18.97





CH High (2480MHz)

Horizontal:

Frequency	Meter Reading	Factor	Emission Level	Limits	Margin	
(MHz)	(dBµV)	(dB)	(dBµV/m)	(dBµV/m)	(dB)	Detector Type
2480	111.56	-5.63	105.93	114.00	-8.07	peak
2480	86.39	-5.63	80.76	94.00	-13.24	AVG
4960	56.14	-3.43	52.71	74.00	-21.29	peak
4960	45.72	-3.44	42.28	54.00	-11.72	AVG
7440	55.88	-0.77	55.11	74.00	-18.89	peak
7440	41.21	-0.77	40.44	54.00	-13.56	AVG

Remark: Factor = Antenna Factor + Cable Loss – Pre-amplifier.

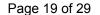
#### Vertical:

Frequency	Meter Reading	Factor	Emission Level	Limits	Margin	Detector
(MHz)	(dBµV)	(dB)	(dBµV/m)	(dBµV/m)	(dB)	Detector Type
2480	110.89	-5.63	105.26	114.00	-8.74	peak
2480	85.76	-5.63	80.13	94.00	-13.87	AVG
4960	55.53	-3.43	52.10	74.00	-21.90	peak
4960	45.47	-3.44	42.03	54.00	-11.97	AVG
7440	55.26	-0.77	54.49	74.00	-19.51	peak
7440	40.44	-0.77	39.67	54.00	-14.33	AVG

Remark: Factor = Antenna Factor + Cable Loss - Pre-amplifier.

#### Remark:

- (1) Measuring frequencies from 1 GHz to the 25 GHz •
- (2) "F" denotes fundamental frequency; "H" denotes spurious frequency. "E" denotes band edge frequency.
- (3) \* denotes emission frequency which appearing within the Restricted Bands specified in provision of 15.205, then the general radiated emission limits in 15.209 apply.
- (4) Data of measurement within this frequency range shown "--- " in the table above means the reading of emissions are attenuated more than 20dB below the permissible limits or the field strength is too small to be measured.
- (5) The IF bandwidth of EMI Test Receiver between 30MHz to 1GHz was 120KHz, 1 MHz for measuring above 1 GHz, below 30MHz was 10KHz. The resolution bandwidth of test receiver/spectrum analyzer is 1MHz and video bandwidth is 3MHz for peak measurement with peak detector at frequency above 1GHz. The resolution bandwidth of test receiver/spectrum analyzer is 1MHz and video bandwidth is 10Hz for Average measurement with peak
- detection at frequency above 1GHz.
- (6) When the test results of Peak Detected below the limits of Average Detected, the Average Detected is not need completed. For example: Top Channel at Fundamental 73.16dBuV/m(PK Value) <93.98(AV Limit), at harmonic 53.20 dBuV/m(PK Value) <54 dBuV/m(AV Limit), the Average Detected not need to completed.
- (7)All modes of operation were investigated and the worst-case emissions are reported.





#### **5 BAND EDGE**

#### 5.1 Limits

FCC PART 15.249(d) Emissions radiated outside of the specified frequency bands, except for harmonics, shall be attenuated by at least 50 dB below the level of the fundamental or to the general radiated emission limits in §15.209, whichever is the lesser attenuation.

### 5.2 Test Procedure

The band edge compliance of RF radiated emission should be measured by following the guidance in ANSI C63.10 with respect to maximizing the emission by rotating the EUT, measuring the emission while the EUT is situated in three orthogonal planes (if appropriate), adjusting the measurement antenna height and polarization etc. Set RBW to 100KHz and VBM to 300KHz to measure the peak field strength and set RBW to 1MHz and VBW to 10Hz to measure the average radiated field strength. The conducted RF band edge was measured by using a spectrum analyzer. Set span wide enough to capture the highest in-band emission and the emission at the band edge. Set RBW to 100 KHz and VBW to 300 KHz, to measure the conducted peak band edge.

### 5.3 Test Result

#### **PASS**

All the test modes completed for test. The worst case of Band Edge is GFSK; the test data of this mode was reported.

Radiated Band Edge Test:

Operation Mode: TX CH Low (2402MHz)

Horizontal (Worst case)

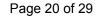
Frequency	Meter Reading	Factor	Emission Level	Limits	Margin	Detector
(MHz)	(dBµV)	(dB)	(dBµV/m)	(dBµV/m)	(dB)	Туре
2390	55.46	-5.81	49.65	74	-24.35	peak
2390	1	-5.81	1	54	1	AVG
2400	52.93	-5.84	47.09	74	-26.91	peak
2400	1	-5.84	1	54	1	AVG

Remark: Factor = Antenna Factor + Cable Loss – Pre-amplifier.

## Vertical:

Frequency	Meter Reading	Factor	Emission Level	Limits	Margin	Detector
(MHz)	(dBµV)	(dB)	(dBµV/m)	(dBµV/m)	(dB)	Туре
2390	55.83	-5.81	50.02	74	-23.98	peak
2390	1	-5.81	1	54	1	AVG
2400	52.57	-5.84	46.73	74	-27.27	peak
2400	1	-5.84	1	54	1	AVG

Remark: Factor = Antenna Factor + Cable Loss – Pre-amplifier.





Operation Mode: TX CH High (2480MHz)

Horizontal (Worst case)

Frequency	Meter Reading	Factor	Emission Level	Limits	Margin	Detector
(MHz)	(dBµV)	(dB)	(dBµV/m)	(dBµV/m)	(dB)	Туре
2483.5	56.35	-5.65	50.7	74	-23.3	peak
2483.5	1	-5.65	1	54	/	AVG

Remark: Factor = Antenna Factor + Cable Loss – Pre-amplifier.

## Vertical:

Frequency	Meter Reading	Factor	Emission Level	Limits	Margin	Detector
(MHz)	(dBµV)	(dB)	(dBµV/m)	(dBµV/m)	(dB)	Туре
2483.5	54.29	-5.65	48.64	74	-25.36	peak
2483.5	/	-5.65	1	54	/	AVG

Remark: Factor = Antenna Factor + Cable Loss – Pre-amplifier.

Remark: All the other emissions not reported were too low to read and deemed to comply with FCC limit.



## 6 OCCUPIED BANDWIDTH MEASUREMENT

## 6.1 Test Setup

Same as Radiated Emission Measurement

## 6.2 Test Procedure

- 1. The EUT was placed on a turn table which is 0.8m above ground plane.
- 2. Set EUT as normal operation.
- 3. Based on ANSI C63.10 section 6.9.2: RBW= 100KHz. VBW= 300 KHz, Span=2MHz.
- 4. The useful radiated emission from the EUT was detected by the spectrum analyser with peak detector.

## 6.3 Measurement Equipment Used

Same as Radiated Emission Measurement

## 6.4 Test Result

## **PASS**

Test Mode	Frequency	20dB Bandwidth (MHz)	Result
	2402 MHz	1.088	PASS
GFSK	2441 MHz	1.102	PASS
	2480 MHz	1.099	PASS
	2402 MHz	1.272	PASS
π/4DQPSK	2441 MHz	1.283	PASS
	2480 MHz	1.259	PASS
	2402 MHz	1.268	PASS
8DPSK	2441 MHz	1.271	PASS
	2480 MHz	1.273	PASS



of 29 Report No.: HK180625329-E

Test Mode: GFSK

CH: 2402MHz



CH: 2441MHz





CH: 2480MHz



Test Mode: π/4DQPSK

CH: 2402MHz





CH: 2441MHz



CH: 2480MHz





Test Mode: 8DPSK

CH: 2402MHz



CH: 2441MHz



## CH: 2480MHz







## 7 ANTENNA REQUIREMENT


### **Standard Applicable**

For intentional device, according to FCC 47 CFR Section 15.203, an intentional radiator shall be designed to ensure that no antenna other than that furnished by the responsible party shall be used with the device. And according to FCC 47 CFR Section 15.249, if transmitting antennas of directional gain greater than 6dBi are used, the power shall be reduced by the amount in dB that the directional gain of the antenna exceeds 6dBi.

### **Antenna Connected Construction**

The antenna used in this product is a PCB Antenna, The directional gains of antenna used for transmitting is 0dBi.


## **ANTENNA**





# 8 PHOTOGRAPH OF TEST

# 8.1 Radiated Emission







8.2 Conducted Emission

