
1 Photographs - EUT Constructional Details







Model No.: WG13



















Model No.: WG13C/SD50C



















Model No.:WH32C



































Model No.: WM12

