


#### FCC ID:2AHJO-NX627J

#### **Test Setup Photos**

1. Conducted emission main's port front view




2. Conducted emission main's port side view






# 3. Radiated emission (9KHz-30MHz)




### 4. Radiated emission (30MHz-1GHz)





# 5. Radiated emission (above 1GHz)



### 6. RF measurement setup



(BT classic)