
颜色:四色印刷



better life for you and your pets.

cause suffocation; keep away from children and pets.

Do NOT place any foreign object in the pet feeder

• Do not operate any appliance if the unit is malfunctioning or has been damaged. Do not attempt repairs on

• Do NOT allow pets to chew on or swallow any parts. If you are concerned about the power cord, purchase a

• Do NOT install or store the pet feeder where it will be exposed to weather or temperatures below 4°C/40°F.

Check the batteries regularly. Before Leaving for extended time, always replace batteries with new ones.

Do NOT lift the pet feeder by lid, food tank, or food tray. Lift and carry it using both hands and the base,

• Suitable for dry food ONLY, with kibble size ranging from 5-18mm/0.2-0.7in in diameter. Larger kibble may

the pet feeder yourself. Contact our customer service immediately for further instructions.

cord conduit (a hard-plastic protector) at any hardware store to protect the power cord. • If an extension cord is necessary, one unit with a proper rating should be used.

To avoid tripping, always position power cord out of the way of foot traffic.

Use alkaline D batteries to power. Do NOT use rechargeable batteries.

• Do not put your fingers into the food outlet or let your fingers touch the rotor.

Read and observe all important notices listed on the pet feeder and in the packaging.

while keeping the unit in an upright position.

get stuck at the food outlet.

• Examine the feeder after installation. Do not plug in if there is water on the power cord or plug.

Do NOT use wet, canned or moist food.

control panel.

IMPORTANT SAFETY INFORMATION Product Overview Thank you for choosing Petory F01W Pet Feeder. Petory brand dedicated to using technology to create a Silicone Sealing Ring -----Desiccant Box ----- Dispose of all packaging materials properly. Some items may be packed in plastic bags; these bags could Do NOT allow small children to play with, in or around the pet feeder. To reduce the risk of injury, please keep close supervision when an appliance is used near children. Detachable 4L Hopper -----• Do NOT use the feeder with pets not able to reach the food tray or with any physical disability. Do NOT immerse the base part in water at any time as it may damage electronic components like the Transparent Window ----- Do NOT use outdoors. Check operation frequently to be sure the unit is dispensing properly. • Do NOT disassemble the unit other than as instructed in this User Guide. MIC ----- Do NOT use the feeder for anything other than its intended use. • Only use attachments recommended or sold by the manufacturer. The use of attachments not recommended or sold by the manufacturer may cause an unsafe condition. Do not modify the pet feeder.

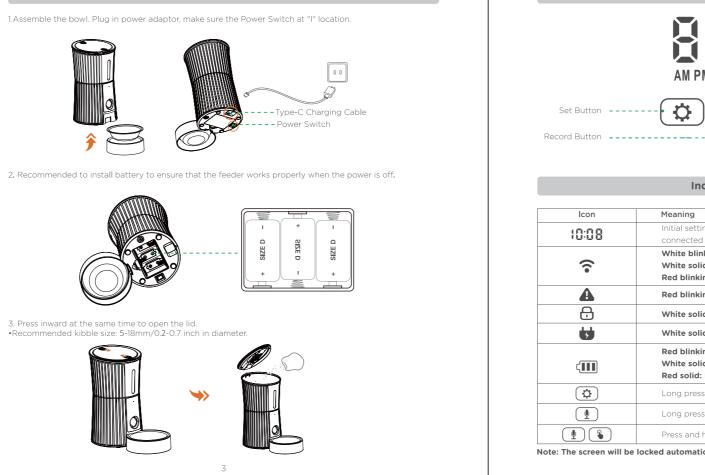
Product Specifications

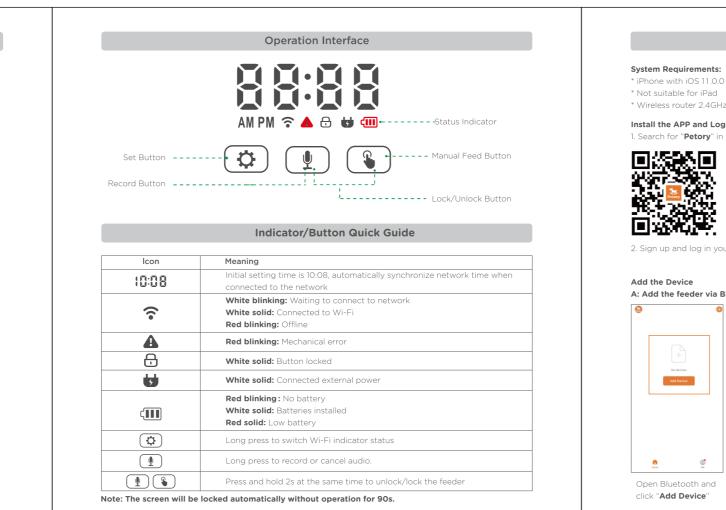
Sealable Food Outlet -----

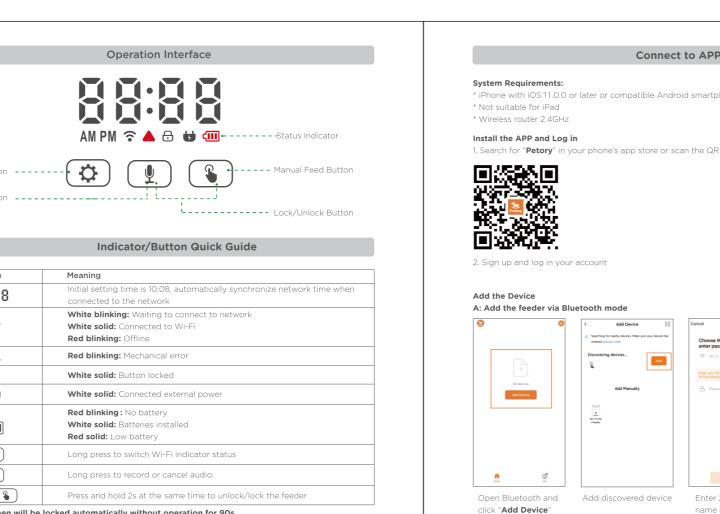
Product Model F01W

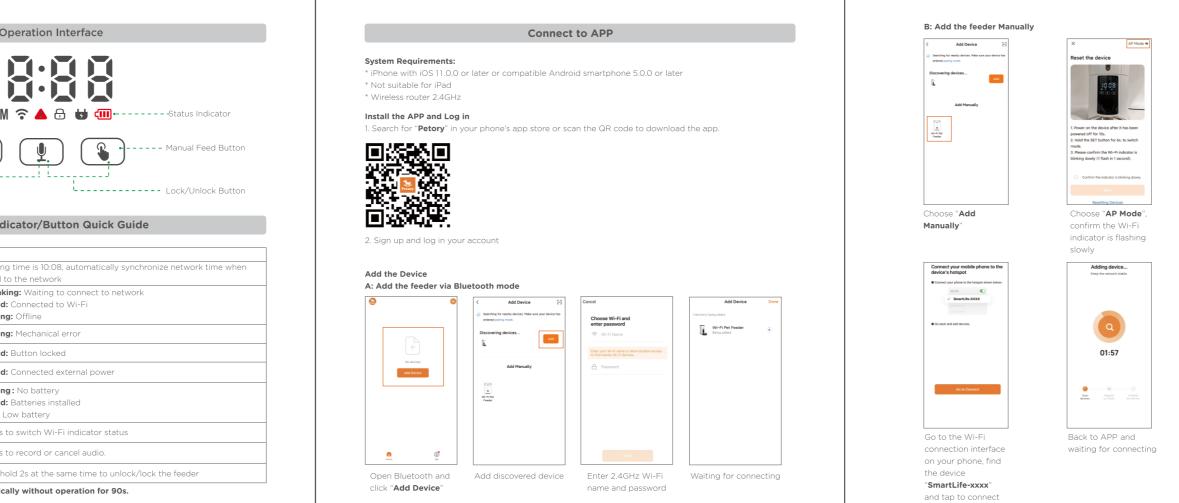
Capacity 16.9 Cups(only dry food)

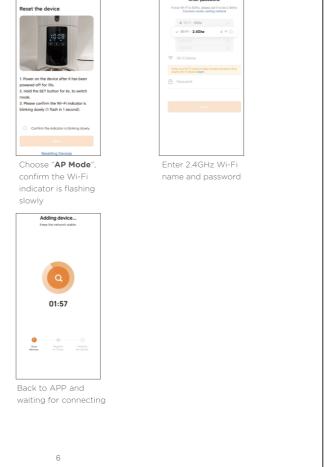
Stainless Food Bowl -----

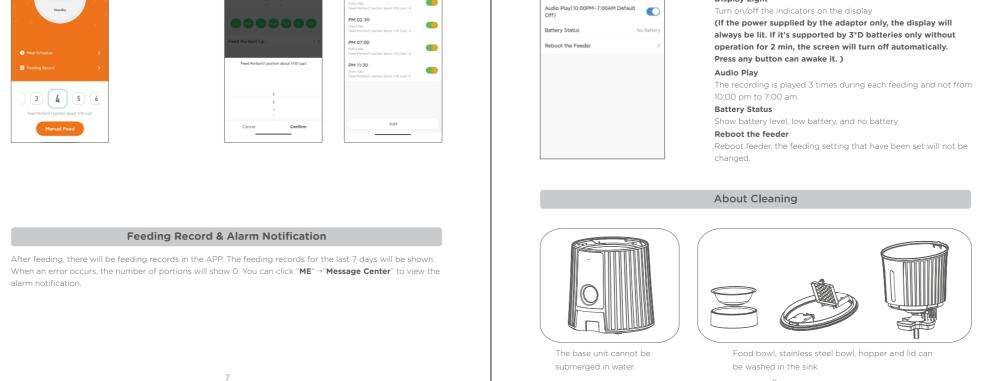












Device Button Disabled

 $\label{eq:choose "Feed Portion"} \textbf{ ``Meal Schedule"} \rightarrow "\textbf{Add"} \rightarrow \textbf{Set feeding time},$

(For reference: 1 portion about 1/10 cup) feeding days, feeding portions

3 4 5 6

Setting Page Guide


Device Button Disabled:

"LLLL" when button is pressed.

Slow Feeding Interval(minutes)

Set interval time between each portion

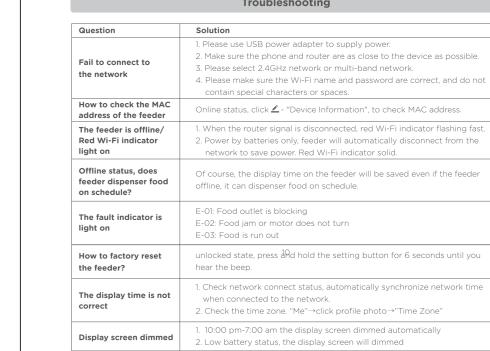
Turn on this, all feeder buttons are disabled, the screen displays



(1) Open the lid and take out the desiccant.

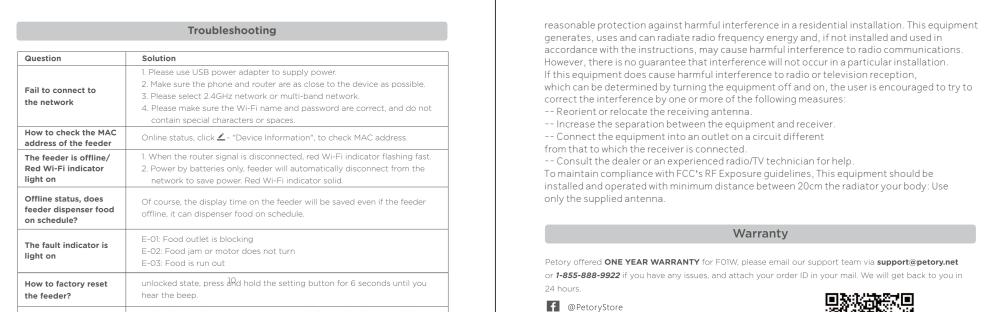
(2) Remove the feeding bowl and empty the grain in the hopper.

(3) Counterclockwise rotate the hopper to separate the hopper from the base.



could void the user's authority to operate the equipment.

FCC WARNING





support@petory.net

1-855-888-9922

Petory Official

Get Operation Guide

Any changes or modifications not expressly approved by the party responsible for compliance

NOTE: This equipment has been tested and found to comply with the limits for a Class B digital device, pursuant to Part 15 of the FCC Rules. These limits are designed to provide

This device complies with part 15 of the FCC Rules. Operation is subject to the following two

any interference received, including interference that may cause undesired operation.

conditions: (1) this device may not cause harmful interference, and (2) this device must accept