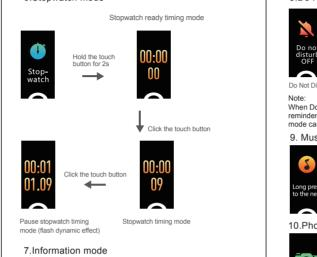



5.6. Abnormal operations during sports

3) Reminder of force exiting from Sports mode due to low battery

4) Reminder of inaccessible sport mode for low-battery


rt the sports with the device in low battery mode.






11.1. Call reminder

utton for 2s] to refuse to answer the phone





te: The end condition is



he device meets the EU ROHS criterion. Please

refer to IEC 62321, EU ROHS Directive 2011/65

/EU and revised directive.

Regularly clean your wrist and the smart wristband, especially

after sweating in the exercise or being exposed to substances

such as soap or detergent which may attach on the internal side

Do not wash the wristband with household cleanser. Please use

soapless detergent, rinse thoroughly and wipe with a piece of

soft towel or napkin.

alcohol and then follow the above steps.

Note: The end condition is [Click the touch button].

Model No.: ID132Color HR

Battery Capacity: 90mAh

Working temperature: - 20°C- 45°C

Product frequency band: 2402-2480MHz

Maximum transmit power: -4.39dBm

Working Voltage: 3.8V

Host weight: 20g

Sync: Bluetooth 4.0

Waterproof: IP67

Charging time: 1-2h

Working Time: 7days

2.Reboot mobile phone or re-start the Bluetooth service, then i RISK OF EXPLOSION IF BATTERY IS REPLACED BY AN INCORRECT TYPE

How to restore factory defaults

Make sure the device is connected with smart phone, go in th

App, enter "device-- more", and choose "reboot device".

Failed to find the device when pairing

Make sure the Bluetooth of smart phone is ON, and sm

2. Make sure the distance between phone and device is within

0.5meter, device is among the normal Bluetooth communication

phone OS Android 4.4 & Above, iOS 8.0 & Above.

distance range(within 7meter) after pairing finished.

DISPOSE OF USED BATTERIES ACCORDING TO THE INSTRUCTIONS

-- Reorient or relocate the receiving antenna.

which the receiver is connected.

Old electrical appliances must not be disposed of togeth

with the residual waste, but have to be disposed of separately. The disposal at the communal collecting poin

This device complies with Part 15 of the FCC Rules. Operation is subject

anges or modifications not expressly approved by the party responsib-

r compliance could void the user's authority to operate the equipment

his equipment has been tested and found to comply with the limits for lass B digital device, pursuant to Part 15 of the FCC Rules. These limits

are designed to provide reasonable protection against harmful interference

adio frequency energy and, if not installed and used in accordance with

However, there is no guarantee that interference will not occur in a

f this equipment does cause harmful interference to radio or television

reception, which can be determined by turning the equipment off and or

he user is encouraged to try to correct the interference by one or more

- Connect the equipment into an outlet on a circuit different from that t

Consult the dealer or an experienced radio/TV technician for help

Increase the separation between the equipment and receiver.

he instructions, may cause harmful interference to radio communication

n a residential installation. This equipment generates, uses and can radiate

(1) this device may not cause harmful interference, and (2) this device must accept any interference received, including interference

to the following two conditions:

via private persons is for free. The owner of old appliance responsible to bring the appliances to these collecting

points or to similar collection points. With this little personal effort, you contribute to recycle valuable ray

 For spots or stains that are not easy to remove, scrub with materials and the treatment of toxic substances.

## 105G铜板纸说明书 胶装 四色印刷 成品尺寸70x120mm