

Report No.: SZEM191102018701 Page: 1 of 88

TEST REPORT

Test Result:	Pass*
Date of Issue:	2019-12-17
Date of Test:	2019-11-15 to 2019-11-20
Date of Receipt:	2019-11-14
Standard(s) :	47 CFR Part 15, Subpart C 15.247
FCC ID:	2AH2PRBUT90020
Trade mark:	DECATHLON
Model No.:	KALENJI 900
EUT Name:	Sport Bluetooth earphones
Equipment Under Test (EUT):
Address of Factory:	Shangou Industrial Park GongJiang Town,Yudu County Ganzhou City Jiang xi 342300 China
Factory:	Minami Acoustics Limited
Address of Manufacturer:	4 Boulevard de Mons 59650 Villeneuve D'ascq FRANCE
Manufacturer:	DECATHLON SA
Address of Applicant:	2415 3rd Street, Suite 231 San Francisco California United States 94107
Applicant:	DECATHLON USA LLC
Application No.:	SZEM1911020187CR

* In the configuration tested, the EUT complied with the standards specified above.

Keny. XN

Keny Xu EMC Laboratory Manager



Unless otherwise agreed in writing, this document is issued by the Company subject to its General Conditions of Service printed overleaf, available on request or accessible at http://www.sgs.com/en/Terms-and-Conditions.aspx and, for electronic format documents, subject to Terms and Conditions for Electronic Documents at http://www.sgs.com/en/Terms-and-Conditions/Terms-e-Document.aspx. Attention is drawn to the limitation on ilability, indemnification and jurisdiction issues defined therein. Any holder of this document is advised that information contained hereon reflects the Company's findings at the time of its intervention only and within the limits of Client's instructions, if any. The Company's sole responsibility is to its Client and this document does not excensing all their rights and obligations under the transaction documents. This document is unlawful and offenders may be prosecuted to the fullest extent of the law. Unless otherwise stated the results shown in this test report refer only to the sample(s) isset and such sample(s) are retained for 30 days only. Attention: To check the authenticity of testing inspection report & certificate, please contact us at telephone: (86-755) 8307 1443, or email: CN. Doccheck@ss.com



Report No.: SZEM191102018701 Page: 2 of 88

Revision Record						
Version	Chapter	Date	Modifier	Remark		
01		2019-12-17		Original		

Authorized for issue by:		
	1 Long Ulu	
	Harry Wu /Project Engineer	
	Evic Fu	
	Eric Fu /Reviewer	



Unless otherwise agreed in writing, this document is issued by the Company subject to its General Conditions of Service printed overleaf, available on request or accessible at http://www.sgs.com/en/Terms-and-Conditions.aspx and, for electronic format documents, subject to Terms and Conditions for Electronic Documents at http://www.sgs.com/en/Terms-and-Conditions/Terms-e-Documents. Attention is drawn to the limitation of liability, indemnification and jurisdiction issues defined therein. Any holder of this document is advised that information contained hereon reflects the Company's findings at the time of its intervention only and within the limits of Client's instructions, if any. The Company's sole responsibility is to its Client and this document does not excorate parties to a transaction from exercising all their rights and obligations under the transaction documents. This document is unlawful and offenders may be prosecuted to the fullest extent of the law. Unless otherwise stated the results shown in this test report refer only to the sample(s) test he auth and sole approves on the sample(s) test report access the subsection report & certificate, please contact us at telephone (86-765) 8307 1443, or email: (M. Doccheck@ess.com)



Report No.: SZEM191102018701 Page: 3 of 88

2 Test Summary

Radio Spectrum Technical Requirement					
Item	Standard	Method	Requirement	Result	
Antenna Requirement	47 CFR Part 15, Subpart C 15.247	N/A	47 CFR Part 15, Subpart C 15.203 & 15.247(b)(4)	Pass	
Other requirements Frequency Hopping Spread Spectrum System Hopping Sequence	47 CFR Part 15, Subpart C 15.247	N/A	47 CFR Part 15, Subpart C 15.247(a)(1),(g),(h)	Pass	

Radio Spectrum Matter Part					
Item	Standard	Method	Requirement	Result	
Conducted Emissions at AC Power Line (150kHz-30MHz)	47 CFR Part 15, Subpart C 15.247	ANSI C63.10 (2013) Section 6.2	47 CFR Part 15, Subpart C 15.207	Pass	
Conducted Peak	47 CFR Part 15,	ANSI C63.10 (2013)	47 CFR Part 15, Subpart	Pass	
Output Power	Subpart C 15.247	Section 7.8.5	C 15.247(b)(1)		
20dB Bandwidth	47 CFR Part 15, Subpart C 15.247	ANSI C63.10 (2013) Section 7.8.7	47 CFR Part 15, Subpart C 15.247(a)(1)	Pass	
Carrier Frequencies	47 CFR Part 15,	ANSI C63.10 (2013)	47 CFR Part 15, Subpart	Pass	
Separation	Subpart C 15.247	Section 7.8.2	C 15.247a(1)		
Hopping Channel	47 CFR Part 15,	ANSI C63.10 (2013)	47 CFR Part 15, Subpart	Pass	
Number	Subpart C 15.247	Section 7.8.3	C 15.247a(1)(iii)		
Dwell Time	47 CFR Part 15, Subpart C 15.247	ANSI C63.10 (2013) Section 7.8.4	47 CFR Part 15, Subpart C 15.247a(1)(iii)	Pass	
Conducted Band	47 CFR Part 15,	ANSI C63.10 (2013)	47 CFR Part 15, Subpart	Pass	
Edges Measurement	Subpart C 15.247	Section 7.8.6	C 15.247(d)		
Conducted Spurious	47 CFR Part 15,	ANSI C63.10 (2013)	47 CFR Part 15, Subpart	Pass	
Emissions	Subpart C 15.247	Section 7.8.8	C 15.247(d)		
Radiated Emissions which fall in the restricted bands	47 CFR Part 15, Subpart C 15.247	ANSI C63.10 (2013) Section 6.10.5	47 CFR Part 15, Subpart C 15.205 & 15.209	Pass	
Radiated Spurious	47 CFR Part 15,	ANSI C63.10 (2013)	47 CFR Part 15, Subpart	Pass	
Emissions	Subpart C 15.247	Section 6.4,6.5,6.6	C 15.205 & 15.209		



Unless otherwise agreed in writing, this document is issued by the Company subject to its General Conditions of Service printed overleaf, available on request or accessible at http://www.sgs.com/en/Terms-and-Conditions.aspx and, for electronic format documents, subject to Terms and Conditions for Electronic Documents at http://www.sgs.com/en/Terms-and-Conditions/Terms-e-Document.aspx. Attention is drawn to the limitation of liability, indemnification and jurisdiction issues defined therein. Any holder of this document is advised that information contained hereon reflects the Company's findings at the time of its intervention only and within the limits of Client's instructions, if any. The Company's sole responsibility is to its Client and this document does not exconerate parties to a transaction from exercising all their rights and obligations under the transaction documents. This document cannot be reproduced except in full, without prior written approval of the Company. Any unauthorized alteration, forgery or falsification on the content or appearance of this document is unlawful and offenders may be prosecuted to the fullest extent of the law. Unless otherwise stated the results shown in this test report refor only to the sample(s) tested and such sample(s) are retained for 30 days on). Attention. To check the authenticity of tasting inspection report & certificate, please contact us at telephone; (86-765) 8307 1443, or email: **CN.Docchedwass.com**



Report No.: SZEM191102018701 Page: 4 of 88

3 Contents

	F	Page
1	COVER PAGE	1
•		•
2	TEST SUMMARY	3
3	CONTENTS	4
4	GENERAL INFORMATION	6
	4.1 DETAILS OF E.U.T	
	4.2 DESCRIPTION OF SUPPORT UNITS	
	4.3 MEASUREMENT UNCERTAINTY	
	4.4 TEST LOCATION	
	4.5 TEST FACILITY	
	4.6 DEVIATION FROM STANDARDS	
	4.7 ABNORMALITIES FROM STANDARD CONDITIONS	/
5	EQUIPMENT LIST	8
6	RADIO SPECTRUM TECHNICAL REQUIREMENT	13
	6.1 ANTENNA REQUIREMENT	13
	6.1.1 Test Requirement:	
	6.1.2 Conclusion	
	6.2 OTHER REQUIREMENTS FREQUENCY HOPPING SPREAD SPECTRUM SYSTEM HOPPING SEQUENCE	
	6.2.1 Test Requirement:	14
	6.2.2 Conclusion	14
7	RADIO SPECTRUM MATTER TEST RESULTS	16
	7.1 CONDUCTED EMISSIONS AT AC POWER LINE (150KHz-30MHz)	16
	7.1.1 E.U.T. Operation	
	7.1.2 Test Setup Diagram	
	7.1.3 Measurement Procedure and Data	
	7.2 CONDUCTED PEAK OUTPUT POWER	
	7.2.1 E.U.T. Operation	
	7.2.2 Test Setup Diagram	
	7.2.3 Measurement Procedure and Data	
	7.3 20dB Bandwidth	22
	7.3.1 E.U.T. Operation	22
	7.3.2 Test Setup Diagram	22
	7.3.3 Measurement Procedure and Data	22
	7.4 CARRIER FREQUENCIES SEPARATION	23
	7.4.1 E.U.T. Operation	
	7.4.2 Test Setup Diagram	
	7.4.3 Measurement Procedure and Data	
	7.5 HOPPING CHANNEL NUMBER	
	7.5.1 E.U.T. Operation	
	7.5.2 Test Setup Diagram	
	7.5.3 Measurement Procedure and Data	
	7.6 DWELL TIME	25
	Unless otherwise agreed in writing, this document is issued by the Company subject to its General Conditions of Service printed	



Unless otherwise agreed in writing, this document is issued by the Company subject to its General Conditions of Service printed overleaf, available on request or accessible at http://www.sgs.com/en/Terms-and-Conditions.aspx and, for electronic format documents, subject to Terms and Conditions for Electronic Documents at http://www.sgs.com/en/Terms-and-Conditions/Terms-e-Document.aspx. Attention is drawn to the limitation of liability, indemnification and jurisdiction issues defined therein. Any holder of this document is advised that information contained hereon reflects the Company's findings at the time of its intervention only and within the limits of Client's instructions, if any. The Company's sole responsibility is to its Client and this document does not exonerate parties to a transaction from exercising all their rights and obligations under the transaction documents. This document cannot be reproduced except in full, without prior written approval of the Company. Any unauthorized alteration, forgery or falsification of the content or appearance of this document is unlawful and offenders may be prosecuted to the fullest extent of the law. Unless otherwise stated the results shown in this test report refer only to the sample(s) tested and such sample(s) are retained for 30 days only. Attention: To check the authenticity of testing inspection report & certificate, please contact us at telephone: (8E-755) 8307 1443, or email: <u>CLN.poccheck@ess.com</u>



Report No.: SZEM191102018701 Page: 5 of 88

	7.6.1	E.U.T. Operation	26
	7.6.2		
	7.6.3	3 Measurement Procedure and Data	26
	7.7	CONDUCTED BAND EDGES MEASUREMENT	27
	7.7.1	E.U.T. Operation	
	7.7.2	2 Test Setup Diagram	28
	7.7.3	3 Measurement Procedure and Data	28
	7.8	CONDUCTED SPURIOUS EMISSIONS	29
	7.8.1	E.U.T. Operation	
	7.8.2	· · · · · · · · · · · · · · · · · · ·	
	7.8.3	3 Measurement Procedure and Data	
	7.9	RADIATED EMISSIONS WHICH FALL IN THE RESTRICTED BANDS	31
	7.9.1	E.U.T. Operation	32
	7.9.2		
	7.9.3		
	7.10	RADIATED SPURIOUS EMISSIONS	
	7.10	.1 E.U.T. Operation	
	7.10		
	7.10	.3 Measurement Procedure and Data	40
8	PHO	TOGRAPHS	49
	8.1	TEST SETUP	49
	8.2	EUT CONSTRUCTIONAL DETAILS (EUT PHOTOS)	
9	APP	ENDIX	50
	9.1	Appendix 15.247	50-88



Unless otherwise agreed in writing, this document is issued by the Company subject to its General Conditions of Service printed overleaf, available on request or accessible at http://www.sgs.com/en/Terms-and-Conditions.aspx and, for electronic format documents, subject to Terms and Conditions for Electronic Documents at http://www.sgs.com/en/Terms-and-Conditions/Terms-e-Documents. Attention is drawn to the limitation of liability, indemnification and jurisdiction issues defined therein. Any holder of this document is advised that information contained hereon reflects the Company's findings at the time of its intervention only and within the limits of Client's instructions, if any. The Company's sole responsibility is to its Client and this document does not excorate parties to a transaction from exercising all their rights and obligations under the transaction documents. This document is unlawful and offenders may be prosecuted to the fullest extent of the law. Unless otherwise stated the results shown in this test report refer only to the sample(s) test he auth and sole approves on the sample(s) test report access the subsection report & certificate, please contact us at telephone (86-765) 8307 1443, or email: (M. Doccheck@ess.com)



Report No.: SZEM191102018701 Page: 6 of 88

4 General Information

4.1 Details of E.U.T.

Power Supply:	DC3.7V Rechargeable Battery which can be charged by Micro USB port
Operation Frequency:	2402MHz to 2480MHz
Bluetooth Version:	V5.0
Spectrum Spread Technology:	Frequency Hopping Spread Spectrum(FHSS)
Modulation Type:	GFSK, π/4DQPSK, 8DPSK
Number of Channels:	79
Channel Spacing:	1MHz
Antenna Type:	Integral Antenna
Antenna Gain:	-2dBi

4.2 Description of Support Units

Description	Manufacturer	Model No.	Serial No.
Adapter	Apple	A1357 W010A051	REF. No.SEA0500

4.3 Measurement Uncertainty

No.	Item	Measurement Uncertainty	
1	Radio Frequency	± 7.25 x 10 ⁻⁸	
2	Duty cycle	± 0.37%	
3	Occupied Bandwidth	± 3%	
4	Conduction emission	± 3.0dB (150kHz to 30MHz)	
5	RF conducted power	± 0.75dB	
6	RF power density	± 2.84dB	
7	Conducted Spurious emissions	± 0.75dB	
0	DE Dedicted neuror	± 4.5dB (Below 1GHz)	
8	RF Radiated power	± 4.8dB (Above 1GHz)	
9	Dedicted Courieus emission test	± 4.5dB (Below 1GHz)	
9	Radiated Spurious emission test	± 4.8dB (Above 1GHz)	
10	Temperature test	± 1°C	
11	Humidity test	± 3%	
12	Supply voltages	± 1.5%	
13	Time	± 3%	



Unless otherwise agreed in writing, this document is issued by the Company subject to its General Conditions of Service printed overleaf, available on request or accessible at http://www.sgs.com/en/Terms-and-Conditions.aspx and, for electronic format documents, subject to Terms and Conditions for Electronic Documents at http://www.sgs.com/en/Terms-and-Conditions/Terms-e-Document.aspx. Attention is drawn to the limitation of liability, indemnification and jurisdiction issues defined therein. Any holder of this document is advised that information contained hereon reflects the Company's findings at the time of its intervention only and within the limits of Client's instructions, if any. The Company's sole responsibility is to its Client and this document does not exconerate parties to a transaction from exercising all their rights and obligations under the transaction documents. This document cannot be reproduced except in full, without prior written approval of the Company. Any unauthorized alteration, forgery or faisification on the content or appearance of this document is unlawful and offenders may be prosecuted to the fullest extent of the law. Unless otherwise stated the results shown in this test report refor only to the sample(s) tested and such sample(s) are retained for 30 days on). Attention. To check the authenticity of tasting inspection report & certificate, please contact us at telephone; (86-765) 8307 1443, or email: CN. Doccheck@exs.com



Report No.: SZEM191102018701 Page: 7 of 88

4.4 Test Location

All tests were performed at:

SGS-CSTC Standards Technical Services Co., Ltd., Shenzhen Branch

No. 1 Workshop, M-10, Middle Section, Science & Technology Park, Shenzhen, Guangdong, China. 518057.

Tel: +86 755 2601 2053 Fax: +86 755 2671 0594 No tests were sub-contracted.

4.5 Test Facility

The test facility is recognized, certified, or accredited by the following organizations:

A2LA (Certificate No. 3816.01)

SGS-CSTC Standards Technical Services Co., Ltd., Shenzhen EMC Laboratory is accredited by the American Association for Laboratory Accreditation(A2LA). Certificate No. 3816.01.

• VCCI

The 3m Fully-anechoic chamber for above 1GHz, 10m Semi-anechoic chamber for below 1GHz, Shielded Room for Mains Port Conducted Interference Measurement and Telecommunication Port Conducted Interference Measurement of SGS-CSTC Standards Technical Services Co., Ltd. have been registered in accordance with the Regulations for Voluntary Control Measures with Registration No.: G-20026, R-14188, C-12383 and T-11153 respectively.

• FCC – Designation Number: CN1178

SGS-CSTC Standards Technical Services Co., Ltd., Shenzhen EMC Laboratory has been recognized as an accredited testing laboratory.

Designation Number: CN1178. Test Firm Registration Number: 406779.

• Innovation, Science and Economic Development Canada

SGS-CSTC Standards Technical Services Co., Ltd., Shenzhen EMC Laboratory has been recognized by ISED as an accredited testing laboratory.

CAB identifier: CN0006.

IC#: 4620C.

4.6 Deviation from Standards

None

4.7 Abnormalities from Standard Conditions

None



Unless otherwise agreed in writing, this document is issued by the Company subject to its General Conditions of Service printed overleaf, available on request or accessible at <u>http://www.sgs.com/en/Terms-and-Conditions.sapx</u> and, for electronic format documents, subject to Terms and Conditions for Electronic Documents at <u>http://www.sgs.com/en/Terms-and-Conditions.sapx</u> and, for electronic format documents, Attention is drawn to the limitation of liability, indemnification and jurisdiction issues defined therein. Any holder of this document is advised that information contained hereon reflects the Company's findings at the time of its intervention only and within the limits of Client's instructions, if any. The Company's sole responsibility is to its Client and this document does not exonerate parties to a transaction from exercising all their rights and obligations under the transaction document. Sind document cannot be reproduced except in full, without prior written approval of the Company. Any unauthorized alteration, forgery or falsification of the content or appearance of this document is stated the results shown in this test report refer only to the sample(s) tested and such sample(s) are retained for 30 days only. Attention To be beek the authenticity of testing inspection report & certificate, please contact us at telephone (8E-755) 6307 1443,



Report No.: SZEM191102018701 Page: 8 of 88

Equipment List 5

Conducted Emissions at AC Power Line (150kHz-30MHz)					
Equipment	Manufacturer	Model No	Inventory No	Cal Date	Cal Due Date
Shielding Room	ZhongYu Electron	GB-88	SEM001-06	2019-06-13	2022-06-12
Measurement Software	AUDIX	e3 V8.2014-6- 27	N/A	N/A	N/A
Coaxial Cable	SGS	N/A	SEM024-01	2019-07-11	2020-07-10
LISN	Rohde & Schwarz	ENV216	SEM007-01	2019-09-24	2020-09-23
LISN	ETS-LINDGREN	3816/2	SEM007-02	2019-04-01	2020-03-31
EMI Test Receiver	Rohde & Schwarz	ESCI	SEM004-02	2019-04-01	2020-03-31

Conducted Peak Output Power					
Equipment	Manufacturer	Model No	Inventory No	Cal Date	Cal Due Date
Shielding Room	SAEMC	MSR733	SEM001-09	2019-06-13	2022-06-12
DC Power Supply	Zhao Xin	KXN-6020D	SEM011-08	2019-09-24	2020-09-23
Spectrum Analyzer	Rohde & Schwarz	FSP	SEM004-06	2019-09-24	2020-09-23
Measurement Software	JS Tonscend	JS1120-2 BT/WIFI V2.	N/A	N/A	N/A
Coaxial Cable	SGS	N/A	SEM031-02	2019-07-11	2020-07-10
Attenuator	Weinschel Associates	WA41	SEM021-09	N/A	N/A
Signal Generator	KEYSIGHT	N5173B	SEM006-05	2019-09-24	2020-09-23
Power Meter	Rohde & Schwarz	NRVS	SEM014-02	2019-09-24	2020-09-23
Electric and Magnetic Field Analyzer	Narda	NBM- 550/EHP-50F	EMC2143	2018-02-07	2020-02-06
Electric Field Probe (100KHz-3GHz)	WANDEL & GOLTERMANN	EMR-20	EMC0907	2019-05-21	2020-05-20
EMF Tester	Narda	ELT-400	SZE039-4	2019-07-08	2020-07-07

20dB Bandwidth					
Equipment	Manufacturer	Model No	Inventory No	Cal Date	Cal Due Date
Shielding Room	SAEMC	MSR733	SEM001-09	2019-06-13	2022-06-12
DC Power Supply	Zhao Xin	KXN-6020D	SEM011-08	2019-09-24	2020-09-23
Spectrum Analyzer	Rohde & Schwarz	FSP	SEM004-06	2019-09-24	2020-09-23
Measurement Software	JS Tonscend	JS1120-2 BT/WIFI V2.	N/A	N/A	N/A
Coaxial Cable	SGS	N/A	SEM031-02	2019-07-11	2020-07-10
Attenuator	Weinschel Associates	WA41	SEM021-09	N/A	N/A
Signal Generator	KEYSIGHT	N5173B	SEM006-05	2019-09-24	2020-09-23
Power Meter	Rohde & Schwarz	NRVS	SEM014-02	2019-09-24	2020-09-23
Electric and Magnetic Field Analyzer	Narda	NBM- 550/EHP-50F	EMC2143	2018-02-07	2020-02-06



Unless otherwise agreed in writing, this document is issued by the Company subject to its General Conditions of Service printed overleaf, available on request or accessible at http://www.sgs.com/en/Terms-and-Conditions.aspx and, for electronic Documents, subject to Terms and Conditions/Terms-en-Documents at http://www.sgs.com/en/Terms-and-Conditions/Terms-en-Documents.spx. Attention is drawn to the limitation of liability, indemnification and jurisdiction issues defined therein. Any holder of this document is advised that information contained hereon reflects the Company's findings at the time of its intervention only and within the limits of Client's instructions, if any. The Company's sole responsibility is to its Client and this document does not exconsite parties to a transaction from exercising all their rights and obligations under the transaction documents. This document is unlawful and offenders may be prosecuted to the fullest extent of the law. Unless otherwise stated the results shown in this test report refer only to the sample(s) isset and such sample(s) are retained for 30 days only. Attention: To check the authenticity of testing inspection report & certificate, please contact us at telephone. (86-765) 8307 1443, or email: (M.Doccheck@ess.com")

No.1 Workshop, M-10, Middle Section, Science & Technology Park, Shenzhen, China 518057 t (86–755) 26012053 f (86–755) 26710594 www.sgsgroup.com.cn 中国·深圳·科技园中区M-10栋一号厂房 邮编: 518057 t (86-755) 26012053 f (86-755) 26710594

sas.china@sas.com

Member of the SGS Group (SGS SA)



Report No.: SZEM191102018701 Page: 9 of 88

Electric Field Probe (100KHz-3GHz)	WANDEL & GOLTERMANN	EMR-20	EMC0907	2019-05-21	2020-05-20
EMF Tester	Narda	ELT-400	SZE039-4	2019-07-08	2020-07-07

Carrier Frequencies Separation							
Equipment	Manufacturer	Model No	Inventory No	Cal Date	Cal Due Date		
Shielding Room	SAEMC	MSR733	SEM001-09	2019-06-13	2022-06-12		
DC Power Supply	Zhao Xin	KXN-6020D	SEM011-08	2019-09-24	2020-09-23		
Spectrum Analyzer	Rohde & Schwarz	FSP	SEM004-06	2019-09-24	2020-09-23		
Measurement Software	JS Tonscend	JS1120-2 BT/WIFI V2.	N/A	N/A	N/A		
Coaxial Cable	SGS	N/A	SEM031-02	2019-07-11	2020-07-10		
Attenuator	Weinschel Associates	WA41	SEM021-09	N/A	N/A		
Signal Generator	KEYSIGHT	N5173B	SEM006-05	2019-09-24	2020-09-23		
Power Meter	Rohde & Schwarz	NRVS	SEM014-02	2019-09-24	2020-09-23		
Electric and Magnetic Field Analyzer	Narda	NBM- 550/EHP-50F	EMC2143	2018-02-07	2020-02-06		
Electric Field Probe (100KHz-3GHz)	WANDEL & GOLTERMANN	EMR-20	EMC0907	2019-05-21	2020-05-20		
EMF Tester	Narda	ELT-400	SZE039-4	2019-07-08	2020-07-07		

Hopping Channel Number							
Equipment	Manufacturer	Model No	Inventory No	Cal Date	Cal Due Date		
Shielding Room	SAEMC	MSR733	SEM001-09	2019-06-13	2022-06-12		
DC Power Supply	Zhao Xin	KXN-6020D	SEM011-08	2019-09-24	2020-09-23		
Spectrum Analyzer	Rohde & Schwarz	FSP	SEM004-06	2019-09-24	2020-09-23		
Measurement Software	JS Tonscend	JS1120-2 BT/WIFI V2.	N/A	N/A	N/A		
Coaxial Cable	SGS	N/A	SEM031-02	2019-07-11	2020-07-10		
Attenuator	Weinschel Associates	WA41	SEM021-09	N/A	N/A		
Signal Generator	KEYSIGHT	N5173B	SEM006-05	2019-09-24	2020-09-23		
Power Meter	Rohde & Schwarz	NRVS	SEM014-02	2019-09-24	2020-09-23		
Electric and Magnetic Field Analyzer	Narda	NBM- 550/EHP-50F	EMC2143	2018-02-07	2020-02-06		
Electric Field Probe	WANDEL &	EMR-20	EMC0907	2019-05-21	2020-05-20		
(100KHz-3GHz)	GOLTERMANN		EIVIC0907	2019-05-21	2020-05-20		
EMF Tester	Narda	ELT-400	SZE039-4	2019-07-08	2020-07-07		

Dwell Time					
Equipment	Manufacturer	Model No	Inventory No	Cal Date	Cal Due Date
Shielding Room	SAEMC	MSR733	SEM001-09	2019-06-13	2022-06-12
DC Power Supply	Zhao Xin	KXN-6020D	SEM011-08	2019-09-24	2020-09-23



Unless otherwise agreed in writing, this document is issued by the Company subject to its General Conditions of Service printed overleaf, available on request or accessible at http://www.sgs.com/en/Terms-and-Conditions.aspx and, for electronic format documents, subject to Terms and Conditions for Electronic Documents at http://www.sgs.com/en/Terms-and-Conditions/Terms-en-Document.aspx. Attention is drawn to the limitation on liability, indemnification and jurisdiction issues defined therein. Any holder of this document is advised that information contained hereon reflects the Company's findings at the time of its intervention only and within the limits of Cilent's instructions, if any. The Company's sole responsibility is to its Cilent and this document does not exconcrate parties to a transaction from exercising all their rights and obligations under the transaction documents. This document is unlawful and offenders may be prosecuted to the tallest extent of the law. Unless otherwise stated the results shown in this test report refer only to the sample(s) itseld and such sample(s) are related for 30 days only. Attention to check the authenticity of testing inspection report a certificate, please contact us at telephone: (86-755) 8307 1443, or email: OA. Doccheck@sus.com

栋一号厂房 邮编: 518057 t (86-755) 26012053 f (86-755) 26710594 sgs.china@sgs.com

Member of the SGS Group (SGS SA)



Report No.: SZEM191102018701 Page: 10 of 88

Spectrum Analyzer	Rohde & Schwarz	FSP	SEM004-06	2019-09-24	2020-09-23
Measurement Software	JS Tonscend	JS1120-2 BT/WIFI V2.	N/A	N/A	N/A
Coaxial Cable	SGS	N/A	SEM031-02	2019-07-11	2020-07-10
Attenuator	Weinschel Associates	WA41	SEM021-09	N/A	N/A
Signal Generator	KEYSIGHT	N5173B	SEM006-05	2019-09-24	2020-09-23
Power Meter	Rohde & Schwarz	NRVS	SEM014-02	2019-09-24	2020-09-23
Electric and Magnetic Field Analyzer	Narda	NBM- 550/EHP-50F	EMC2143	2018-02-07	2020-02-06
Electric Field Probe (100KHz-3GHz)	WANDEL & GOLTERMANN	EMR-20	EMC0907	2019-05-21	2020-05-20
EMF Tester	Narda	ELT-400	SZE039-4	2019-07-08	2020-07-07

Conducted Band Edges Measurement							
Equipment	Manufacturer	Model No	Inventory No	Cal Date	Cal Due Date		
Shielding Room	SAEMC	MSR733	SEM001-09	2019-06-13	2022-06-12		
DC Power Supply	Zhao Xin	KXN-6020D	SEM011-08	2019-09-24	2020-09-23		
Spectrum Analyzer	Rohde & Schwarz	FSP	SEM004-06	2019-09-24	2020-09-23		
Measurement Software	JS Tonscend	JS1120-2 BT/WIFI V2.	N/A	N/A	N/A		
Coaxial Cable	SGS	N/A	SEM031-02	2019-07-11	2020-07-10		
Attenuator	Weinschel Associates	WA41	SEM021-09	N/A	N/A		
Signal Generator	KEYSIGHT	N5173B	SEM006-05	2019-09-24	2020-09-23		
Power Meter	Rohde & Schwarz	NRVS	SEM014-02	2019-09-24	2020-09-23		
Electric and Magnetic Field Analyzer	Narda	NBM- 550/EHP-50F	EMC2143	2018-02-07	2020-02-06		
Electric Field Probe (100KHz-3GHz)	WANDEL & GOLTERMANN	EMR-20	EMC0907	2019-05-21	2020-05-20		
EMF Tester	Narda	ELT-400	SZE039-4	2019-07-08	2020-07-07		

Conducted Spurious Emissions								
Equipment	Manufacturer	Model No	Inventory No	Cal Date	Cal Due Date			
Shielding Room	SAEMC	MSR733	SEM001-09	2019-06-13	2022-06-12			
DC Power Supply	Zhao Xin	KXN-6020D	SEM011-08	2019-09-24	2020-09-23			
Spectrum Analyzer	Rohde & Schwarz	FSP	SEM004-06	2019-09-24	2020-09-23			
Measurement Software	JS Tonscend	JS1120-2 BT/WIFI V2.	N/A	N/A	N/A			
Coaxial Cable	SGS	N/A	SEM031-02	2019-07-11	2020-07-10			
Attenuator	Weinschel Associates	WA41	SEM021-09	N/A	N/A			
Signal Generator	KEYSIGHT	N5173B	SEM006-05	2019-09-24	2020-09-23			
Power Meter	Rohde & Schwarz	NRVS	SEM014-02	2019-09-24	2020-09-23			



Unless otherwise agreed in writing, this document is issued by the Company subject to its General Conditions of Service printed overleaf, available on request or accessible at http://www.sgs.com/en/Terms-and-Conditions.aspx and, for electronic format documents, subject to Terms and Conditions for Electronic Documents at http://www.sgs.com/en/Terms-and-Conditions/Terms-e-Documents. Attention is drawn to the limitation of liability, indemnification and jurisdiction issues defined therein. Any holder of this document is advised that information contained hereon reflects the Company's findings at the time of its intervention only and within the limits of Client's instructions, if any. The Company's sole responsibility is to its Client and this document does not excorate parties to a transaction from exercising all their rights and obligations under the transaction documents. This document is unlawful and offenders may be prosecuted to the fullest extent of the law. Unless otherwise stated the results shown in this test report refer only to the sample(s) test he auth and sole approves on the sample(s) test report of a sole as an is stated at a telephone (86-765) 8307 1443, or email: CM. Doccheck@egs.com



Report No.: SZEM191102018701 Page: 11 of 88

Electric and Magnetic Field Analyzer	Narda	NBM- 550/EHP-50F	EMC2143	2018-02-07	2020-02-06
Electric Field Probe (100KHz-3GHz)	WANDEL & GOLTERMANN	EMR-20	EMC0907	2019-05-21	2020-05-20
EMF Tester	Narda	ELT-400	SZE039-4	2019-07-08	2020-07-07

Radiated Emissions which fall in the restricted bands							
Equipment	Manufacturer	Model No	Inventory No	Cal Date	Cal Due Date		
3m Semi-Anechoic Chamber	AUDIX	N/A	SEM001-02	2018-03-13	2021-03-12		
Measurement Software	AUDIX	e3 V8.2014-6- 27	N/A	N/A	N/A		
Coaxial Cable	SGS	N/A	SEM026-01	2019-07-11	2020-07-10		
EXA Spectrum Analyzer	AgilentTechnologies Inc	N9010A	SEM004-12	2019-04-12	2020-04-11		
Horn Antenna (1-18GHz)	Rohde & Schwarz	HF907	SEM003-07	2018-04-13	2021-04-12		
Horn Antenna (15GHz-40GHz)	Schwarzbeck	BBHA 9170	SEM003-15	2017-10-17	2020-10-16		
Pre-Amplifier (0.1-26.5GHz)	Compliance Directions Systems Inc.	PAP-0126	SEM004-11	2019-09-24	2020-09-23		
Pre-amplifier (18-26GHz)	Rohde & Schwarz	CH14-H052	SEM005-17	2019-04-01	2020-03-31		
Pre-amplifier (26GHz-40GHz)	Compliance Directions Systems Inc.	PAP-2640-50	SEM005-08	2019-04-01	2020-03-31		
DC Power Supply	Zhao Xin	KXN-6020D	SEM011-08	2019-09-24	2020-09-23		
Active Loop Antenna	ETS-Lindgren	6502	SEM003-08	2017-08-22	2020-08-21		

Radiated Spurious Emissions								
Equipment	Manufacturer	Model No	Inventory No	Cal Date	Cal Due Date			
3m Semi-Anechoic Chamber	AUDIX	N/A	SEM001-02	2018-03-13	2021-03-12			
Measurement Software	AUDIX	e3 V8.2014-6- 27	N/A	N/A	N/A			
Coaxial Cable	SGS	N/A	SEM026-01	2019-07-11	2020-07-10			
EXA Spectrum Analyzer	AgilentTechnologies Inc	N9010A	SEM004-12	2019-04-12	2020-04-11			
Horn Antenna (1-18GHz)	Rohde & Schwarz	HF907	SEM003-07	2018-04-13	2021-04-12			
Horn Antenna (15GHz-40GHz)	Schwarzbeck	BBHA 9170	SEM003-15	2017-10-17	2020-10-16			



Unless otherwise agreed in writing, this document is issued by the Company subject to its General Conditions of Service printed overleaf, available on request or accessible at http://www.gs.com/en/Terms-and-Conditions.aspx and, for electronic format documents, subject to Terms and Conditions for Electronic Documents at http://www.gs.com/en/Terms-and-Conditions/Terms-e-Document.aspx. Attention is drawn to the limitation of liability, indemnification and jurisdiction issues defined therein. Any holder of this document is advised that information contained hereon reflects the Company's findings at the time of its intervention only and within the limits of Client's instructions, if any. The Company's older responsibility is to its Client and this document does not exonerate pariles to a transaction from exercising all their rights and obligations under the transaction documents. This document be reproduced except in full, without prior written approval of the Company. Any unauthorized alteration, forgery or falsification of the content or appearance of this document is uniawful and offenders may be prosecuted to the fullest extent of the law. Unless otherwise stated the results shown in this lest report refer only to the sample(s) lested and such sample(s) are relatined for 30 days only. Attention: To check the authenticity of testing imspection report a certificate, please contact us at stleppine: (60-755) 8307 1443, or email: (0.1) Deccheck@ess.com

No.1 Workshop, M-10, Middle Section, Science & Technology Park, Shenzhen, China 518057 t (86–755) 26012053 f (86–755) 26710594 www.sgsgroup.com.cn 中国 • 深圳 • 科技园中区M-10栋一号厂房 邮编: 518057 t (86–755) 26012053 f (86–755) 26710594 sgs.com

Member of the SGS Group (SGS SA)



Report No.: SZEM191102018701 Page: 12 of 88

Pre-Amplifier (0.1-26.5GHz)	Compliance Directions Systems Inc.	PAP-0126	SEM004-11	2019-09-24	2020-09-23
Pre-amplifier (18-26GHz)	Rohde & Schwarz	CH14-H052	SEM005-17	2019-04-01	2020-03-31
Pre-amplifier (26GHz-40GHz)	Compliance Directions Systems Inc.	PAP-2640-50	SEM005-08	2019-04-01	2020-03-31
DC Power Supply	Zhao Xin	KXN-6020D	SEM011-08	2019-09-24	2020-09-23
Active Loop Antenna	ETS-Lindgren	6502	SEM003-08	2017-08-22	2020-08-21

RE in Chamber					
Test Equipment	Manufacturer	Model No.	Inventory No.	Cal. Date	Cal. Due date
3m Semi-Anechoic Chamber	ETS-LINDGREN	N/A	SEM001-01	2017-08-05	2020-08-04
MXE EMI Receiver (20Hz-8.4GHz)	Agilent Technologies	N9038A	SEM004-05	2019-09-24	2020-09-23
BiConiLog Antenna (26-3000MHz)	ETS-LINDGREN	3142C	SEM003-01	2017-06-27	2020-06-26
Pre-amplifier (0.1-1300MHz)	Agilent Technologies	8447D	SEM005-01	2019-04-01	2020-03-31
Measurement Software	AUDIX	e3 V8.2014-6- 27	N/A	N/A	N/A
Coaxial Cable	SGS	N/A	SEM025-01	2019-07-11	2020-07-10

General used equipment						
Equipment	Manufacturer	Model No	Inventory No	Cal Date	Cal Due Date	
Humidity/ Temperature Indicator	Shanghai Meteorological Industry Factory	ZJ1-2B	SEM002-03	2019-09-26	2020-09-25	
Humidity/ Temperature Indicator	Shanghai Meteorological Industry Factory	ZJ1-2B	SEM002-04	2019-09-26	2020-09-25	
Humidity/ Temperature Indicator	Mingle	N/A	SEM002-08	2019-09-26	2020-09-25	
Barometer	Changchun Meteorological Industry Factory	DYM3	SEM002-01	2019-04-04	2020-04-03	



Unless otherwise agreed in writing, this document is issued by the Company subject to its General Conditions of Service printed overleaf, available on request or accessible at http://www.sgs.com/en/Terms-and-Conditions.aspx and, for electronic format documents, subject to Terms and Conditions for Electronic Documents at http://www.sgs.com/en/Terms-and-Conditions/Terms-e-Document.aspx. Attention is drawn to the limitation of liability, indemnification and jurisdiction issues defined therein. Any holder of this document is advised that information contained hereon reflects the Company's findings at the time of its intervention only and within the limits of Client's instructions, if any. The Company's sole responsibility is to its Client and this document does not exconerate parties to a transaction from exercising all their rights and obligations under the transaction documents. This document is unlawful and offenders may be prosecuted to the fullest extent of the law. Unless otherwise stated the results shown in this test report refer only to the sample(s) test reation, for 30 days only. Attention is the simple(s) are retained for 30 days only.



Report No.: SZEM191102018701 Page: 13 of 88

6 Radio Spectrum Technical Requirement

6.1 Antenna Requirement

6.1.1 Test Requirement:

47 CFR Part 15, Subpart C 15.203 & 15.247(b)(4)

6.1.2 Conclusion

Standard Requirement:

An intentional radiator shall be designed to ensure that no antenna other than that furnished by the responsible party shall be used with the device. The use of a permanently attached antenna or of an antenna that uses a unique coupling to the intentional radiator, the manufacturer may design the unit so that a broken antenna can be replaced by the user, but the use of a standard antenna jack or electrical connector is prohibited.

15.247(b) (4) requirement:

The conducted output power limit specified in paragraph (b) of this section is based on the use of antennas with directional gains that do not exceed 6 dBi. Except as shown in paragraph (c) of this section, if transmitting antennas of directional gain greater than 6 dBi are used, the conducted output power from the intentional radiator shall be reduced below the stated values in paragraphs (b)(1), (b)(2), and (b)(3) of this section, as appropriate, by the amount in dB that the directional gain of the antenna exceeds 6 dBi.

EUT Antenna:

The antenna is integrated on the main PCB and no consideration of replacement. The best case gain of the antenna is -2dBi.

Antenna location: Refer to Internal photos



Unless otherwise agreed in writing, this document is issued by the Company subject to its General Conditions of Service printed overleaf, available on request or accessible at http://www.sgs.com/en/Terms-and-Conditions.aspx and, for electronic format documents, subject to Terms and Conditions for Electronic Documents at http://www.sgs.com/en/Terms-and-Conditions/Terms-en-Document.aspx. Attention is drawn to the limitation of liability, indemnification and jurisdiction issues defined therein. Any holder of this document is advised that information contained hereon reflects the Company's findings at the time of its intervention only and within the limits of Client's instructions, if any. The Company's sole responsibility is to its Client and this document does not exonerate parties to a transaction from exercising all their rights and obligations under the transaction documents. This document is encoded except in full, without prior written approval of the Company. Any unauthorized alteration, forgery or falsification of the content or appearance of this document is unlawful and offenders may be prosecuted to the fullest extent of the law. Unless otherwise stated the results shown in this test report refer only to the sample(s) tested and such sample(s) are retained for 30 days only. Attention: To check the authenticity of testing inspection report & cartificate, please contact us at telephone. (68-75) 8307 1443,

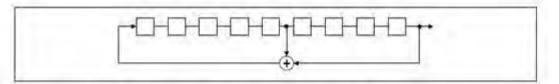


Report No.: SZEM191102018701 Page: 14 of 88

6.2 Other requirements Frequency Hopping Spread Spectrum System Hopping Sequence

6.2.1 Test Requirement:

47 CFR Part 15, Subpart C 15.247(a)(1),(g),(h)



Linear Feedback Shift Register for Generation of the PRBS sequence

An example of Pseudorandom Frequency Hopping Sequence as follow:

20 62 46 77	7 64 8 73	16 75 1

6.2.2 Conclusion

Standard Requirement:

The system shall hop to channel frequencies that are selected at the system hopping rate from a Pseudorandom ordered list of hopping frequencies. Each frequency must be used equally on the average by each transmitter. The system receivers shall have input bandwidths that match the hopping channel bandwidths of their corresponding transmitters and shall shift frequencies in synchronization with the transmitted signals.

Frequency hopping spread spectrum systems are not required to employ all available hopping channels during each transmission. However, the system, consisting of both the transmitter and the receiver, must be designed to comply with all of the regulations in this section should the transmitter be presented with a continuous data (or information) stream. In addition, a system employing short transmission bursts must comply with the definition of a frequency hopping system and must distribute its transmissions over the minimum number of hopping channels specified in this section.

The incorporation of intelligence within a frequency hopping spread spectrum system that permits the system to recognize other users within the spectrum band so that it individually and independently chooses and adapts its hopsets to avoid hopping on occupied channels is permitted. The coordination of frequency hopping systems in any other manner for the express purpose of avoiding the simultaneous occupancy of individual hopping frequencies by multiple transmitters is not permitted.

Compliance for section 15.247(a)(1):

According to Technical Specification, the pseudorandom sequence may be generated in a nine-stage shift register whose 5th and 9th stage outputs are added in a modulo-two addition stage. And the result is fed back to the input of the first stage. The sequence begins with the first ONE of 9 consecutive ONEs; i.e. the shift register is initialized with nine ones.

- > Number of shift register stages: 9
- > Length of pseudo-random sequence: 29 -1 = 511 bits





Report No.: SZEM191102018701 Page: 15 of 88

> Longest sequence of zeros: 8 (non-inverted signal)

Linear Feedback Shift Register for Generation of the PRBS sequence

An example of Pseudorandom Frequency Hopping Sequence as follow:

Each frequency used equally on the average by each transmitter.

According to Technical Specification, the receivers are designed to have input and IF bandwidths that match the hopping channel bandwidths of any transmitters and shift frequencies in synchronization with the transmitted signals.

Compliance for section 15.247(g):

According to Technical Specification, the system transmits the packet with the pseudorandom hopping frequency with a continuous data and the short burst transmission from the Bluetooth system is also transmitted under the frequency hopping system with the pseudorandom hopping frequency system.

Compliance for section 15.247(h):

According to Technical specification, the system incorporates with an adaptive system to detect other user within the spectrum band so that it individually and independently to avoid hopping on the occupied channels.

The system is designed not have the ability to coordinated with other FHSS System in an effort to avoid the simultaneous occupancy of individual hopping frequencies by multiple transmitter.



Unless otherwise agreed in writing, this document is issued by the Company subject to its General Conditions of Service printed overleaf, available on request or accessible at http://www.sgs.com/en/Terms-and-Conditions.aspx and, for electronic format documents, subject to Terms and Conditions for Electronic Documents at http://www.sgs.com/en/Terms-and-Conditions/Terms-e-Document.aspx. Attention is drawn to the limitation of liability, indemnification and jurisdiction issues defined therein. Any holder of this document is advised that information contained hereon reflects the Company's findings at the time of its intervention only and within the limits of Client's instructions, if any. The Company's sole responsibility is to its Client and this document does not exconerate parties to a transaction from exercising all their rights and obligations under the transaction documents. This document is unlawful and offenders may be prosecuted to the fullest extent of the law. Unless otherwise stated the results shown in this test report refer only to the sample(s) tested and such sample(s) are retained for 30 days only. Attention: To check the authenticity of testing inspection report & cartificate, please contact us at telephone; (8E-765) 8307 1443, Attention: To check the authenticity of testing inspection report & cartificate, please contact us at telephone; (8E-765) 8307 1443,



Report No.: SZEM191102018701 Page: 16 of 88

7 Radio Spectrum Matter Test Results

7.1 Conducted Emissions at AC Power Line (150kHz-30MHz)

Test Requirement	47 CFR Part 15, Subpart C 15.207
Test Method:	ANSI C63.10 (2013) Section 6.2
Limit:	

	Conducted limit(dBµV)				
Frequency of emission(MHz)	Quasi-peak	Average			
0.15-0.5	66 to 56*	56 to 46*			
0.5-5	56	46			
5-30	60	50			
*Decreases with the logarithm of the frequency.					



Unless otherwise agreed in writing, this document is issued by the Company subject to its General Conditions of Service printed overleaf, available on request or accessible at http://www.sgs.com/en/Terms-and-Conditions.aspx and, for electronic format documents, subject to Terms and Conditions for Electronic Documents at http://www.sgs.com/en/Terms-and-Conditions/Terms-e-Document.aspx. Attention is drawn to the limitation of liability, indemnification and jurisdiction issues defined therein. Any holder of this document is advised that information contained hereon reflects the Company's findings at the time of its intervention only and within the limits of Client's instructions, if any. The Company's sole responsibility is to its Client and this document does not exconerate parties to a transaction from exercising all their rights and obligations under the transaction documents. This document cannot be reproduced except in full, without prior written approval of the Company. Any unauthorized alteration, forgery or falsification on the content or appearance of this document is unlawful and offenders may be prosecuted to the fullest extent of the law. Unless otherwise stated the results shown in this test report refor only to the sample(s) tested and such sample(s) are retained for 30 days on). Attention. To check the authenticity of tasting inspection report & certificate, please contact us at telephone; (86-765) 8307 1443, or email: **CN.Docchedwass.com**



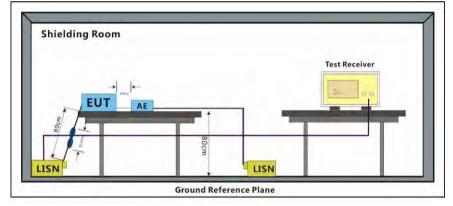
Report No.: SZEM191102018701 Page: 17 of 88

7.1.1 E.U.T. Operation

Operating Environment:

Temperature:	23.5 °C	Humidity:	58.9 % RH	Atmospheric Pressure:	1015	mbar
Pretest these modes to find the worst case:	c:Charge + TX_non-Hop mode_Keep the EUT in charging and continuously transmitting mode with GFSK modulation, $\pi/4DQPSK$ modulation, 8DPSK modulation. All modes have been tested and only the data of worst case is recorded in the report.					
The worst case for final test:	c:Charge + TX_non-Hop mode_Keep the EUT in charging and continuously transmitting mode with GFSK modulation, $\pi/4DQPSK$ modulation, 8DPSK modulation. All modes have been tested and only the data of worst case is recorded in the report.					

7.1.2 Test Setup Diagram



7.1.3 Measurement Procedure and Data

1) The mains terminal disturbance voltage test was conducted in a shielded room.

2) The EUT was connected to AC power source through a LISN 1 (Line Impedance Stabilization Network) which provides a 50ohm/50 μ H + 5ohm linear impedance. The power cables of all other units of the EUT were connected to a second LISN 2, which was bonded to the ground reference plane in the same way as the LISN 1 for the unit being measured. A multiple socket outlet strip was used to connect multiple power cables to a single LISN provided the rating of the LISN was not exceeded.

3) The tabletop EUT was placed upon a non-metallic table 0.8m above the ground reference plane. And for floor-standing arrangement, the EUT was placed on the horizontal ground reference plane,

4) The test was performed with a vertical ground reference plane. The rear of the EUT shall be 0.4 m from the vertical ground reference plane. The vertical ground reference plane was bonded to the horizontal ground reference plane. The LISN 1 was placed 0.8 m from the boundary of the unit under test and bonded to a ground reference plane for LISNs mounted on top of the ground reference plane. This distance was between the closest points of the LISN 1 and the EUT. All other units of the EUT and associated equipment was at least 0.8 m from the LISN 2.

5) In order to find the maximum emission, the relative positions of equipment and all of the interface cables must be changed according to ANSI C63.10 on conducted measurement.

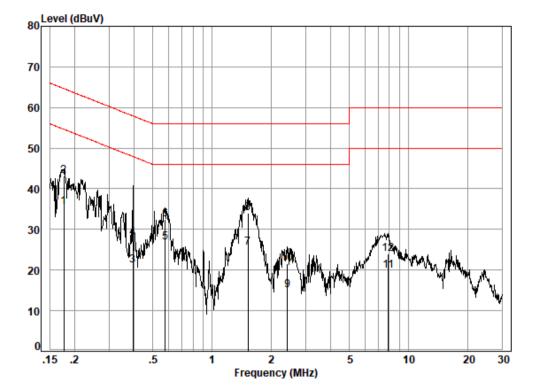
Remark: LISN=Read Level+ Cable Loss+ LISN Factor



Unless otherwise agreed in writing, this document is issued by the Company subject to its General Conditions of Service printed overleaf, available on request or accessible at http://www.sgs.com/en/Terms-and-Conditions.aspx and, for electronic format documents, subject to Terms and Conditions for Electronic Documents at http://www.sgs.com/en/Terms-and-Conditions/Terms-end-Conditions/T



Report No.: SZEM191102018701 Page: 18 of 88



Mode:c; Line:Live Line

Site :	Shielding Room
Condition:	Line
Job No. :	20187CR
Test mode:	c

		Cable	LISN	Read		Limit	0ver	
	Freq	Loss	Factor	Level	Level	Line	Limit	Remark
	MHz	dB	dB	dBuV	dBuV	dBuV	dB	
1	0.18	0.02	9.49	26.03	35.54	54.68	-19.14	Average
2	0.18	0.02	9.49	33.72	43.23	64.68	-21.45	QP
3	0.40	0.05	9.58	11.62	21.25	47.95	-26.70	Average
4	0.40	0.05	9.58	18.29	27.92	57.95	-30.03	QP
5	0.58	0.07	9.61	17.19	26.87	46.00	-19.13	Average
6	0.58	0.07	9.61	22.82	32.50	56.00	-23.50	QP
7	1.53	0.13	9.64	15.83	25.60	46.00	-20.40	Average
8	1.53	0.13	9.64	24.31	34.08	56.00	-21.92	QP
9	2.42	0.16	9.65	5.25	15.06	46.00	-30.94	Average
10	2.42	0.16	9.65	11.74	21.55	56.00	-34.45	QP
11	7.89	0.17	9.74	9.87	19.78	50.00	-30.22	Average
12	7.89	0.17	9.74	13.97	23.88	60.00	-36.12	QP

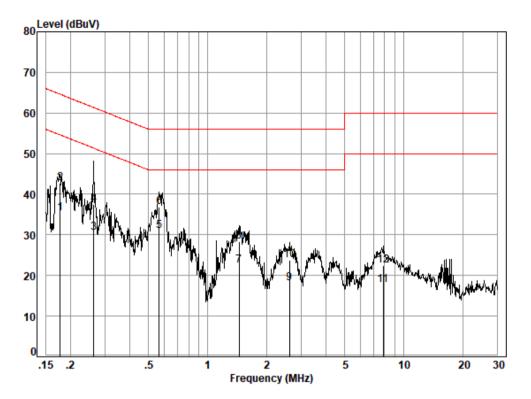


Unless otherwise agreed in writing, this document is issued by the Company subject to its General Conditions of Service printed overleaf, available on request or accessible at http://www.sgs.com/en/Terms-and-Conditions.aspx and, for electronic format documents, subject to therms and Conditions for Electronic Documents at http://www.sgs.com/en/Terms-and-Conditions/Terms-end-terms-end-ter



Report No.: SZEM191102018701 Page: 19 of 88

Mode:c; Line:Neutral Line



Site :	Shielding	Room
Condition:	Neutral	
Job No. :	20187CR	
Test mode:	c	

		Cable	LISN	Read		Limit	0ver	
	Freq	Loss	Factor	Level	Level	Line	Limit	Remark
	MHz	dB	dB	dBuV	dBuV	dBuV	dB	
1	0.18	0.02	9.43	25.88	35.33	54.64	-19.31	Average
2	0.18	0.02	9.43	33.21	42.66	64.64	-21.98	QP
3	0.26	0.03	9.48	21.06	30.57	51.34	-20.77	Average
4	0.26	0.03	9.48	27.90	37.41	61.34	-23.93	QP
5	0.57	0.07	9.59	21.20	30.86	46.00	-15.14	Average
6	0.57	0.07	9.59	27.20	36.86	56.00	-19.14	QP
7	1.45	0.13	9.69	12.66	22.48	46.00	-23.52	Average
8	1.45	0.13	9.69	18.61	28.43	56.00	-27.57	QP
9	2.62	0.16	9.71	8.32	18.19	46.00	-27.81	Average
10	2.62	0.16	9.71	13.80	23.67	56.00	-32.33	QP
11	7.85	0.17	9.83	7.69	17.69	50.00	-32.31	Average
12	7.85	0.17	9.83	12.37	22.37	60.00	-37.63	QP _



Unless otherwise agreed in writing, this document is issued by the Company subject to its General Conditions of Service printed overleaf, available on request or accessible at http://www.sgs.com/en/Terms-and-Conditions.aspx and, for electronic format documents, subject to Terms and Conditions for Electronic Documents at http://www.sgs.com/en/Terms-and-Conditions/Terms-e-Documents.aspx. Attention is drawn to the limitation of liability, indemnification and jurisdiction issues defined therein. Any holder of this document is advised that information contained hereon reflects the Company's findings at the time of its intervention only and within the limits of Client's instructions, if any. The Company's sole responsibility is to its Client and this document does not excorate parties to a transaction from exercising all their rights and obligations under the transaction documents. This document is unlawful and offenders may be prosecuted to the fullest extent of the law. Unless otherwise stated the results shown in this test report refer only to the sample(s) test entent of sol days on its the supervise to testing inspection report & certificate, please contact us at telephone: (86-765) 8307 1443, or email: (M. Doccheck@ess.com)



Report No.: SZEM191102018701 Page: 20 of 88

7.2 Conducted Peak Output Power

Test Requirement	47 CFR Part 15, Subpart C 15.247(b)(1)
Test Method:	ANSI C63.10 (2013) Section 7.8.5
Limit:	

Frequency range(MHz)	Output power of the intentional radiator(watt)
	1 for ≥50 hopping channels
902-928	0.25 for 25≤ hopping channels <50
	1 for digital modulation
	1 for ≥75 non-overlapping hopping channels
2400-2483.5	0.125 for all other frequency hopping systems
	1 for digital modulation
5725-5850	1 for frequency hopping systems and digital modulation



Unless otherwise agreed in writing, this document is issued by the Company subject to its General Conditions of Service printed overleaf, available on request or accessible at http://www.sgs.com/en/Terms-and-Conditions.aspx and, for electronic Documents, subject to Terms and Conditions/Terms-end-Conditi



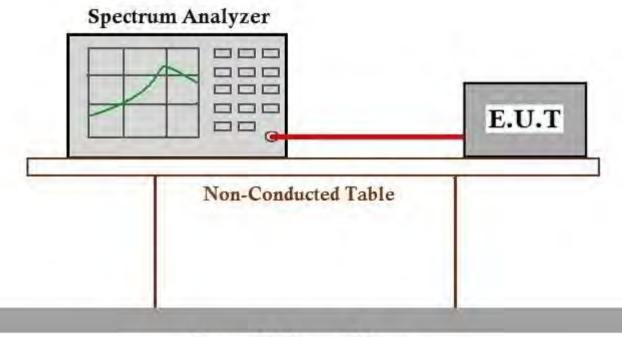
Report No.: SZEM191102018701 Page: 21 of 88

7.2.1 E.U.T. Operation

Operating Environment:

Temperature:23.7 °CHumidity:54.8 % RHAtmospheric Pressure:1015mbarTest modeb:TX_non-Hop mode_Keep the EUT in continuously transmitting mode with GFSK
modulation, $\pi/4DQPSK$ modulation, 8DPSK modulation. All modes have been
tested and only the data of worst case is recorded in the report.

7.2.2 Test Setup Diagram



Ground Reference Plane

7.2.3 Measurement Procedure and Data

The detailed test data see: Appendix 15.247



Unless otherwise agreed in writing, this document is issued by the Company subject to its General Conditions of Service printed overleaf, available on request or accessible at http://www.sgs.com/en/Terms-and-Conditions.aspx and, for electronic format documents, subject to Terms and Conditions for Electronic Documents at http://www.sgs.com/en/Terms-and-Conditions/Terms-e-Document.aspx. Attention is drawn to the limitation of liability, indemnification and jurisdiction issues defined therein. Any holder of this document is advised that information contained hereon reflects the Company's findings at the time of its intervention only and within the limits of Client's instructions, if any. The Company's sole responsibility is to its Client and this document does not exconerate parties to a transaction from exercising all their rights and obligations under the transaction documents. This document is content or appearance of this document is unlawful and offenders may be prosecuted to the fullest extent of the law. Unless otherwise stated the results shown in this test report refer only to the sample(s) tested and such sample(s) are related for 30 days only. Attention: To check the authenticity of tasting inspection report & certificate, prizes contact us at telephone; (8E-765) 8307 1443,



Report No.: SZEM191102018701 Page: 22 of 88

7.3 20dB Bandwidth

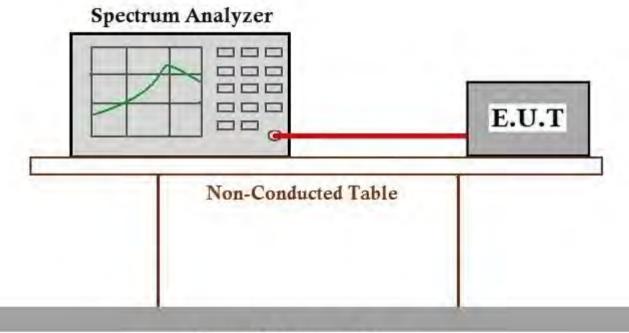
Test Requirement	47 CFR Part 15, Subpart C 15.247(a)(1)
Test Method:	ANSI C63.10 (2013) Section 7.8.7

7.3.1 E.U.T. Operation

Operating Environment:

Temperature: Test mode 23.7 °C Humidity: 54.8 % RH Atmospheric Pressure: 1015 mbar b:TX_non-Hop mode_Keep the EUT in continuously transmitting mode with GFSK modulation, π /4DQPSK modulation, 8DPSK modulation. All modes have been tested and only the data of worst case is recorded in the report.

7.3.2 Test Setup Diagram



Ground Reference Plane

7.3.3 Measurement Procedure and Data

The detailed test data see: Appendix 15.247



Unless otherwise agreed in writing, this document is issued by the Company subject to its General Conditions of Service printed overleaf, available on request or accessible at http://www.sgs.com/en/Terms-and-Conditions.aspx and, for electronic format documents, subject to Terms and Conditions for Electronic Documents at http://www.sgs.com/en/Terms-and-Conditions/Terms-e-Document.aspx. Attention is drawn to the limitation of liability, indemnification and jurisdiction issues defined therein. Any holder of this document is advised that information contained hereon reflects the Company's findings at the time of its intervention only and within the limits of Client's instructions, if any. The Company's sole responsibility is to its Client and this document does not exconerate parties to a transaction from exercising all their rights and obligations under the transaction documents. This document is content or appearance of this document is unlawful and offenders may be prosecuted to the fullest extent of the law. Unless otherwise stated the results shown in this test report refer only to the sample(s) tested and such sample(s) are retained for 30 days only. Attention, To check the authenticity of testing linspection report & cartificate, priesse contact us at telephone.(88-765)8307 1443, Attention, To check the authenticity of testing linspection report & cartificate, priesse contact us at telephone.(88-765)8307 1443, Attention, To check the authenticity of testing linspection report & cartificate, priesse contact us at the simpleme.(88-765)8307 1443, Attention is accessing line accessing line physicate and such sample(s) the sample(s) tested and such sample(s) the sample(s) tested and such sample(s) are retained for 30 days only.



Report No.: SZEM191102018701 Page: 23 of 88

7.4 Carrier Frequencies Separation

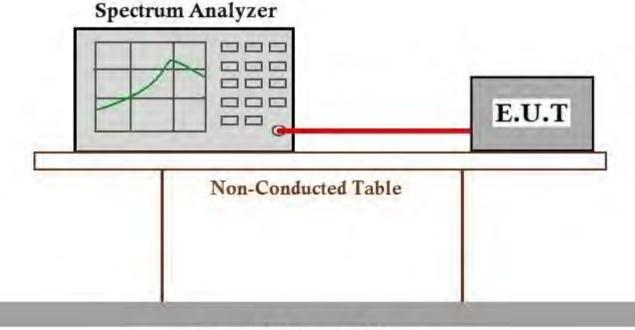
Test Requirement	47 CFR Part 15, Subpart C 15.247a(1)
Test Method:	ANSI C63.10 (2013) Section 7.8.2
Limit:	$2/3$ of the 20dB bandwidth base on the transmission power is less than $0.125 \ensuremath{W}$

7.4.1 E.U.T. Operation

Operating Environment:

Temperature:	23.7 °C	Humidity:	54.7 % RH	Atmospheric Pressure:	1015	mbar
Test mode	modulation, $\pi/4$	4DQPSK mc	dulation, 8DPSK	/ hopping mode with GFS modulation. All modes ha orded in the report.		n

7.4.2 Test Setup Diagram



Ground Reference Plane

7.4.3 Measurement Procedure and Data

The detailed test data see: Appendix 15.247



Unless otherwise agreed in writing, this document is issued by the Company subject to its General Conditions of Service printed overleaf, available on request or accessible at http://www.sgs.com/en/Terms-and-Conditions.aspx and, for electronic format documents, subject to Terms and Conditions for Electronic Documents at <a href="http://www.sgs.com/en/Terms-and-Conditions/Terms-end-Cond



Report No.: SZEM191102018701 Page: 24 of 88

7.5 Hopping Channel Number

Test Requirement	47 CFR Part 15, Subpart C 15.247a(1)(iii)
Test Method:	ANSI C63.10 (2013) Section 7.8.3
Limit:	

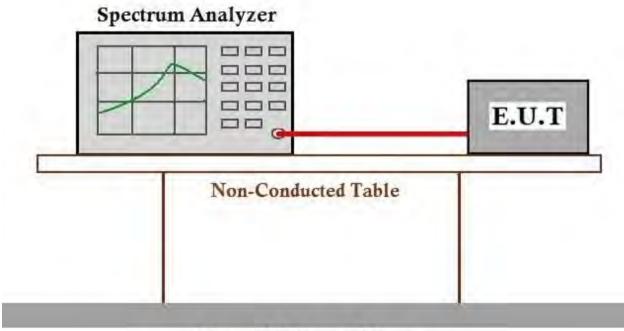
Frequency range(MHz)	Number of hopping channels (minimum)	
002.028	50 for 20dB bandwidth <250kHz	
902-928	25 for 20dB bandwidth ≥250kHz	
2400-2483.5	15	
5725-5850 75		

7.5.1 E.U.T. Operation

Operating Environment:

Temperature:23.7 °CHumidity:54.7 % RHAtmospheric Pressure:1015mbarTest modea:TX_Hop mode_Keep the EUT in frequency hopping mode with GFSK
modulation, $\pi/4DQPSK$ modulation, 8DPSK modulation. All modes have been
tested and only the data of worst case is recorded in the report.

7.5.2 Test Setup Diagram



Ground Reference Plane

7.5.3 Measurement Procedure and Data

The detailed test data see: Appendix 15.247



Unless otherwise agreed in writing, this document is issued by the Company subject to its General Conditions of Service printed overleaf, available on request or accessible at http://www.sgs.com/en/Terms-and-Conditions.aspx and, for electronic format documents, subject to Terms and Conditions for Electronic Documents at http://www.sgs.com/en/Terms-and-Conditions/Terms-e-Document.aspx. Attention is drawn to the limitation on liability, indemnification and jurisdiction issues defined therein. Any holder of this document is advised that information contained hereon reflects the Company's findings at the time of its intervention only and within the limits of Client's instructions, if any. The Company's sole responsibility is to its Client and this document does not exonerate parties to a transaction from exercising all their rights and obligations under the transaction documents. This document is unlawful and offenders may be prosecuted to the fullest extent of the law. Unless otherwise stated the results shown in this terport refer only to the sample(s) tested and such sample(s) are retained for 30 days only. Attention: To check the authenticity of testing imspection report a certificate, please contact us at telephone: (8E-755) 8307 1443, or email: <u>ON Doccheck@ass.com</u>). Not Workshop, M-10, Middle Section, Science & Technology Park, Shenzhen, China 518057 t (86-755) 26012053 f (86-755) 26710594 www.sagaroup.com.cm



Report No.: SZEM191102018701 Page: 25 of 88

7.6 Dwell Time

Test Requirement47 CFR Part 15, Subpart C 15.247a(1)(iii)Test Method:ANSI C63.10 (2013) Section 7.8.4Limit:Ansi Cest Control (2013) Section 7.8.4

Frequency(MHz)	Limit	
002.028	0.4S within a 20S period(20dB bandwidth<250kHz)	
902-928	0.4S within a 10S period(20dB bandwidth≥250kHz)	
2400 2492 5	0.4S within a period of 0.4S multiplied by the number	
2400-2483.5	of hopping channels	
5725-5850	0.4S within a 30S period	



Unless otherwise agreed in writing, this document is issued by the Company subject to its General Conditions of Service printed overteaf, available on request or accessible at http://www.sgs.com/en/Terms-and-Conditions.aspx and, for electronic format documents, subject to Terms and Conditions for Electronic Documents at http://www.sgs.com/en/Terms-and-Conditions/Terms-e-Document.aspx. Attention is drawn to the limitation of liability, indemnification and jurisdiction issues defined therein. Any holder of this document is advised that information contained hereon reflects the Company's findings at the time of its intervention only and within the limits of Client's instructions, if any. The Company's sole responsibility is to its Client and this document does not exconerate parties to a transaction from exercising all their rights and obligations under the transaction documents. This document is unlawful and offenders may be prosecuted to the fullest extent of the law. Unless otherwise stated the results shown in this test report refor only to the sample(s) test retained not 30 days only. Attention. To check the authenticity of tasting inspection report & certificate, please contact us at telephone; (86-765) 8307 1443, or email: CN.Doccheck@exes.com

No.1 Workshop, M-10, Middle Section, Science & Technology Park, Shenzhen, China 518057 t (86–755) 26012053 f (86–755) 26710594 www.sgsgroup.com.cn 中国 • 深圳 • 科技园中区M-10栋一号厂房 邮编: 518057 t (86–755) 26012053 f (86–755) 26710594 sgs.com

Member of the SGS Group (SGS SA)



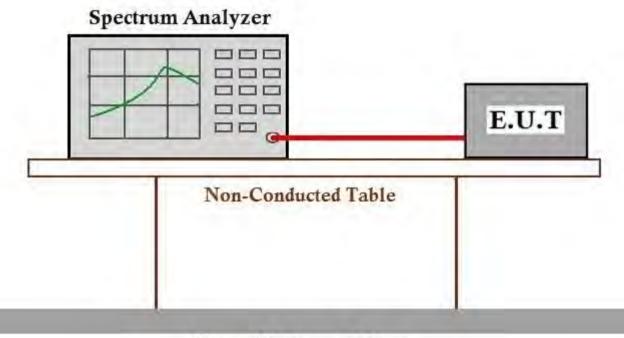
Report No.: SZEM191102018701 Page: 26 of 88

7.6.1 E.U.T. Operation

Operating Environment:

Temperature:23.7 °CHumidity:54.7 % RHAtmospheric Pressure:1015mbarTest modea:TX_Hop mode_Keep the EUT in frequency hopping mode with GFSK
modulation, $\pi/4DQPSK$ modulation, 8DPSK modulation. All modes have been
tested and only the data of worst case is recorded in the report.

7.6.2 Test Setup Diagram



Ground Reference Plane

7.6.3 Measurement Procedure and Data

The detailed test data see: Appendix 15.247



Unless otherwise agreed in writing, this document is issued by the Company subject to its General Conditions of Service printed overleaf, available on request or accessible at http://www.sgs.com/en/Terms-and-Conditions.aspx and, for electronic format documents, subject to Terms and Conditions for Electronic Documents at http://www.sgs.com/en/Terms-and-Conditions/Terms-e-Document.aspx. Attention is drawn to the limitation of liability, indemnification and jurisdiction issues defined therein. Any holder of this document is advised that information contained hereon reflects the Company's findings at the time of its intervention only and within the limits of Client's instructions, if any. The Company's sole responsibility is to its Client and this document does not exconerate parties to a transaction from exercising all their rights and obligations under the transaction documents. This document is content or appearance of this document is unlawful and offenders may be prosecuted to the fullest extent of the law. Unless otherwise stated the results shown in this test report refer only to the sample(s) tested and such sample(s) are related for 30 days only. Attention: To check the authenticity of tasting inspection report & certificate, prizes contact us at telephone; (8E-765) 8307 1443,



Report No.: SZEM191102018701 Page: 27 of 88

7.7 Conducted Band Edges Measurement

Test Requirement	47 CFR Part 15, Subpart C 15.247(d)
Test Method:	ANSI C63.10 (2013) Section 7.8.6
Limit:	In any 100 kHz bandwidth outside the frequency band in which the spread spectrum or digitally modulated intentional radiator is operating, the radio frequency power that is produced by the intentional radiator shall be at least 20 dB below that in the 100 kHz bandwidth within the band that contains the highest level of the desired power, based on either an RF conducted or a radiated measurement, provided the transmitter demonstrates compliance with the peak conducted power limits. If the transmitter complies with the conducted power limits based on the use of RMS averaging over a time interval, as permitted under paragraph (b)(3) of this section, the attenuation required under this paragraph shall be 30 dB instead of 20 dB. Attenuation below the general limits specified in §15.209(a) is not required. In addition, radiated emissions which fall in the restricted bands, as defined in §15.209(a) (see §15.205(c)



Unless otherwise agreed in writing, this document is issued by the Company subject to its General Conditions of Service printed overleaf, available on request or accessible at http://www.sgs.com/en/Terms-and-Conditions.aspx and, for electronic format documents, subject to Terms and Conditions for Electronic Documents at http://www.sgs.com/en/Terms-and-Conditions/Terms-e-Document.aspx. Attention is drawn to the limitation of liability, indemnification and jurisdiction issues defined therein. Any holder of this document is advised that information contained hereon reflects the Company's findings at the time of its intervention only and within the limits of Cilent's instructions, if any. The Company's sole responsibility is to its Cilent and this document does not excorate parties to a transaction from exercising all their rights and obligations under the transaction documents. This document is unlawful and offenders may be prosecuted to the fullest extent of the law. Unless otherwise stated the results shown in this test report refer only to the sample(s) test entation, for grey are retained for 30 days only. Attention: To check the authenticity of testing inspection report & certificate, please contact us at telephone: (86-765) 8307 1443, or email: **CN_Doccheck@ess.com**

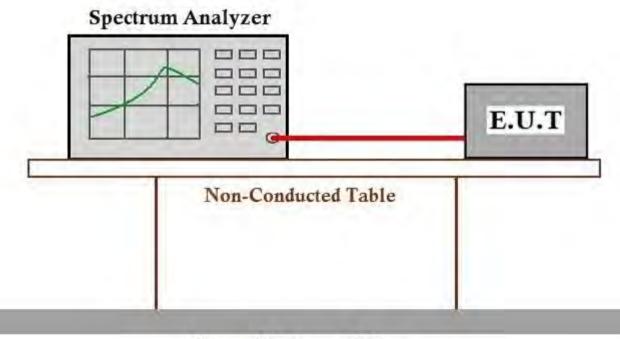


Report No.: SZEM191102018701 Page: 28 of 88

7.7.1 E.U.T. Operation

Operating Environment:					
Temperature:	23.7 °C	Humidity:	54.7 % RH	Atmospheric Pressure: 1015	mbar
Pretest these modes to find the worst case:	modulation, π/4	4DQPSK mo	dulation, 8DPSk	y hopping mode with GFSK (modulation. All modes have bee corded in the report.	ən
	b:TX_non-Hop mode_Keep the EUT in continuously transmitting mode with GFSK modulation, π /4DQPSK modulation, 8DPSK modulation. All modes have been tested and only the data of worst case is recorded in the report.				
The worst case for final test:	a:TX_Hop mode_Keep the EUT in frequency hopping mode with GFSK modulation, π /4DQPSK modulation, 8DPSK modulation. All modes have been tested and only the data of worst case is recorded in the report.				
	modulation, π/4	4DQPSK mo	odulation, 8DPSk	inuously transmitting mode with (modulation. All modes have been corded in the report.	

7.7.2 Test Setup Diagram



Ground Reference Plane

7.7.3 Measurement Procedure and Data

The detailed test data see: Appendix 15.247



Unless otherwise agreed in writing, this document is issued by the Company subject to its General Conditions of Service printed overleaf, available on request or accessible at http://www.sgs.com/en/Terms-and-Conditions.aspx and, for electronic format documents, subject to Terms and Conditions for Electronic Documents at http://www.sgs.com/en/Terms-and-Conditions.aspx and, for electronic format documents, subject to Terms and Conditions for Electronic Documents at http://www.sgs.com/en/Terms-and-Conditions.aspx and, for electronic format documents, subject to Terms and Conditions/Terms-enDocument.aspx. Attention is drawn to the limitation of liability, indemnification and jurisdiction issues defined therein. Any holder of this document is advised that information contained hereon reflects the Company's findings at the time of its intervention only and within the limits of Cilent's instructions, if any. The Company's sole responsibility is to its Cilent and this document does not exconserate parties to a transaction from exercising all their rights and obligations under the transaction documents. This document is content or appearance of this document is unlawful and offenders may be prosecuted to the fullest extent of the law. Unless otherwise stated the results shown in this test report refer only to the sample(s) tested and such sample(s) are retained for 30 days only. Attention: To check the authenticity of testing inspection report & certificate, please contact us at telephone. (6B-765) 8307 1443,



Report No.: SZEM191102018701 Page: 29 of 88

7.8 Conducted Spurious Emissions

Test Requirement	47 CFR Part 15, Subpart C 15.247(d)
Test Method:	ANSI C63.10 (2013) Section 7.8.8
Limit:	In any 100 kHz bandwidth outside the frequency band in which the spread spectrum or digitally modulated intentional radiator is operating, the radio frequency power that is produced by the intentional radiator shall be at least 20 dB below that in the 100 kHz bandwidth within the band that contains the highest level of the desired power, based on either an RF conducted or a radiated measurement, provided the transmitter demonstrates compliance with the peak conducted power limits. If the transmitter complies with the conducted power limits based on the use of RMS averaging over a time interval, as permitted under paragraph (b)(3) of this section, the attenuation required under this paragraph shall be 30 dB instead of 20 dB. Attenuation below the general limits specified in §15.209(a) is not required. In addition, radiated emissions which fall in the restricted bands, as defined in §15.209(a) (see §15.205(c)



Unless otherwise agreed in writing, this document is issued by the Company subject to its General Conditions of Service printed overleaf, available on request or accessible at http://www.sgs.com/en/Terms-and-Conditions. Are conditions for Electronic format documents, subject to rems and Conditions of Electronic Documents at http://www.sgs.com/en/Terms-and-Conditions. Are conditions for Electronic Documents at http://www.sgs.com/en/Terms-and-Conditions. Are conditions for Electronic Documents at http://www.sgs.com/en/Terms-and-Conditions. Are conditions of a service printed advised that information contained hereon reflects the Company's findings at the time of its intervention only and within the limits of Client's instructions, if any. The Company's sole responsibility is to its Client and this document does not exonerate parties to a transaction from exercising all their rights and obligations under the transaction documents. This document cannot be reproduced except in full, without prior written approval of the Company. Any unauthorized alteration, forgery or falsification of the content or appearance of this document is unlawful and offenders may be prosecuted to the fullest extent of the law. Unless otherwise stated the results shown in this test report refer only to the sample(s) isseed sample(s) are related for 30 days only. Attemption of the December shows the December shows the December shows the steppone (86-785) 8307 1443, and the December shows the steppone is the sing inspection report acertificate, please contact us at telephone. (86-785) 8307 1443, and the December shows the steppone is the sing inspection report acertificate, please contact us at telephone.




Report No.: SZEM191102018701 Page: 30 of 88

7.8.1 E.U.T. Operation

Operating Environment:

Temperature:23.7 °CHumidity:54.7 % RHAtmospheric Pressure:1015mbarTest modeb:TX_non-Hop mode_Keep the EUT in continuously transmitting mode with GFSK
modulation, $\pi/4DQPSK$ modulation, 8DPSK modulation. All modes have been
tested and only the data of worst case is recorded in the report.

7.8.2 Test Setup Diagram



Ground Reference Plane

7.8.3 Measurement Procedure and Data

The detailed test data see: Appendix 15.247



Unless otherwise agreed in writing, this document is issued by the Company subject to its General Conditions of Service printed overleaf, available on request or accessible at http://www.sgs.com/en/Terms-and-Conditions.aspx and, for electronic format documents, subject to Terms and Conditions for Electronic Documents at http://www.sgs.com/en/Terms-and-Conditions/Terms-e-Document.aspx. Attention is drawn to the limitation of liability, indemnification and jurisdiction issues defined therein. Any holder of this document is advised that information contained hereon reflects the Company's findings at the time of its intervention only and within the limits of Client's instructions, if any. The Company's sole responsibility is to its Client and this document does not exconerate parties to a transaction from exercising all their rights and obligations under the transaction documents. This document is content or appearance of this document is unlawful and offenders may be prosecuted to the fullest extent of the law. Unless otherwise stated the results shown in this test report refer only to the sample(s) tested and such sample(s) are retained for 30 days only. Attention: To check the authenticity of testing imspection report & cartificate, pitease contact us at telephone; (8E-765) 8307 1443,



Report No.: SZEM191102018701 Page: 31 of 88

7.9 Radiated Emissions which fall in the restricted bands

Test Requirement	47 CFR Part 15, Subpart C 15.205 & 15.209
Test Method:	ANSI C63.10 (2013) Section 6.10.5
Measurement Distance:	3m
Limit:	

Frequency(MHz)	Field strength(microvolts/meter)	Measurement distance(meters)
0.009-0.490	2400/F(kHz)	300
0.490-1.705	24000/F(kHz)	30
1.705-30.0	30	30
30-88	100	3
88-216	150	3
216-960	200	3
Above 960	500	3

Remark: The emission limits shown in the above table are based on measurements employing a CISPR quasi-peak detector except for the frequency bands 9-90kHz, 110-490kHz and above 1000 MHz. Radiated emission limits in these three bands are based on measurements employing an average detector, the peak field strength of any emission shall not exceed the maximum permitted average limits specified above by more than 20 dB under any condition of modulation.



Unless otherwise agreed in writing, this document is issued by the Company subject to its General Conditions of Service printed overleaf, available on request or accessible at http://www.sgs.com/en/Terms-and-Conditions.aspx and, for electronic format documents, subject to Terms and Conditions for Electronic Documents at http://www.sgs.com/en/Terms-and-Conditions/Terms-en-Document.aspx. Attention is drawn to the limitation of liability, indemnification and jurisdiction issues defined therein. Any holder of this document is advised that information contained hereon reflects the Company's findings at the time of its intervention only and within the limits of Client's instructions, if any. The Company's sole responsibility is to its Client and this document does not exconserte parties to a transaction from exercising all their rights and obligations under the transaction documents. This document is unlawful and offenders may be prosecuted to the fullest extent of the law. Unless otherwise stated the results shown in this test report refer only to the sample(s) tested and such sample(s) are retained for 30 days only. Attention is correctly of the sample(s) tested and such sample(s) are retained for 30 days only.



Report No.: SZEM191102018701 Page: 32 of 88

7.9.1 E.U.T. Operation

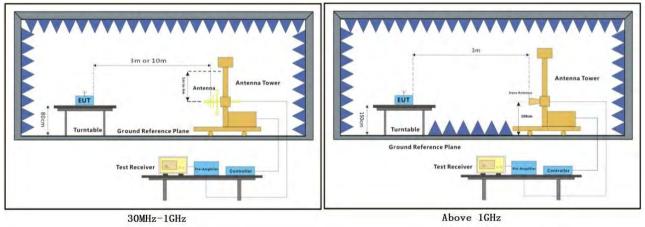
Operating Environment:

Temperature: 22.5 °C 52.1 % RH Atmospheric Pressure: 1015 mbar Humidity: b:TX_non-Hop mode_Keep the EUT in continuously transmitting mode with GFSK Pretest these modulation, π/4DQPSK modulation, 8DPSK modulation. All modes have been modes to find tested and only the data of worst case is recorded in the report. the worst case: c:Charge + TX non-Hop mode Keep the EUT in charging and continuously transmitting mode with GFSK modulation. $\pi/4DQPSK$ modulation. 8DPSK modulation. All modes have been tested and only the data of worst case is recorded in the report. The worst case b:TX_non-Hop mode_Keep the EUT in continuously transmitting mode with GFSK modulation, π/4DQPSK modulation, 8DPSK modulation. All modes have been

for final test:

tested and only the data of worst case is recorded in the report.

7.9.2 Test Setup Diagram





Member of the SGS Group (SGS SA)



Report No.: SZEM191102018701 Page: 33 of 88

7.9.3 Measurement Procedure and Data

a. For below 1GHz, the EUT was placed on the top of a rotating table 0.8 meters above the ground at a 3 or 10 meter semi-anechoic chamber. The table was rotated 360 degrees to determine the position of the highest radiation.

b. For above 1GHz, the EUT was placed on the top of a rotating table 1.5 meters above the ground at a 3 meter fully-anechoic chamber. The table was rotated 360 degrees to determine the position of the highest radiation.

c. The EUT was set 3 or 10 meters away from the interference-receiving antenna, which was mounted on the top of a variable-height antenna tower.

d. The antenna height is varied from one meter to four meters above the ground to determine the maximum value of the field strength. Both horizontal and vertical polarizations of the antenna are set to make the measurement.

e. For each suspected emission, the EUT was arranged to its worst case and then the antenna was tuned to heights from 1 meter to 4 meters (for the test frequency of below 30MHz, the antenna was tuned to heights 1 meter) and the rotatable table was turned from 0 degrees to 360 degrees to find the maximum reading.

f. The test-receiver system was set to Peak Detect Function and Specified Bandwidth with Maximum Hold Mode.

g. If the emission level of the EUT in peak mode was 10dB lower than the limit specified, then testing could be stopped and the peak values of the EUT would be reported. Otherwise the emissions that did not have 10dB margin would be re-tested one by one using peak, quasi-peak or average method as specified and then reported in a data sheet.

h. Test the EUT in the lowest channel, the middle channel, the Highest channel.

i. The radiation measurements are performed in X, Y, Z axis positioning for Transmitting mode, and found the X axis positioning which it is the worst case.

j. Repeat above procedures until all frequencies measured was complete.

Remark 1: Level= Read Level+ Cable Loss+ Antenna Factor- Preamp Factor

Remark 2: For frequencies above 1GHz, the field strength limits are based on average limits. However, the peak field strength of any emission shall not exceed the maximum permitted average limits specified above by more than 20 dB under any condition of modulation. For the emissions whose peak level is lower than the average limit, only the peak measurement is shown in the report.

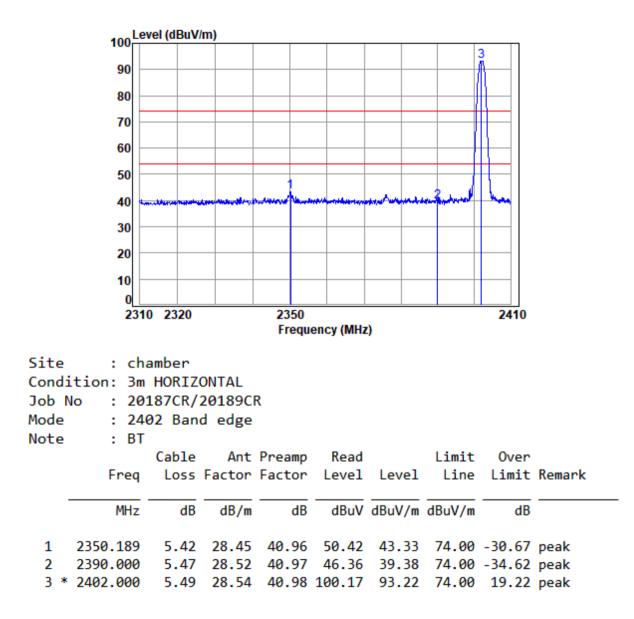


Unless otherwise agreed in writing, this document is issued by the Company subject to its General Conditions of Service printed overleaf, available on request or accessible at http://www.sgs.com/en/Terms-and-Conditions.sapx and, for electronic format documents, subject to Terms and Conditions for Electronic Documents at http://www.sgs.com/en/Terms-and-Conditions.sapx and, for electronic format documents, advised that information contained hereon reflects the Company's findings at the time of its intervention only and within the limits of Client's instructions, if any. The Company's sole responsibility is to its Client and this document does not exonerate parties to a transaction from exercising all their rights and obligations under the transaction document, forgery or falsification of the content or appearance of this document is attransaction of ocument is stated the reproduced except in full, without prior written approval of the Company. Any unauthorized alteration, forgery or falsification of the content or appearance of this document is stated there of the index of the some stated the results shown in this test report refer only to the sample(s) tested and such sample(s) are retained for 30 days only.



Report No.: SZEM191102018701 Page: 34 of 88

Mode:b; Polarization:Horizontal; Modulation:π/4 DQPSK; ; Channel:Low



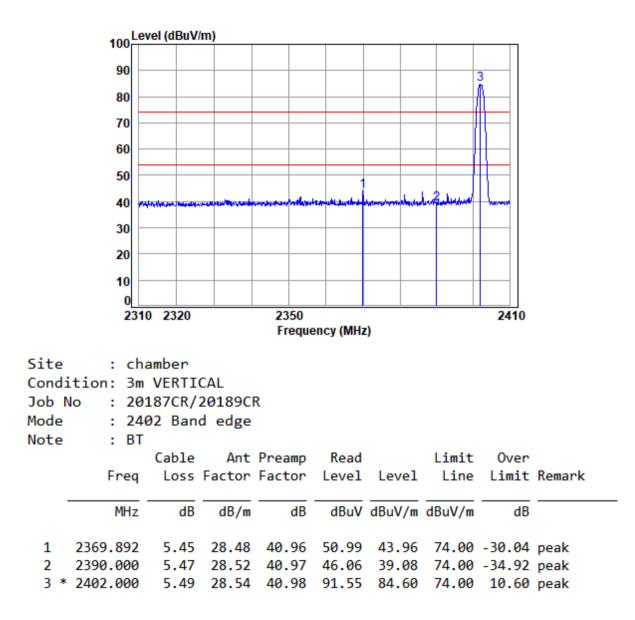


Unless otherwise agreed in writing, this document is issued by the Company subject to its General Conditions of Service printed overleaf, available on request or accessible at http://www.sgs.com/en/Terms-and-Conditions.aspx and, for electronic format documents, subject to Terms and Conditions for Electronic Documents at http://www.sgs.com/en/Terms-and-Conditions.aspx and, for electronic format documents, subject to Terms and Conditions for Electronic Documents at http://www.sgs.com/en/Terms-and-Conditions.aspx and, for electronic format documents, subject to Terms and Conditions/Terms-enDocument.aspx. Attention is drawn to the limitation of liability, indemnification and jurisdiction issues defined therein. Any holder of this document is advised that information contained hereon reflects the Company's findings at the time of its intervention only and within the limits of Cilent's instructions, if any. The Company's sole responsibility is to its Cilent and this document does not exconsate parties to a transaction from exercising all their rights and obligations under the transaction documents. This document is entervented or the content or appearance of this document is unlawful and offenders may be prosecuted to the fullest extent of the law. Unless otherwise stated the results shown in this test report refer only to the sample(s) tested and such sample(s) are retained for 30 days only. Attention: To check the authenticity of testing inspection report & certificate, please contact us at telephone. (66-765) 8307 1443,



Report No.: SZEM191102018701 Page: 35 of 88

Mode:b; Polarization:Vertical; Modulation:π/4 DQPSK; ; Channel:Low



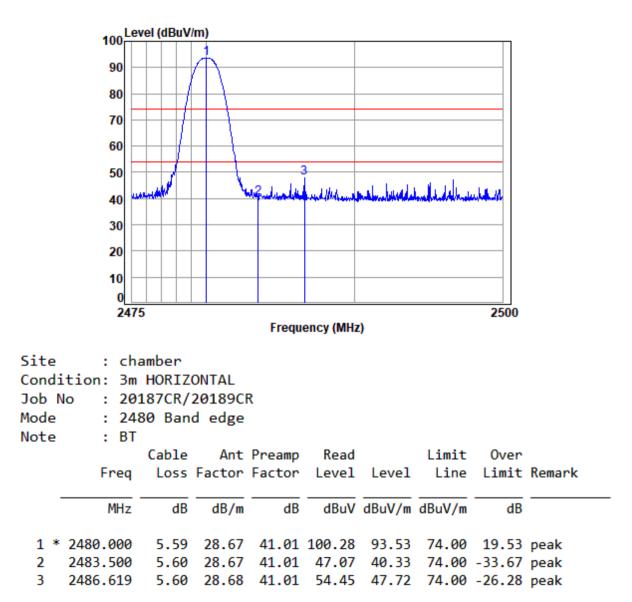


Unless otherwise agreed in writing, this document is issued by the Company subject to its General Conditions of Service printed overleaf, available on request or accessible at http://www.sgs.com/en/Terms-and-Conditions.aspx and, for electronic format documents, subject to Terms and Conditions for Electronic Documents at http://www.sgs.com/en/Terms-and-Conditions/Terms-en-Document.aspx. Attention is drawn to the limitation of liability, indemnification and jurisdiction issues defined therein. Any holder of this document is advised that information contained hereon reflects the Company's findings at the time of its intervention only and within the limits of Client's instructions, if any. The Company's sole responsibility is to its Client and this document does not exconsrate parties to a transaction from exercising all their rights and obligations under the transaction documents. This document is enter or the content or appearance of this document is unlawful and offenders may be prosecuted to the fullest extent of the law. Unless otherwise stated the results shown in this test report refer only to the sample(s) tested and such sample(s) are retained for 30 days only. Attention: To be check the authenticity of testing linepaction report & certificate, please contact us at telephone. (66-765) 8307 1443,



Report No.: SZEM191102018701 Page: 36 of 88

Mode:b; Polarization:Horizontal; Modulation:π/4 DQPSK; ; Channel:High



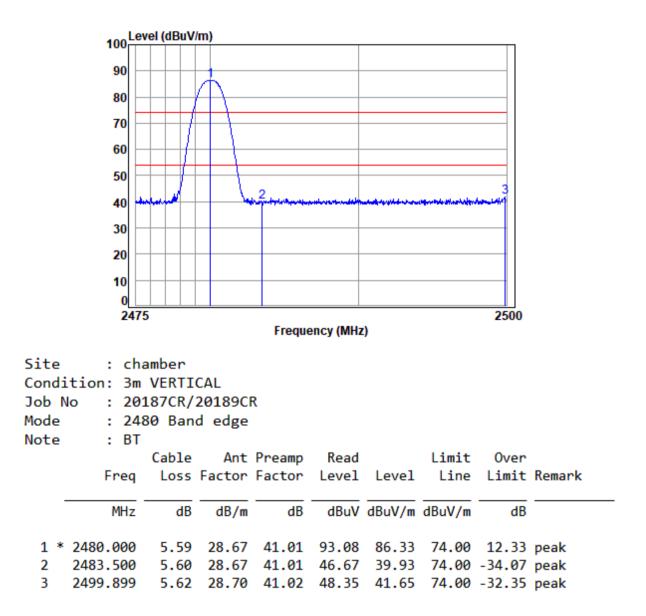


Unless otherwise agreed in writing, this document is issued by the Company subject to its General Conditions of Service printed overleaf, available on request or accessible at http://www.sgs.com/en/Terms-and-Conditions.aspx and, for electronic format documents, subject to Terms and Conditions for Electronic Documents at http://www.sgs.com/en/Terms-and-Conditions.aspx and, for electronic format documents, subject to Terms and Conditions for Electronic Documents at http://www.sgs.com/en/Terms-and-Conditions.aspx and, for electronic format documents, subject to Terms and Conditions/Terms-enDocument.aspx. Attention is drawn to the limitation of liability, indemnification and jurisdiction issues defined therein. Any holder of this document is advised that information contained hereon reflects the Company's findings at the time of its intervention only and within the limits of Cilent's instructions, if any. The Company's sole responsibility is to its Cilent and this document does not exconsate parties to a transaction from exercising all their rights and obligations under the transaction documents. This document is entervented or the content or appearance of this document is unlawful and offenders may be prosecuted to the fullest extent of the law. Unless otherwise stated the results shown in this test report refer only to the sample(s) tested and such sample(s) are retained for 30 days only. Attention: To check the authenticity of testing inspection report & certificate, please contact us at telephone. (66-765) 8307 1443,



Report No.: SZEM191102018701 Page: 37 of 88

Mode:b; Polarization:Vertical; Modulation:π/4 DQPSK; ; Channel:High





Unless otherwise agreed in writing, this document is issued by the Company subject to its General Conditions of Service printed overleaf, available on request or accessible at http://www.sgs.com/en/Terms-and-Conditions.aspx and, for electronic format documents, subject to Terms and Conditions for Electronic Documents at http://www.sgs.com/en/Terms-and-Conditions.aspx and, for electronic format documents, subject to Terms and Conditions for Electronic Documents at http://www.sgs.com/en/Terms-and-Conditions.aspx and, for electronic format documents, subject to Terms and Conditions/Terms-enDocument.aspx. Attention is drawn to the limitation of liability, indemnification and jurisdiction issues defined therein. Any holder of this document is advised that information contained hereon reflects the Company's findings at the time of its intervention only and within the limits of Cilent's instructions, if any. The Company's sole responsibility is to its Cilent and this document does not exconsate parties to a transaction from exercising all their rights and obligations under the transaction documents. This document is entervented or the content or appearance of this document is unlawful and offenders may be prosecuted to the fullest extent of the law. Unless otherwise stated the results shown in this test report refer only to the sample(s) tested and such sample(s) are retained for 30 days only. Attention: To check the authenticity of testing inspection report & certificate, please contact us at telephone. (66-765) 8307 1443,



Report No.: SZEM191102018701 Page: 38 of 88

7.10 Radiated Spurious Emissions

Test Requirement	47 CFR Part 15, Subpart C 15.205 & 15.209
Test Method:	ANSI C63.10 (2013) Section 6.4,6.5,6.6
Measurement Distance:	3m
Limit:	

Frequency(MHz)	Field strength(microvolts/meter)	Measurement distance(meters)
0.009-0.490	2400/F(kHz)	300
0.490-1.705	24000/F(kHz)	30
1.705-30.0	30	30
30-88	100	3
88-216	150	3
216-960	200	3
Above 960	500	3

Remark: The emission limits shown in the above table are based on measurements employing a CISPR quasi-peak detector except for the frequency bands 9-90kHz, 110-490kHz and above 1000 MHz. Radiated emission limits in these three bands are based on measurements employing an average detector, the peak field strength of any emission shall not exceed the maximum permitted average limits specified above by more than 20 dB under any condition of modulation.



Unless otherwise agreed in writing, this document is issued by the Company subject to its General Conditions of Service printed overleaf, available on request or accessible at http://www.sgs.com/en/Terms-and-Conditions.aspx and, for electronic format documents, subject to Terms and Conditions for Electronic Documents at http://www.sgs.com/en/Terms-and-Conditions/Terms-en-Document.aspx. Attention is drawn to the limitation of liability, indemnification and jurisdiction issues defined therein. Any holder of this document is advised that information contained hereon reflects the Company's findings at the time of its intervention only and within the limits of Client's instructions, if any. The Company's sole responsibility is to its Client and this document does not exconserte parties to a transaction from exercising all their rights and obligations under the transaction documents. This document is unlawful and offenders may be prosecuted to the fullest extent of the law. Unless otherwise stated the results shown in this test report refer only to the sample(s) tested and such sample(s) are retained for 30 days only. Attention is correctly of the sample(s) tested and such sample(s) are retained for 30 days only.



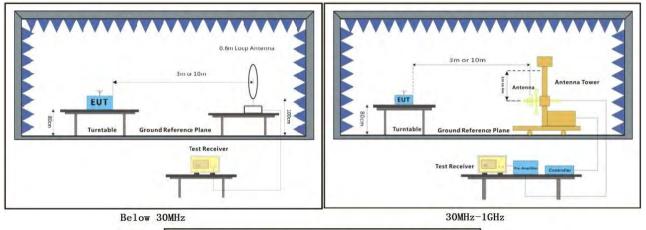
Report No.: SZEM191102018701 Page: 39 of 88

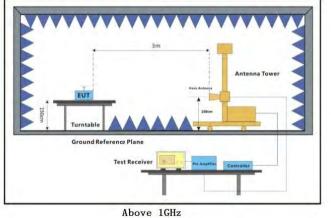
7.10.1 E.U.T. Operation

Operating Environment:

Temperature:	25 °C Humidity: 51 % RH Atmospheric Pressure	e: 1015	mbar							
Pretest these modes to find the worst case:	d modulation, π/4DQPSK modulation, 8DPSK modulation. All modes have been									
	c:Charge + TX_non-Hop mode_Keep the EUT in charging and continuously transmitting mode with GFSK modulation, $\pi/4DQPSK$ modulation, 8DPSK modulation. All modes have been tested and only the data of worst case is recorded in the report.									
The worst case for final test:	b:TX_non-Hop mode_Keep the EUT in continuously transmitting m modulation, π /4DQPSK modulation, 8DPSK modulation. All modes tested and only the data of worst case is recorded in the report.									

7.10.2 Test Setup Diagram









Report No.: SZEM191102018701 Page: 40 of 88

7.10.3 Measurement Procedure and Data

a. For below 1GHz, the EUT was placed on the top of a rotating table 0.8 meters above the ground at a 3 or 10 meter semi-anechoic chamber. The table was rotated 360 degrees to determine the position of the highest radiation.

b. For above 1GHz, the EUT was placed on the top of a rotating table 1.5 meters above the ground at a 3 meter fully-anechoic chamber. The table was rotated 360 degrees to determine the position of the highest radiation.

c. The EUT was set 3 or 10 meters away from the interference-receiving antenna, which was mounted on the top of a variable-height antenna tower.

d. The antenna height is varied from one meter to four meters above the ground to determine the maximum value of the field strength. Both horizontal and vertical polarizations of the antenna are set to make the measurement.

e. For each suspected emission, the EUT was arranged to its worst case and then the antenna was tuned to heights from 1 meter to 4 meters (for the test frequency of below 30MHz, the antenna was tuned to heights 1 meter) and the rotatable table was turned from 0 degrees to 360 degrees to find the maximum reading.

f. The test-receiver system was set to Peak Detect Function and Specified Bandwidth with Maximum Hold Mode.

g. If the emission level of the EUT in peak mode was 10dB lower than the limit specified, then testing could be stopped and the peak values of the EUT would be reported. Otherwise the emissions that did not have 10dB margin would be re-tested one by one using peak, quasi-peak or average method as specified and then reported in a data sheet.

h. Test the EUT in the lowest channel, the middle channel, the Highest channel.

i. The radiation measurements are performed in X, Y, Z axis positioning for Transmitting mode, and found the X axis positioning which it is the worst case.

j. Repeat above procedures until all frequencies measured was complete.

Remark:

1) For emission below 1GHz, through pre-scan found the worst case is the lowest channel. Only the worst case is recorded in the report.

2) The field strength is calculated by adding the Antenna Factor, Cable Factor & Preamplifier. The basic equation with a sample calculation is as follows:

Final Test Level =Receiver Reading + Antenna Factor + Cable Factor – Preamplifier Factor

3) Scan from 9kHz to 25GHz, the disturbance above 18GHz and below 30MHz was very low. The points marked on above plots are the highest emissions could be found when testing, so only above points had been displayed. The amplitude of spurious emissions from the radiator which are attenuated more than 20dB below the limit need not be reported.

4) For frequencies above 1GHz, the field strength limits are based on average limits. However, the peak field strength of any emission shall not exceed the maximum permitted average limits specified above by more than 20 dB under any condition of modulation. For the emissions whose peak level is lower than the average limit, only the peak measurement is shown in the report.

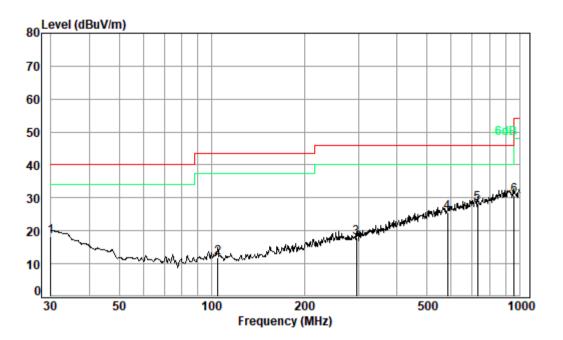


Unless otherwise agreed in writing, this document is issued by the Company subject to its General Conditions of Service printed overleaf, available on request or accessible at http://www.sgs.com/en/Terms-and-Conditions.aspx and, for electronic format documents, subject to Terms and Conditions for Electronic Documents at http://www.sgs.com/en/Terms-and-Conditions/Terms-en-Document.aspx. Attention is drawn to the limitation of liability, indemnification and jurisdiction issues defined therein. Any holder of this document is advised that information contained hereon reflects the Company's findings at the time of its intervention only and within the limits of Client's instructions, if any. The Company's sole responsibility is to its Client and this document does not exonerate parties to a transaction from exercising all their rights and obligations under the transaction documents. This document is content or appearance of this document is unlawful and offenders may be prosecuted to the fullest extent of the law. Unless otherwise stated the results shown in this terport refer only to the sample(s) tested and such sample(s) are retained for 30 days only.



Report No.: SZEM191102018701 Page: 41 of 88

30MHz~1GHz QP value: Mode: b; Polarization: Horizontal



Condition: 3m HORIZONTAL Job No. : 20187CR Test Mode: b

	Freq			Preamp Factor			Limit Line	Over Limit
	MHz	dB	dB/m	dB	dBuV	dBuV/m	dBuV/m	dB
1 2 3 4 5 pp 6	30.00 104.54 295.15 584.79 731.92 962.16	0.60 1.21 1.88 2.69 3.00 3.66	13.78 19.41 26.32 28.10	27.61 26.90 28.12	24.47 23.41 24.75 25.05	17.80 25.64 28.29	43.50 46.00 46.00 46.00	-28.20

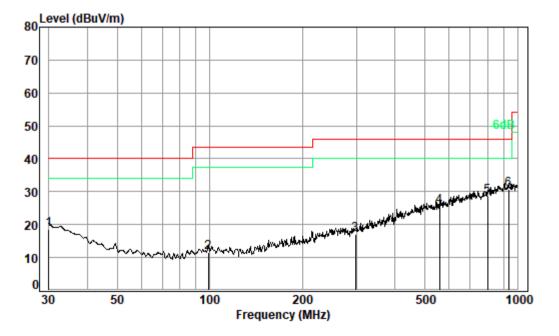


Unless otherwise agreed in writing, this document is issued by the Company subject to its General Conditions of Service printed overleaf, available on request or accessible at http://www.sgs.com/en/Terms-and-Conditions.aspx and, for electronic format documents, subject to Terms and Conditions for Electronic Documents at http://www.sgs.com/en/Terms-and-Conditions/Terms-e-Document.aspx. Attention is drawn to the limitation of liability, indemnification and jurisdiction issues defined therein. Any holder of this document is advised that information contained hereon reflects the Company's findings at the time of its intervention only and within the limits of Cilent's instructions, if any. The Company's sole responsibility is to its Cilent and this document does not excorate parties to a transaction from exercising all their rights and obligations under the transaction documents. This document is unlawful and offenders may be prosecuted to the fullest extent of the law. Unless otherwise stated the results shown in this test report refer only to the sample(s) test entation, for grey or distification of 30 days only. Attention is certificate, please contact us at telephone: (86-765) 8307 1443, or email: (N.Doccheck@ess.com)



Report No.: SZEM191102018701 Page: 42 of 88

Mode: b; Polarization: Vertical



Condition: 3m VERTICAL Job No. : 20187CR Test Mode: b

		Cable	Ant	Preamp	Read		Limit	0ver
	Freq	Loss	Factor	Factor	Level	Level	Line	Limit
	MHz	dB	dB/m	dB	dBuV	dBuV/m	dBuV/m	dB
1	30.00	0.60	22.50	27.73	23.06	18.43	40.00	-21.57
2	98.83	1.19	13.90	27.64	24.25	11.70	43.50	-31.80
3	297.22	1.89	19.49	26.90	22.52	17.00	46.00	-29.00
4	558.73	2.66	25.82	28.04	25.10	25.54	46.00	-20.46
5	798.98	3.20	28.49	27.72	24.53	28.50	46.00	-17.50
6 pp	935.55	3.64	29.98	27.15	24.22	30.69	46.00	-15.31



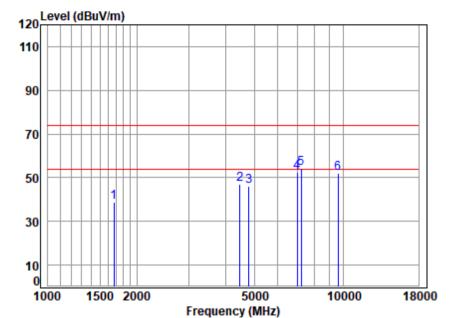
Unless otherwise agreed in writing, this document is issued by the Company subject to its General Conditions of Service printed overleaf, available on request or accessible at http://www.sgs.com/en/Terms-and-Conditions.aspx and, for electronic format documents, subject to Terms and Conditions for Electronic Documents at http://www.sgs.com/en/Terms-and-Conditions/Terms-e-Document.aspx. Attention is drawn to the limitation of liability, indemnification and jurisdiction issues defined therein. Any holder of this document is advised that information contained hereon reflects the Company's findings at the time of its intervention only and within the limits of Client's instructions, if any. The Company's sole responsibility is to its Client and this document does not excore a transaction from exercising all their rights and obligations under the transaction documents. This document is unlawful and offenders may be prosecuted to the fullest extent of the law. Unless otherwise stated the results shown in this test report refor only to the sample(s) test part entained for 30 days only. Attention. To check the authenticity of testing inspection report & certificate, please contact us at telephone; (86-765) 8307 1443, or email: CN.Doccheck@exes.orm



Report No.: SZEM191102018701 Page: 43 of 88

Above 1GHz

Mode:b; Polarization:Horizontal; Modulation:π/4 DQPSK; ; Channel:Low



	ition: 3m No : 202 : 240		201890	٦					
		Cable	Δnt	Preamp	Read		Limit	0ver	
	Freq			Factor			Line		Remark
	Freq	LOSS	Factor	Factor	rever	rever	LTHE	LTWITC	Reliark
	MHz	dB	dB/m	dB	dBuV	dBuV/m	dBuV/m	dB	
1	1672.779	5.26	26.56	40.62	47.47	38.67	74.00	-35.33	peak
1 2	1672.779 4469.214	5.26 7.53	26.56 33.60	40.62 42.53			74.00 74.00		•
-					48.54	47.14		-26.86	peak
2	4469.214	7.53	33.60	42.53 42.77	48.54 46.72	47.14 46.00	74.00	-26.86 -28.00	peak peak
2 3	4469.214 4804.000	7.53 7.89	33.60 34.16	42.53 42.77 41.69	48.54 46.72 47.72	47.14 46.00 52.66	74.00 74.00	-26.86 -28.00 -21.34	peak peak peak

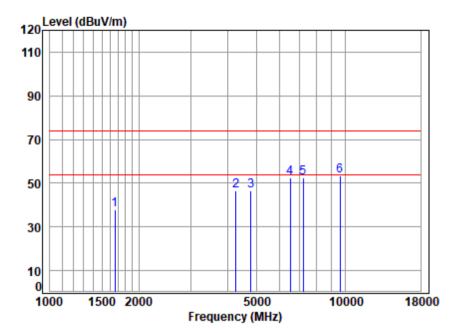


Unless otherwise agreed in writing, this document is issued by the Company subject to its General Conditions of Service printed overleaf, available on request or accessible at http://www.sgs.com/en/Terms-and-Conditions.aspx and, for electronic format documents, subject to Terms and Conditions for Electronic Documents at http://www.sgs.com/en/Terms-and-Conditions/Terms-e-Document.aspx. Attention is drawn to the limitation of liability, indemnification and jurisdiction issues defined therein. Any holder of this document is advised that information contained hereon reflects the Company's findings at the time of its intervention only and within the limits of Cilent's instructions, if any. The Company's sole responsibility is to its Cilent and this document does not excorate parties to a transaction from exercising all their rights and obligations under the transaction documents. This document is unlawful and offenders may be prosecuted to the fullest extent of the law. Unless otherwise stated the results shown in this test report refer only to the sample(s) test entation, for grey or distification of 30 days only. Attention is certificate, please contact us at telephone: (86-765) 8307 1443, or email: (N.Doccheck@ess.com)



Report No.: SZEM191102018701 Page: 44 of 88

Mode:b; Polarization:Vertical; Modulation:π/4 DQPSK; ; Channel:Low



Site :	chamber
Condition:	3m VERTICAL
Job No :	20187CR/20189CR
Mode :	2402 TX RSE
Note :	BT

		Cable	Ant	Preamp	Read		Limit	0ver	
	Freq	Loss	Factor	Factor	Level	Level	Line	Limit	Remark
	MHz	dB	dB/m	dB	dBuV	dBuV/m	dBuV/m	dB	
1	1658.337	5.28	26.50	40.61	46.81	37.98	74.00	-36.02	peak
2	4267.237	7.30	33.60	42.37	47.82	46.35	74.00	-27.65	peak
3	4804.000	7.89	34.16	42.77	47.23	46.51	74.00	-27.49	peak
4	6526.373	11.46	35.18	41.94	47.78	52.48	74.00	-21.52	peak
5	7206.000	10.08	36.42	41.58	47.54	52.46	74.00	-21.54	peak
6	9608.000	10.75	37.52	38.57	43.73	53.43	74.00	-20.57	peak
									-

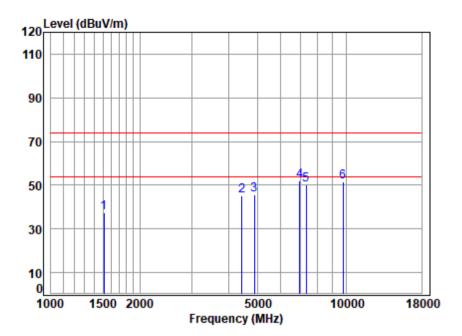


Unless otherwise agreed in writing, this document is issued by the Company subject to its General Conditions of Service printed overleaf, available on request or accessible at http://www.sgs.com/en/Terms-and-Conditions.aspx and, for electronic format documents, subject to Terms and Conditions for Electronic Documents at http://www.sgs.com/en/Terms-and-Conditions/Terms-e-Document.aspx. Attention is drawn to the limitation of liability, indemnification and jurisdiction issues defined therein. Any holder of this document is advised that information contained hereon reflects the Company's findings at the time of its intervention only and within the limits of Client's instructions, if any. The Company's sole responsibility is to its Client and this document does not excore the reproduced except in full, without prior written approval of the Company, Any unauthorized alteration, forgery or faisification of the content or appearance of this document is unlawful and offenders may be prosecuted to the fullest extent of the law. Unless otherwise stated the results shown in this terreport refor only to the sample(s) testing unspection report & certificate, please contact us at telephone; (86-765) 8307 1443, or email: <u>CN.Doccheck@ess.com</u>



Report No.: SZEM191102018701 Page: 45 of 88

Mode:b; Polarization:Horizontal; Modulation:π/4 DQPSK; ; Channel:middle



Site :	chamber
Condition:	3m HORIZONTAL
Job No :	20187CR/20189CR
Mode :	2441 TX RSE
Note :	ВТ

	Freq			Preamp Factor					Remark
	MHz	dB	dB/m	dB	dBuV	dBuV/m	dBuV/m	dB	
1 2 3	1511.833 4443.453 4882.000	7.50 7.97	33.60 34.30	42.51 42.82	46.73 46.05	45.32 45.50	74.00 74.00	-28.68 -28.50	peak peak
	6954.852 7323.000 9764.000	10.05	36.37	41.52	45.22	50.12	74.00	-23.88	peak

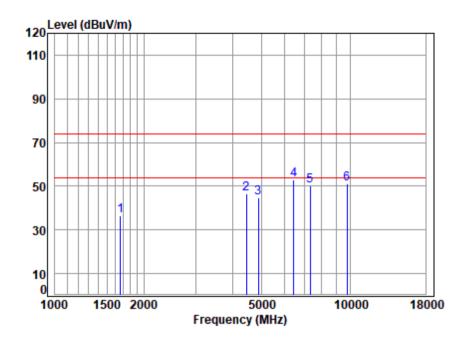


Unless otherwise agreed in writing, this document is issued by the Company subject to its General Conditions of Service printed overleaf, available on request or accessible at http://www.sgs.com/en/Terms-and-Conditions.aspx and, for electronic Documents, subject to Terms and Conditions/Terms-end-Conditions.aspx and, for electronic format documents, subject to Terms and Conditions/Terms-end-Conditions/Terms



Report No.: SZEM191102018701 Page: 46 of 88

Mode:b; Polarization:Vertical; Modulation:π/4 DQPSK; ; Channel:middle



Site :	chamber
Condition:	3m VERTICAL
Job No :	20187CR/20189CR
Mode :	2441 TX RSE
Note :	BT

		Cable	Ant	Preamp	Read		Limit	0ver	
	Freq	Loss	Factor	Factor	Level	Level	Line	Limit	Remark
	MHz	dB	dB/m	dB	dBuV	dBuV/m	dBuV/m	dB	
		_							
1	1667.951	5.27	26.54	40.61	45.37	36.57	74.00	-37.43	peak
2	4456.315	7.51	33.60	42.52	47.89	46.48	74.00	-27.52	peak
3	4882.000	7.97	34.30	42.82	45.22	44.67	74.00	-29.33	peak
4	6451.353	11.45	35.06	41.98	48.23	52.76	74.00	-21.24	peak
5	7323.000	10.05	36.37	41.52	45.47	50.37	74.00	-23.63	peak
6	9764.000	10.82	37.55	38.34	40.97	51.00	74.00	-23.00	peak

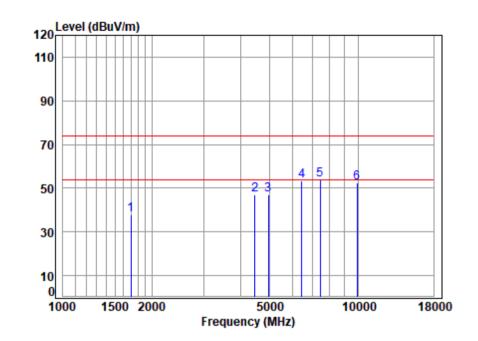


Unless otherwise agreed in writing, this document is issued by the Company subject to its General Conditions of Service printed overleaf, available on request or accessible at http://www.sgs.com/en/Terms-and-Conditions.aspx and, for electronic format documents, subject to Terms and Conditions for Electronic Documents at http://www.sgs.com/en/Terms-and-Conditions/Terms-e-Document.aspx. Attention is drawn to the limitation of liability, indemnification and jurisdiction issues defined therein. Any holder of this document is advised that information contained hereon reflects the Company's findings at the time of its intervention only and within the limits of Client's instructions, if any. The Company's sole responsibility is to its Client and this document does not exconerate parties to a transaction from exercising all their rights and obligations under the transaction documents. This document is unlawful and offenders may be prosecuted to the fullest extent of the law. Unless otherwise stated the results shown in this test report refer only to the sample(s) test neg retained for 30 days only. Attention, To check the authenticity of testing inspection report a certificate, please contact us at telephone. (86-765) 8307 1443, or email: <u>CN. Doccheck@essc.com</u>



Report No.: SZEM191102018701 Page: 47 of 88

Mode:b; Polarization:Horizontal; Modulation:π/4 DQPSK; ; Channel:High



Site :	chamber
Condition:	3m HORIZONTAL
Job No :	20187CR/20189CR
Mode :	2480 TX RSE
Note :	BT

		Cable	Ant	Preamp	Read		Limit	0ver		
	Freq	Loss	Factor	Factor	Level	Level	Line	Limit	Remark	
	MHz	dB	dB/m	dB	dBuV	dBuV/m	dBuV/m	dB		
1	1702.042	5.23	26.68	40.63	46.63	37.91	74.00	-36.09	peak	
2	4469.214	7.53	33.60	42.53	48.18	46.78	74.00	-27.22	peak	
3	4960.000	8.05	34.43	42.87	47.43	47.04	74.00	-26.96	peak	
4	6451.353	11.45	35.06	41.98	48.73	53.26	74.00	-20.74	peak	
5	7440.000	10.02	36.32	41.46	48.96	53.84	74.00	-20.16	peak	
6	9920.000	10.90	37.58	38.12	42.00	52.36	74.00	-21.64	peak	
									-	

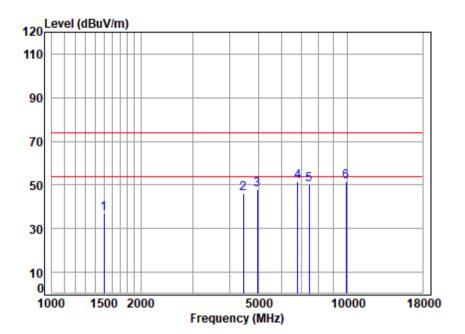


Unless otherwise agreed in writing, this document is issued by the Company subject to its General Conditions of Service printed overleaf, available on request or accessible at http://www.sgs.com/en/Terms-and-Conditions.aspx and, for electronic format documents, subject to Terms and Conditions for Electronic Documents at http://www.sgs.com/en/Terms-and-Conditions/Terms-end-terms-e



Report No.: SZEM191102018701 Page: 48 of 88

Mode:b; Polarization:Vertical; Modulation:π/4 DQPSK; ; Channel:High



Site :	chamber
Condition:	3m VERTICAL
Job No :	20187CR/20189CR
Mode :	2480 TX RSE
Note :	BT
	Cable Ant D

		Cable	Ant	Preamp	Read		Limit	0ver	
	Freq	Loss	Factor	Factor	Level	Level	Line	Limit	Remark
	MHz	dB	dB/m	dB	dBuV	dBuV/m	dBuV/m	dB	
1	1503.119	5.48	25.81	40.51	46.24	37.02	74.00	-36.98	peak
2	4456.315	7.51	33.60	42.52	47.69	46.28	74.00	-27.72	peak
3	4960.000	8.05	34.43	42.87	48.12	47.73	74.00	-26.27	peak
4	6795.879	10.69	35.94	41.79	46.66	51.50	74.00	-22.50	peak
5	7440.000	10.02	36.32	41.46	45.14	50.02	74.00	-23.98	peak
6	9920.000	10.90	37.58	38.12	41.36	51.72	74.00	-22.28	peak
									-



Unless otherwise agreed in writing, this document is issued by the Company subject to its General Conditions of Service printed overleaf, available on request or accessible at http://www.sgs.com/en/Terms-and-Conditions.aspx and, for electronic format documents, subject to Terms and Conditions for Electronic Documents at http://www.sgs.com/en/Terms-and-Conditions/Terms-e-Document.aspx. Attention is drawn to the limitation of liability, indemnification and jurisdiction issues defined therein. Any holder of this document is advised that information contained hereon reflects the Company's findings at the time of its intervention only and within the limits of Client's instructions, if any. The Company's sole responsibility is to its Client and this document does not exconerate parties to a transaction from exercising all their rights and obligations under the transaction documents. This document is unlawful and offenders may be prosecuted to the fullest extent of the law. Unless otherwise stated the results shown in this test report refer only to the sample(s) test neg retained for 30 days only. Attention, To check the authenticity of testing inspection report a certificate, please contact us at telephone. (86-765) 8307 1443, or email: <u>CN. Doccheck@essc.com</u>



Report No.: SZEM191102018701 Page: 49 of 88

8 Photographs

8.1 Test Setup

Refer to Setup Photos

8.2 EUT Constructional Details (EUT Photos)

Refer to EUT external and internal photos



Unless otherwise agreed in writing, this document is issued by the Company subject to its General Conditions of Service printed overteaf, available on request or accessible at http://www.sgs.com/en/Terms-and-Conditions.aspx and, for electronic format documents, subject to Terms and Conditions for Electronic Documents at http://www.sgs.com/en/Terms-and-Conditions/Terms-e-Document.aspx. Attention is drawn to the limitation of liability, indemnification and jurisdiction issues defined therein. Any holder of this document is advised that information contained hereon reflects the Company's findings at the time of its intervention only and within the limits of Client's instructions, if any. The Company's sole responsibility is to its Client and this document does not exconerate parties to a transaction from exercising all their rights and obligations under the transaction documents. This document is unlawful and offenders may be prosecuted to the fullest extent of the law. Unless otherwise stated the results shown in this test report refor only to the sample(s) test retained not 30 days only. Attention. To check the authenticity of tasting inspection report & certificate, please contact us at telephone; (86-765) 8307 1443, or email: CN.Doccheck@exes.com



Report No.: SZEM191102018701 Page: 50 of 88

9 Appendix

9.1 Appendix 15.247

1. Bandwidth

1.1 Test Result

Test Mode	Frequency			20dB Bandwidth	Verdict	
	(MHz)	ТХ Туре	ANT No.	Test Result (MHz)		
	2402	SISO	1	1.045	PASS	
GFSK	2441	SISO	1	1.044	PASS	
	2480	SISO	1	1.043	PASS	
Pi/4DQPSK	2402	SISO	1	1.185	PASS	
	2441	SISO	1	1.184	PASS	
	2480	SISO	1	1.185	PASS	
8DPSK	2402	SISO	1	1.195	PASS	
	2441	SISO	1	1.192	PASS	
	2480	SISO	1	1.192	PASS	



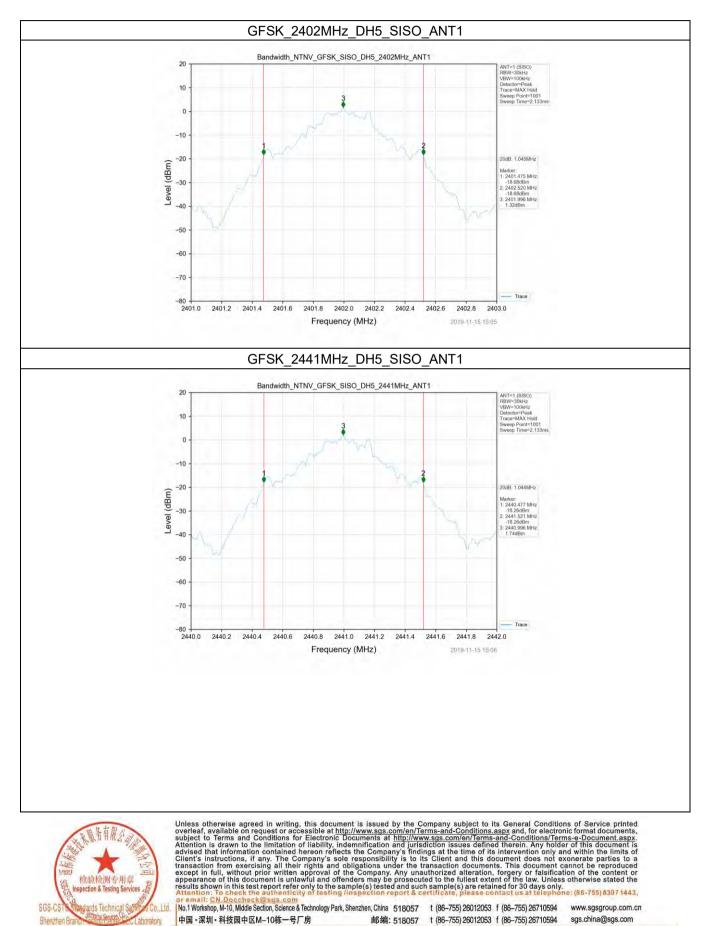
Unless otherwise agreed in writing, this document is issued by the Company subject to its General Conditions of Service printed overleaf, available on request or accessible at http://www.sgs.com/en/Terms-and-Conditions.aspx and, for electronic Documents, subject to Terms and Conditions/Terms-end-Conditi

No.1 Workshop, M-10, Middle Section, Science & Technology Park, Shenzhen, China 518057 t (86–755) 26012053 f (86–755) 26710594 www.sgsgroup.com.cn 中国 • 深圳 • 科技园中区M-10栋一号厂房 邮编: 518057 t (86–755) 26012053 f (86–755) 26710594 sgs.com



Report No.: SZEM191102018701 Page: 51 of 88

1.2 Test Graph - 20dB Bandwidth



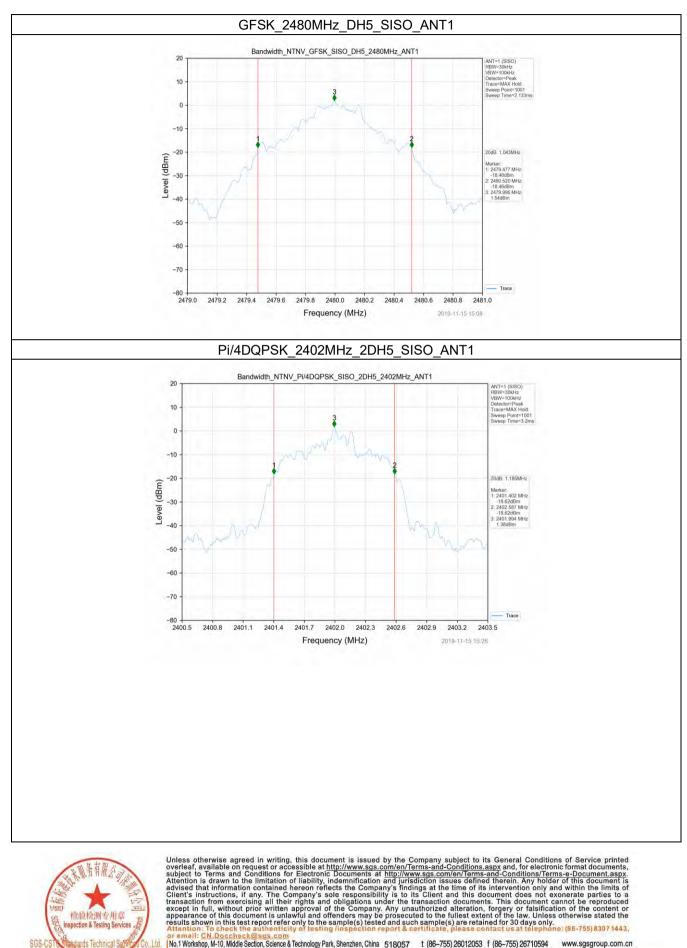


Shenzhen B

aboratory

SGS-CSTC Standards Technical Services Co., Ltd. Shenzhen Branch

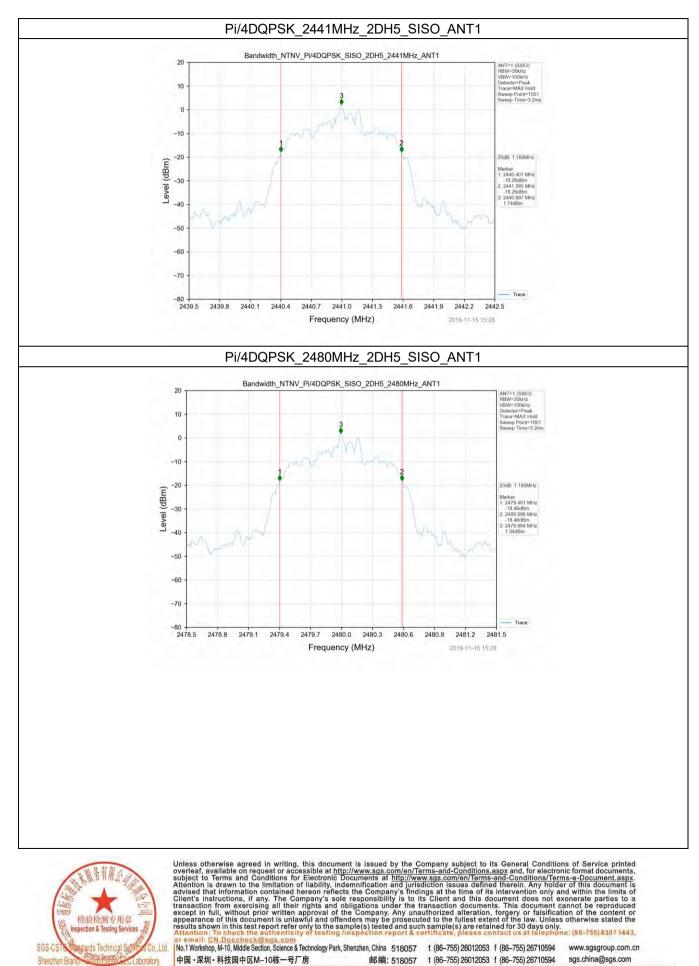
Report No.: SZEM191102018701 Page: 52 of 88



No.1 Workshop, M-10, Middle Section, Science & Technology Park, Shenzhen, China 518057 t (86–755) 26012053 f (86–755) 26710594 www.sgsgroup.com.cn 中国 • 深圳 • 科技园中区M-10栋一号厂房 邮编: 518057 t (86–755) 26012053 f (86–755) 26710594 sgs.com



Report No.: SZEM191102018701 Page: 53 of 88



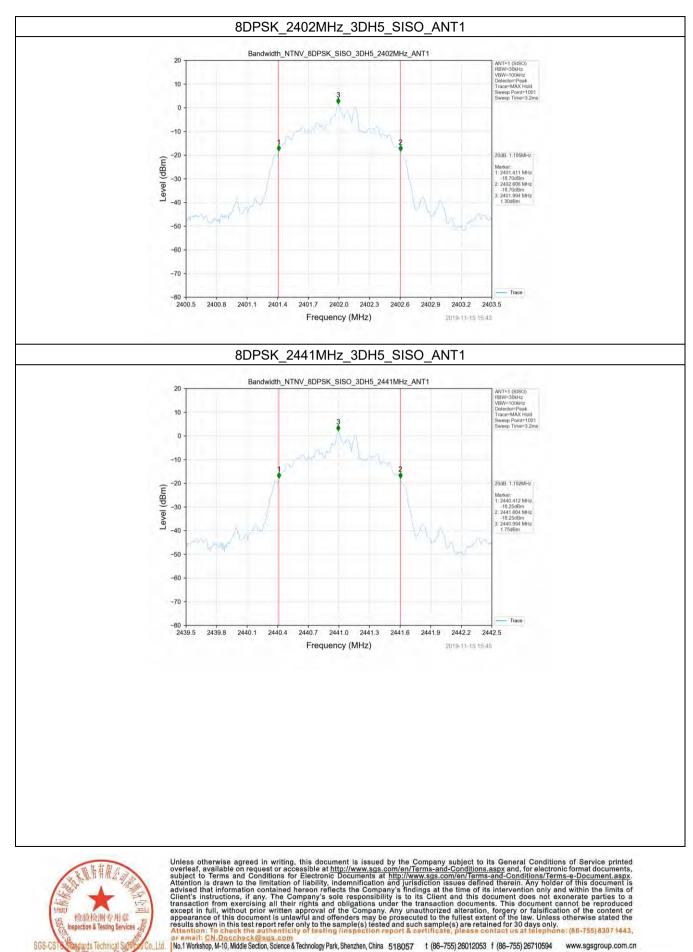
Member of the SGS Group (SGS SA)



Shenzhen P

SGS-CSTC Standards Technical Services Co., Ltd. Shenzhen Branch

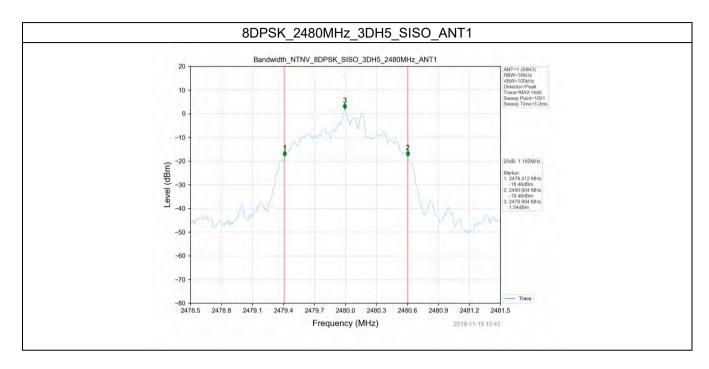
Report No.: SZEM191102018701 Page: 54 of 88



中国·深圳·科技园中区M-10栋一号厂房邮编: 518057 t (86-755) 26012053 f (86-755) 26710594 sgs.china@sgs.com



Report No.: SZEM191102018701 Page: 55 of 88





Unless otherwise agreed in writing, this document is issued by the Company subject to its General Conditions of Service printed overleaf, available on request or accessible at http://www.sgs.com/en/Terms-and-Conditions.aspx and, for electronic format documents, subject to Terms and Conditions for Electronic Documents at http://www.sgs.com/en/Terms-and-Conditions/Terms-e-Document.aspx. Attention is drawn to the limitation of liability, indemnification and jurisdiction issues defined therein. Any holder of this document is advised that information contained hereon reflects the Company's findings at the time of its intervention only and within the limits of Client's instructions, if any. The Company's sole responsibility is to its Client and this document does not excore the reproduced except in full, without prior written approval of the Company, Any unauthorized alteration, forgery or faisification of the content or appearance of this document is unlawful and offenders may be prosecuted to the fullest extent of the law. Unless otherwise stated the results shown in this terreport refor only to the sample(s) testing unspection report & certificate, please contact us at telephone; (86-765) 8307 1443, or email: <u>CN.Doccheck@ess.com</u>



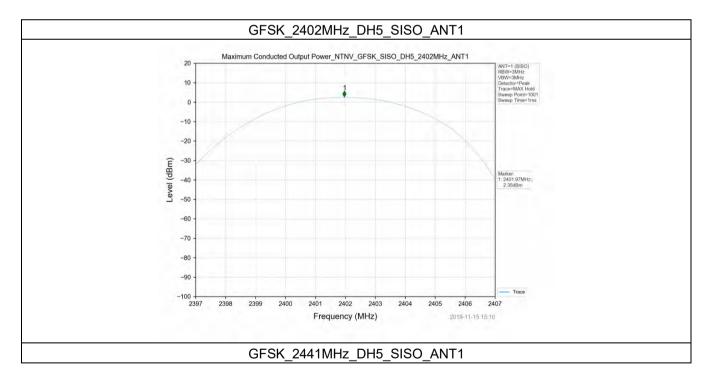
Report No.: SZEM191102018701 Page: 56 of 88

2. Maximum Conducted Output Power

2.1 Test Result

Test Mode	Frequency (MHz)	Тх Туре	Measured Peak Output Power (dBm) Ant 1	Limits (dBm)	Verdict
	2402	SISO	2.35	≤30	PASS
GFSK	2441	SISO	2.71	≤30	PASS
	2480	SISO	2.52	≤30	PASS
	2402	SISO	2.36	≤30	PASS
Pi/4DQPSK	2441	SISO	2.72	≤30	PASS
	2480	SISO	2.54	≤30	PASS
	2402	SISO	2.41	≤30	PASS
8DPSK	2441	SISO	2.75	≤30	PASS
	2480	SISO	2.55	≤30	PASS

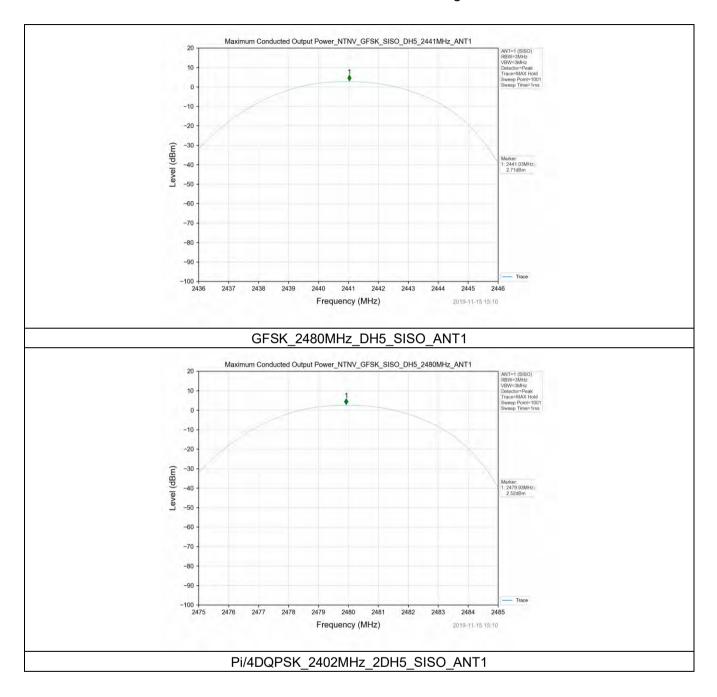
2.2 Test Graph







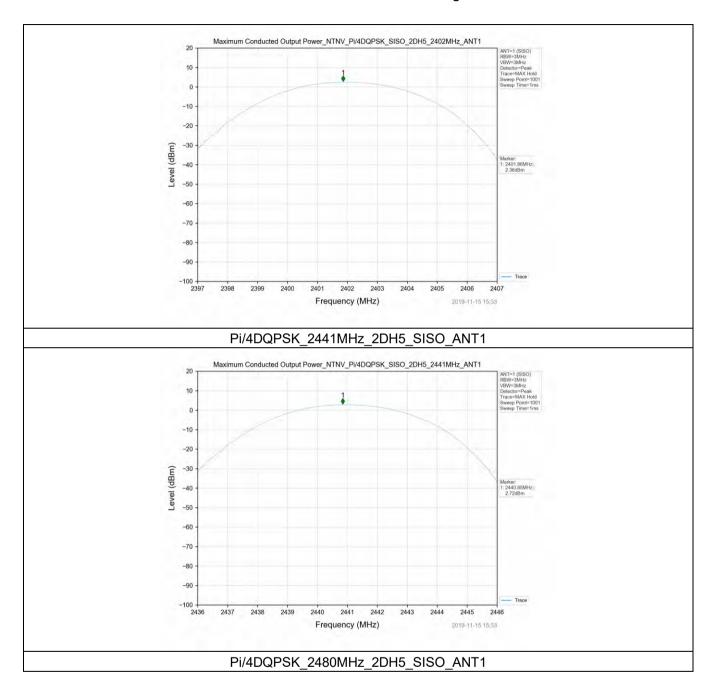
Report No.: SZEM191102018701 Page: 57 of 88







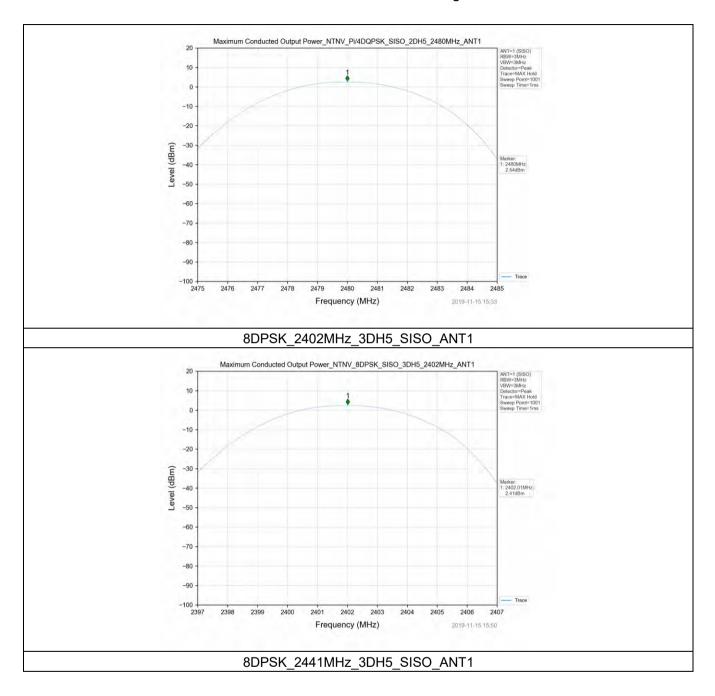
Report No.: SZEM191102018701 Page: 58 of 88







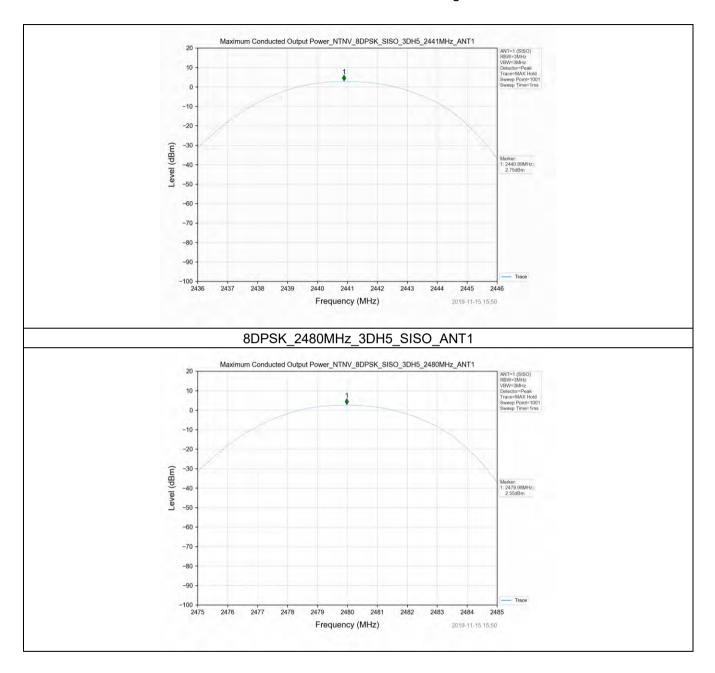
Report No.: SZEM191102018701 Page: 59 of 88







Report No.: SZEM191102018701 Page: 60 of 88







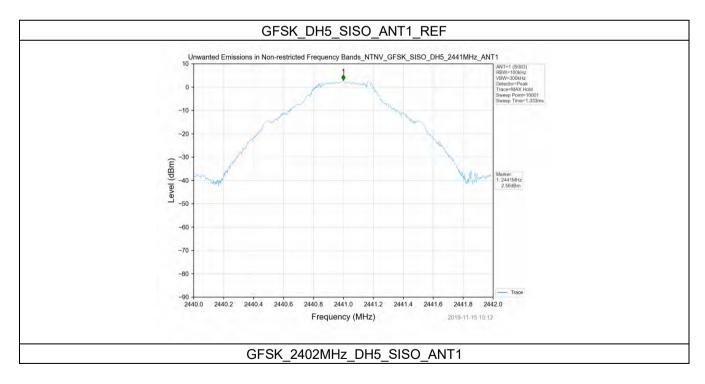
Report No.: SZEM191102018701 Page: 61 of 88

3. Unwanted Emissions in Non-restricted Frequency Bands

3.1 Test Result

Test Mode	Frequency (MHz)	ТХ Туре	ANT No.	Spurious Conducted Emission (dBc)	Limits (dBc)	Verdict
	2402	SISO	1	Refer to test graph	≤-20	PASS
OFOK	2441	SISO	1	Refer to test graph	≤-20	PASS
GFSK	2480	SISO	1	Refer to test graph	≤-20	PASS
	Hopping	SISO	1	Refer to test graph	≤-20	PASS
	2402	SISO	1	Refer to test graph	≤-20	PASS
Pi/4DQPSK	2441	SISO	1	Refer to test graph	≤-20	PASS
	2480	SISO	1	Refer to test graph	≤-20	PASS
	Hopping	SISO	1	Refer to test graph	≤-20	PASS
	2402	SISO	1	Refer to test graph	≤-20	PASS
	2441	SISO	1	Refer to test graph	≤-20	PASS
8DPSK	2480	SISO	1	Refer to test graph	≤-20	PASS
	Hopping	SISO	1	Refer to test graph	≤-20	PASS

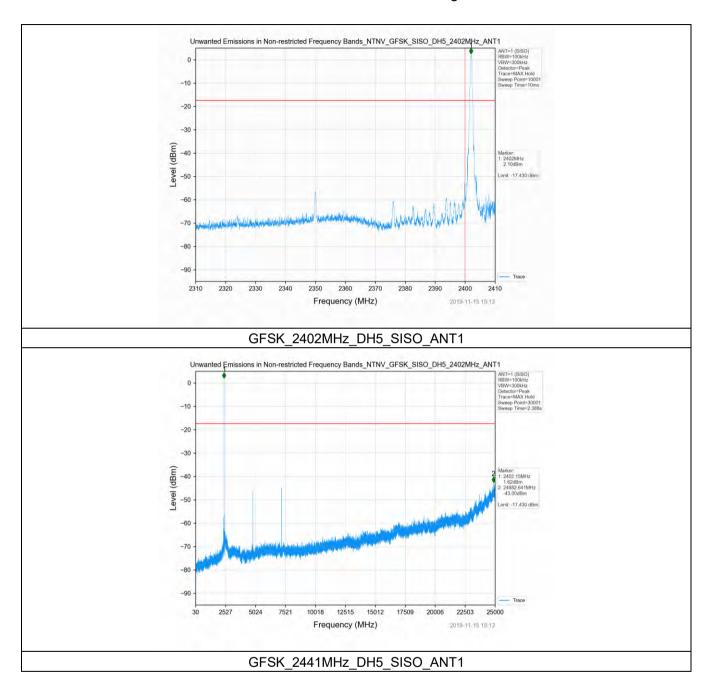
3.2 Test Graph







Report No.: SZEM191102018701 Page: 62 of 88



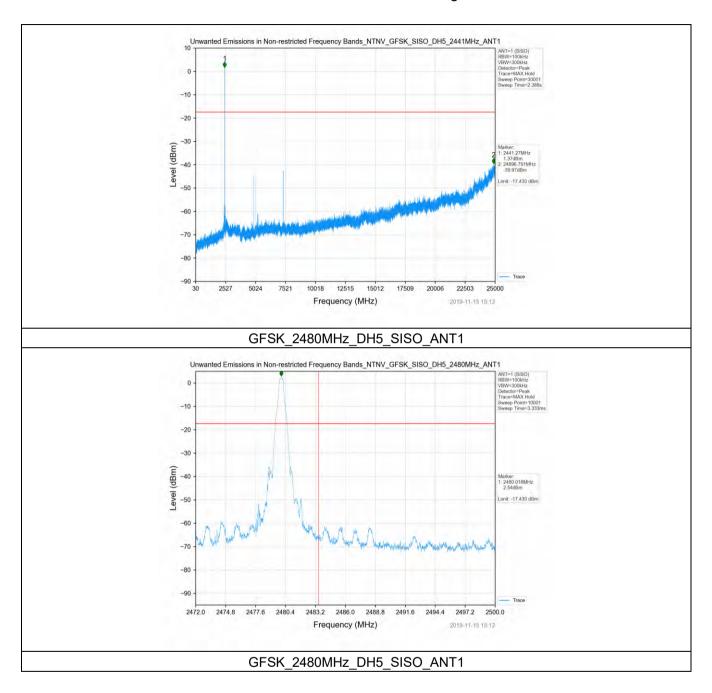




Shenzhen B

SGS-CSTC Standards Technical Services Co., Ltd. Shenzhen Branch

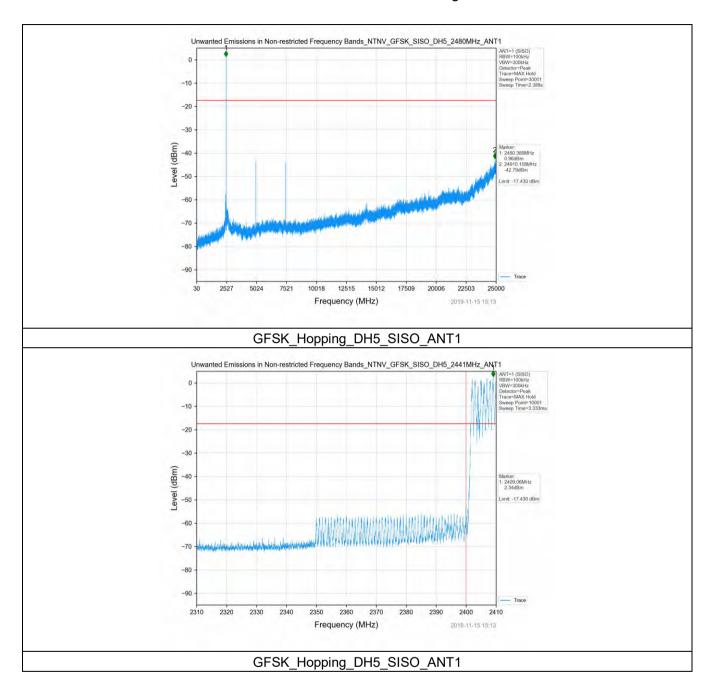
Report No.: SZEM191102018701 Page: 63 of 88







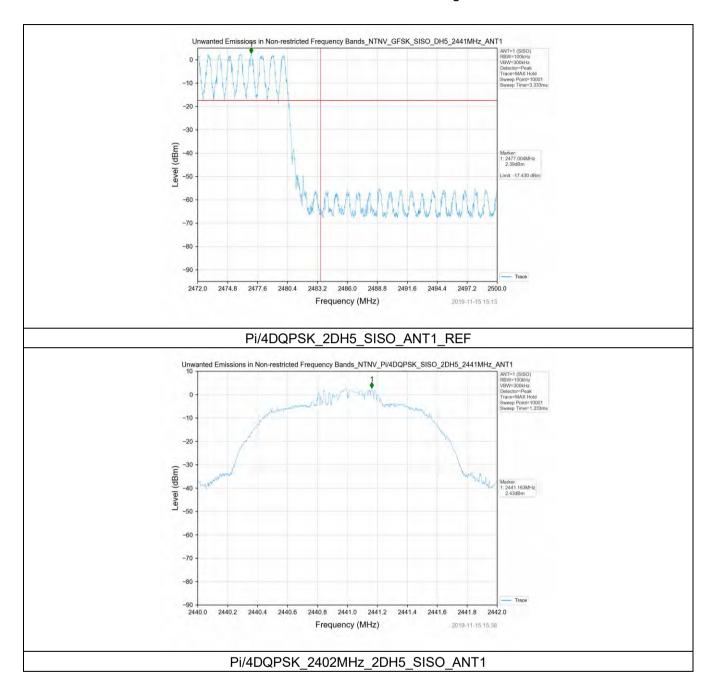
Report No.: SZEM191102018701 Page: 64 of 88







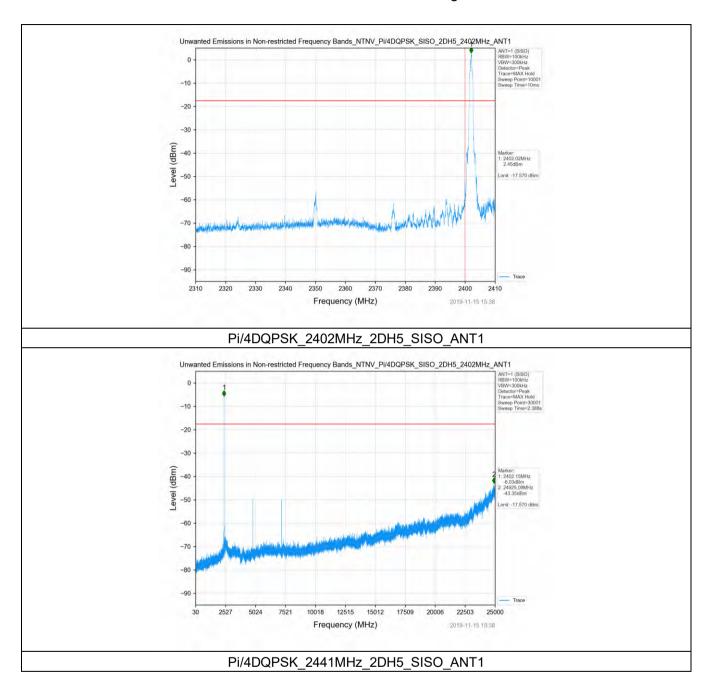
Report No.: SZEM191102018701 Page: 65 of 88







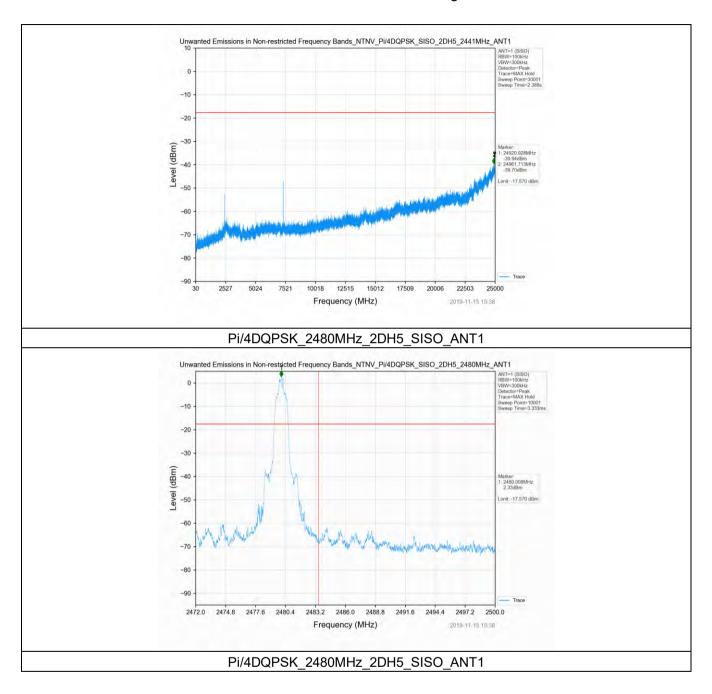
Report No.: SZEM191102018701 Page: 66 of 88







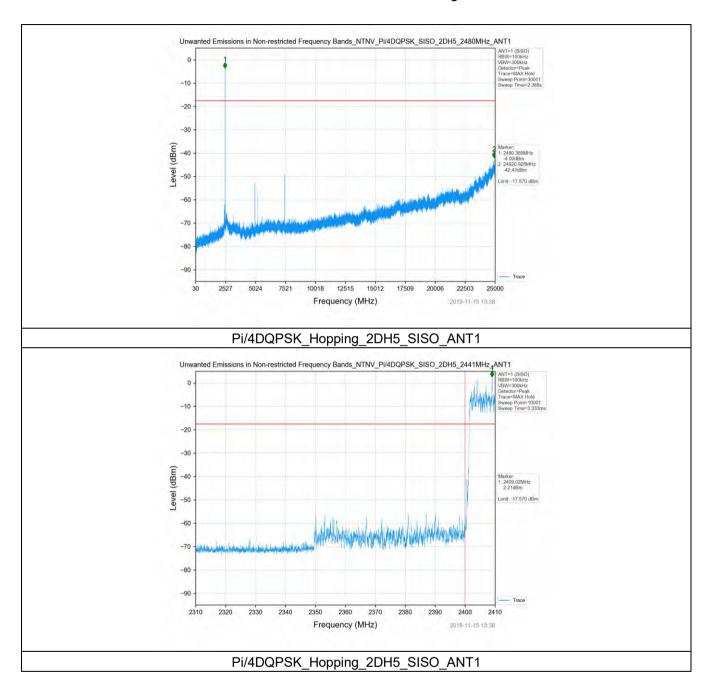
Report No.: SZEM191102018701 Page: 67 of 88







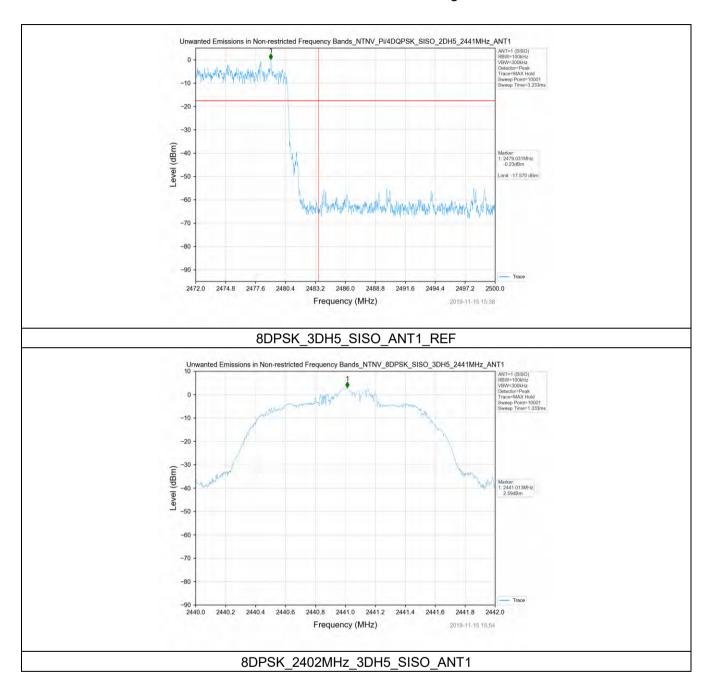
Report No.: SZEM191102018701 Page: 68 of 88







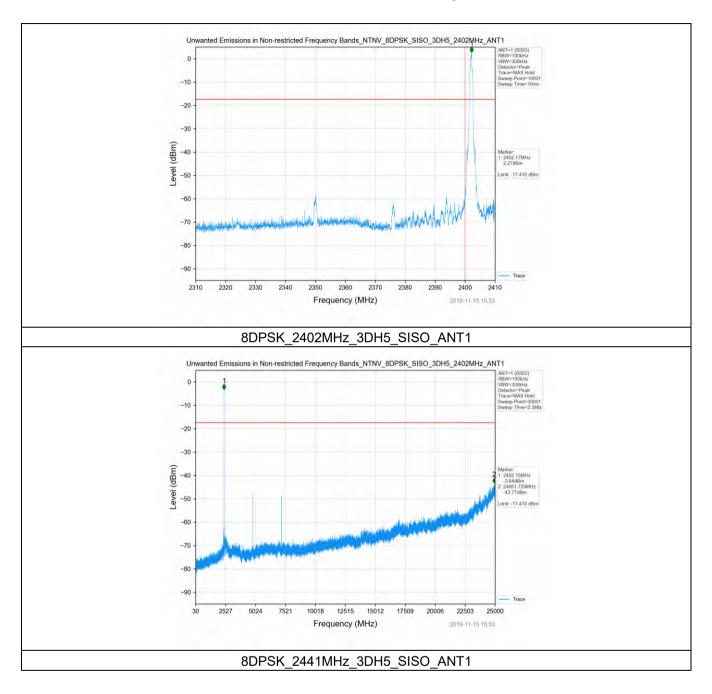
Report No.: SZEM191102018701 Page: 69 of 88







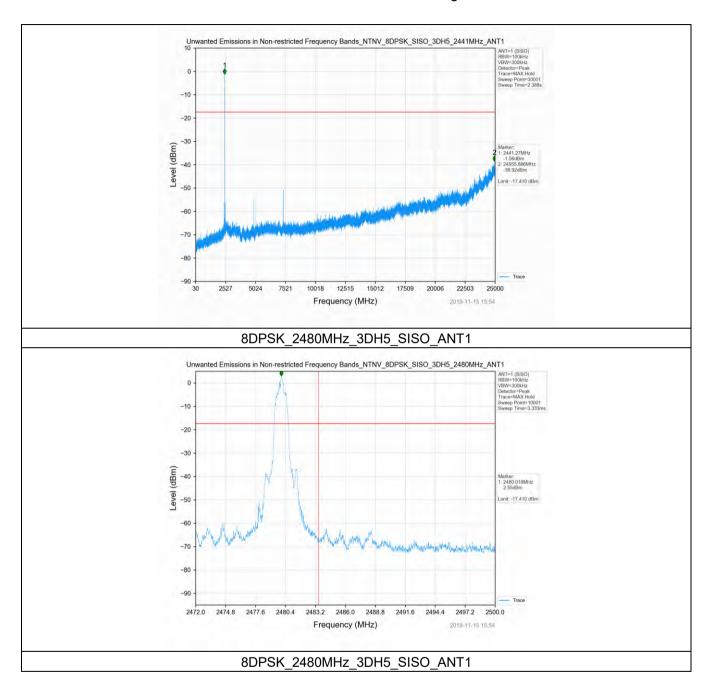
Report No.: SZEM191102018701 Page: 70 of 88







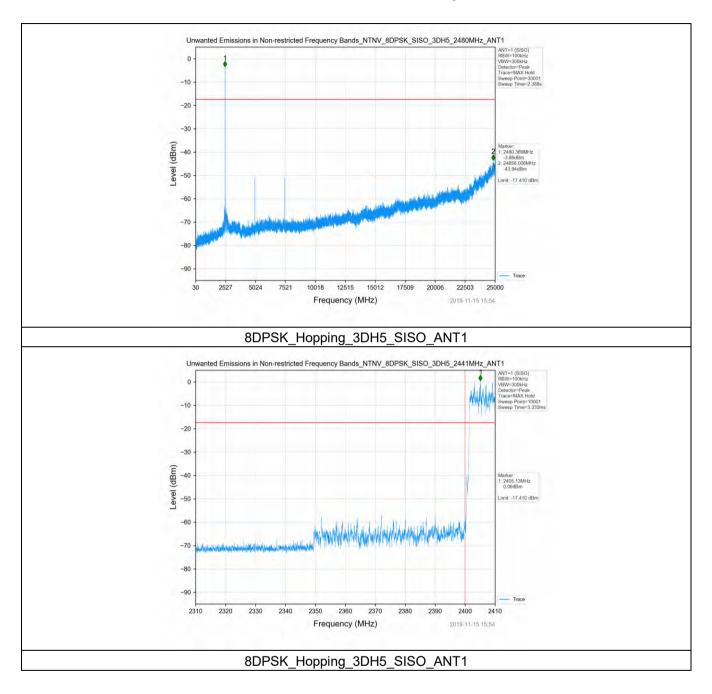
Report No.: SZEM191102018701 Page: 71 of 88







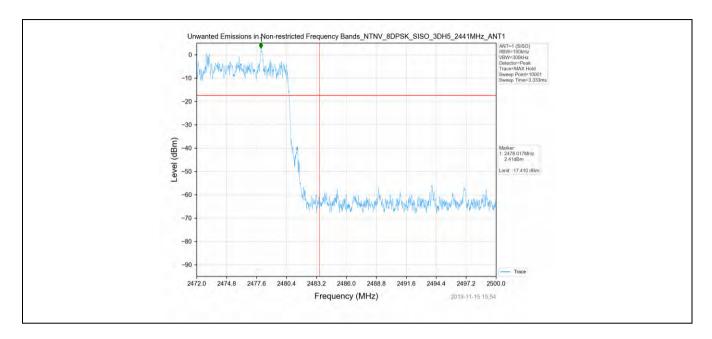
Report No.: SZEM191102018701 Page: 72 of 88







Report No.: SZEM191102018701 Page: 73 of 88





Unless otherwise agreed in writing, this document is issued by the Company subject to its General Conditions of Service printed overleaf, available on request or accessible at http://www.sgs.com/en/Terms-and-Conditions.aspx and, for electronic Documents, subject to Terms and Conditions/Terms-end-Conditions.aspx and, for electronic format documents, subject to Terms and Conditions/Terms-end-Conditions/Terms



Report No.: SZEM191102018701 Page: 74 of 88

4. Carrier frequency separation

4.1 Test Result

Test Mode	ТХ Туре	ANT No.	Channel Separation (MHz)	20dB Bandwidth (MHz)	Limits (MHz)	Verdict
GFSK	SISO	1	0.999	1.045	≥0.697	PASS
Pi/4DQPSK	SISO	1	0.999	1.185	≥0.790	PASS
8DPSK	SISO	1	1.014	1.195	≥0.797	PASS

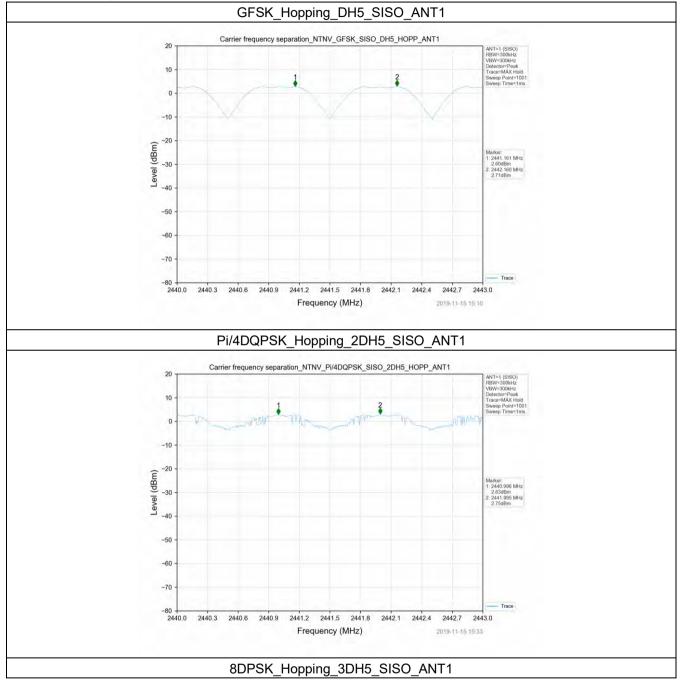


Unless otherwise agreed in writing, this document is issued by the Company subject to its General Conditions of Service printed overleaf, available on request or accessible at http://www.sgs.com/en/Terms-and-Conditions.aspx and, for electronic Documents, subject to Terms and Conditions/Terms-end-Conditi



Report No.: SZEM191102018701 Page: 75 of 88

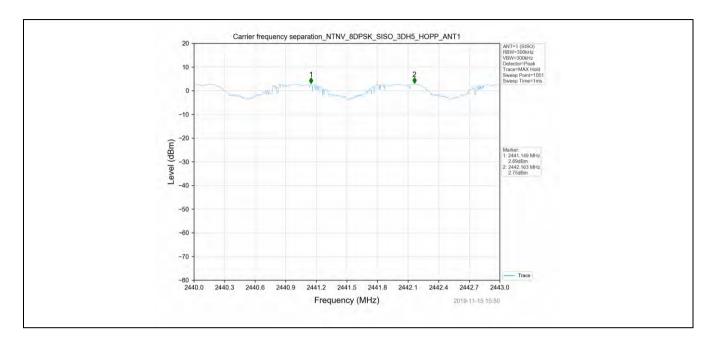
4.2 Test Graph







Report No.: SZEM191102018701 Page: 76 of 88





Unless otherwise agreed in writing, this document is issued by the Company subject to its General Conditions of Service printed overleaf, available on request or accessible at http://www.sgs.com/en/Terms-and-Conditions.aspx and, for electronic format documents, subject to Terms and Conditions for Electronic Documents at http://www.sgs.com/en/Terms-and-Conditions/Terms-e-Document.aspx. Attention is drawn to the limitation of liability, indemnification and jurisdiction issues defined therein. Any holder of this document is advised that information contained hereon reflects the Company's findings at the time of its intervention only and within the limits of Client's instructions, if any. The Company's sole responsibility is to its Client and this document does not excore the reproduced except in full, without prior written approval of the Company, Any unauthorized alteration, forgery or faisification of the content or appearance of this document is unlawful and offenders may be prosecuted to the fullest extent of the law. Unless otherwise stated the results shown in this terreport refor only to the sample(s) testing unspection report & certificate, please contact us at telephone; (86-765) 8307 1443, or email: <u>CN.Doccheck@ess.com</u>



Report No.: SZEM191102018701 Page: 77 of 88

5. Number of hopping frequencies

5.1 Test Result

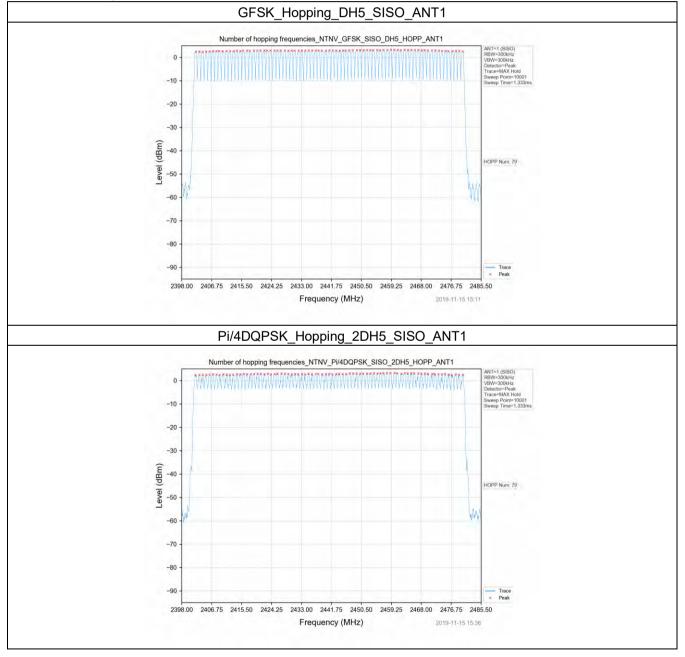
Test Mode	ТХ Туре	ANT No.	Num of Hopping Frequencies	Limits	Verdict
GFSK	SISO	1	79	≥15	PASS
Pi/4DQPSK	SISO	1	79	≥15	PASS
8DPSK	SISO	1	79	≥15	PASS

5.2 Test Graph

检验检测专用章 spection & Testing Services

ds Technical

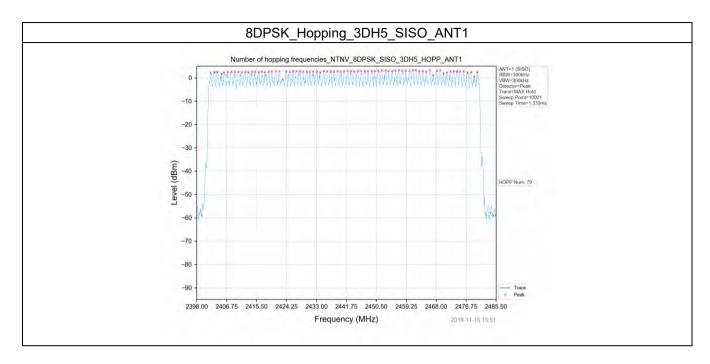
Shenzhen P



Unless otherwise agreed in writing, this document is issued by the Company subject to its General Conditions of Service printed overleaf, available on request or accessible at <u>http://www.sgs.com/en/Terms-and-Conditions.aspx</u> and, for electronic format documents, subject to Terms and Conditions for Electronic Documents at <u>http://www.sgs.com/en/Terms-and-Conditions/Terms-e-Document.aspx</u>. Attention is drawn to the limitation of liability, indemnification and jurisdiction issues defined therein. Any holder of this document is advised that information contained hereon reflects the Company's findings at the time of its intervention only and within the limits of Client's instructions, if any. The Company's sole responsibility is to its Client and this document does not exoner the approval of the Company. Any unauthorized alteration, forgery or falsification of the content or appearance of this document is unlawful and offenders may be prosecuted to the fullest extent of the law. Unless otherwise stated the results shown in this test report refer only to the sample(s) tested and such sample(s) are retained for 30 days only. Attention. To check the authenticity of testing imspection report & certificate, please contact us at telephone: (86-755) 8307 1443, or email: <u>OH. Doccheck@sus.com</u> No.1 Workshop, M-10, Midde Section, Science & Technology Park, Shenzhen, China 518057 t (86-755) 26012053 f (86-755) 26710594 www.sgsgroup.com.cn 中国 • 深圳 • 科技图中区M-10栋一号厂房 邮编: 518057 t (86-755) 26012053 f (86-755) 26710594 sgs.com



Report No.: SZEM191102018701 Page: 78 of 88





Unless otherwise agreed in writing, this document is issued by the Company subject to its General Conditions of Service printed overleaf, available on request or accessible at http://www.sgs.com/en/Terms-and-Conditions.aspx and, for electronic Documents, subject to Terms and Conditions/Terms-end-Conditi



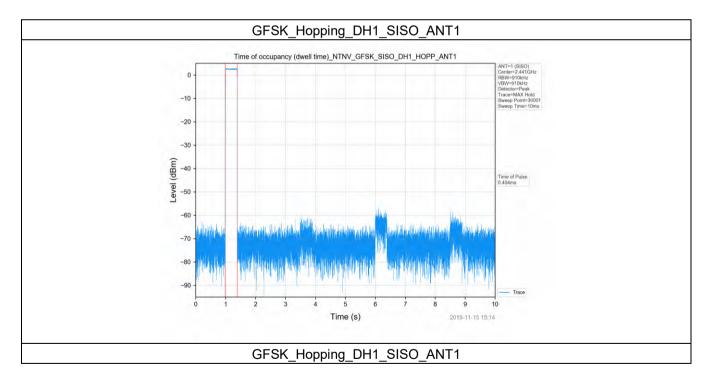
Report No.: SZEM191102018701 Page: 79 of 88

6. Time of occupancy (dwell time)

6.1 Test Result

Test Mode	Packet Type	ТХ Туре	ANT No.	Duration of Single Pulse (ms)	Obese rvation Period (s)	Num of Pulse in Observatio n Period	Dwell Time (ms)	Limits (ms)	Verdict
GFSK	DH1	SISO	1	0.404	31.6	166	67.064	≤400	PASS
	DH3	SISO	1	1.660	31.6	105	174.300	≤400	PASS
	DH5	SISO	1	2.908	31.6	87	252.996	≤400	PASS
Pi/4DQPSK	2DH1	SISO	1	0.414	31.6	156	64.584	≤400	PASS
	2DH3	SISO	1	1.666	31.6	96	159.936	≤400	PASS
	2DH5	SISO	1	2.914	31.6	85	247.690	≤400	PASS
8DPSK	3DH1	SISO	1	0.414	31.6	160	66.240	≤400	PASS
	3DH3	SISO	1	1.664	31.6	106	176.384	≤400	PASS
	3DH5	SISO	1	2.914	31.6	91	265.174	≤400	PASS

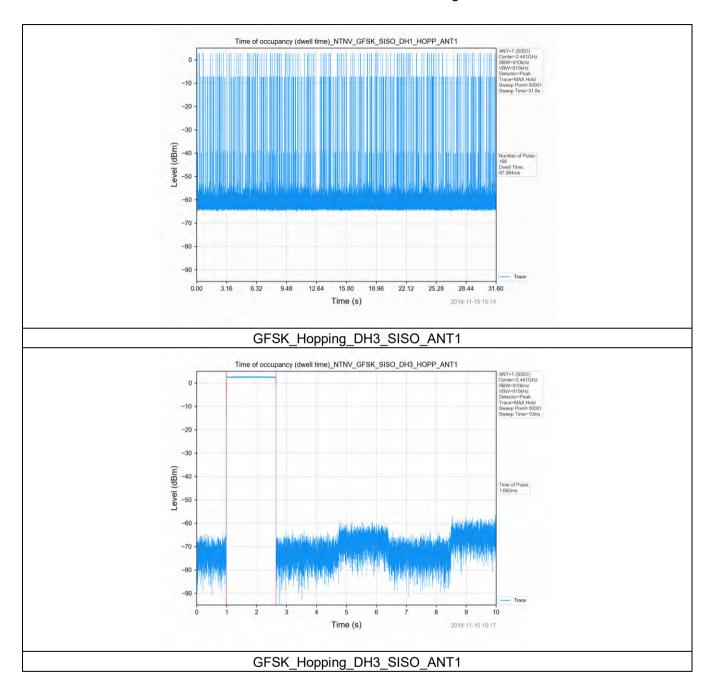
6.2 Test Graph







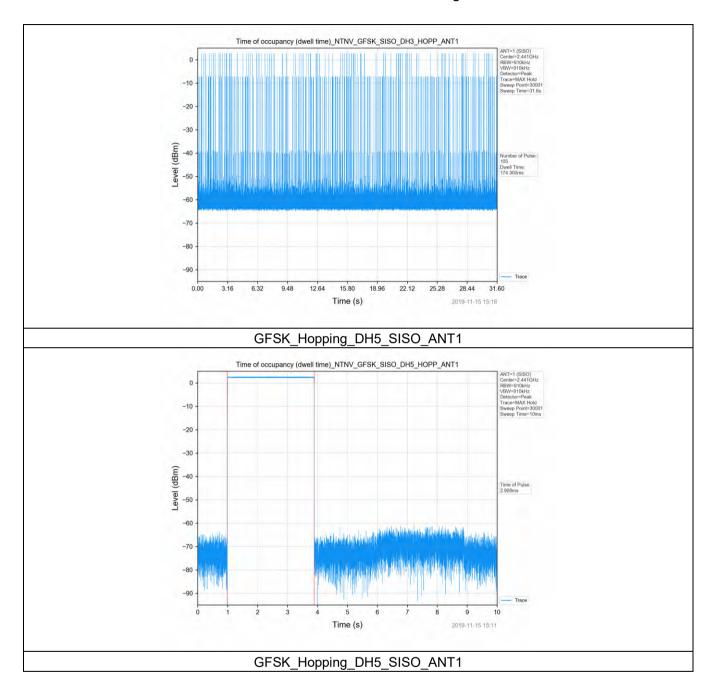
Report No.: SZEM191102018701 Page: 80 of 88







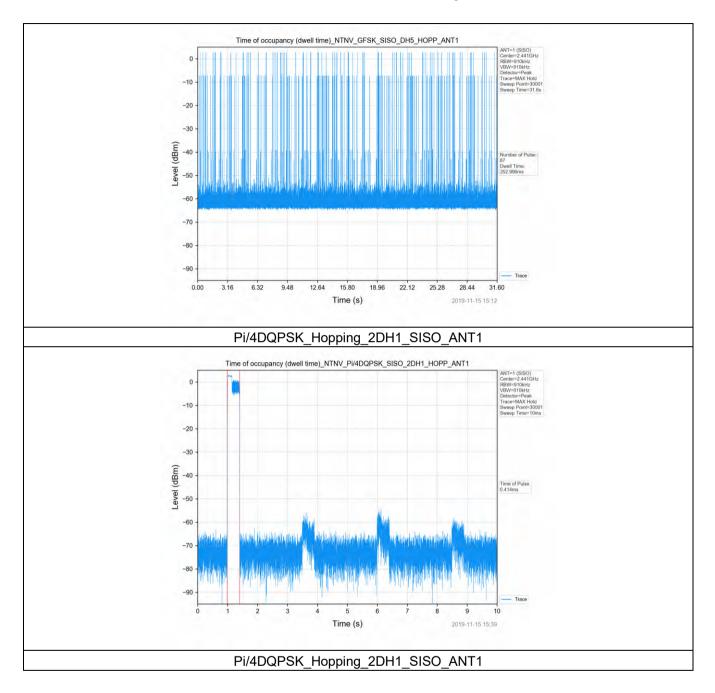
Report No.: SZEM191102018701 Page: 81 of 88







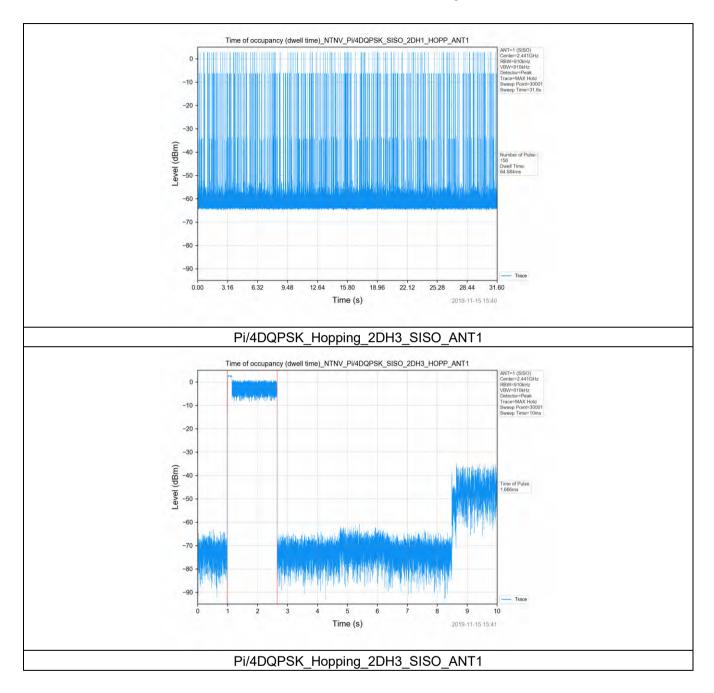
Report No.: SZEM191102018701 Page: 82 of 88







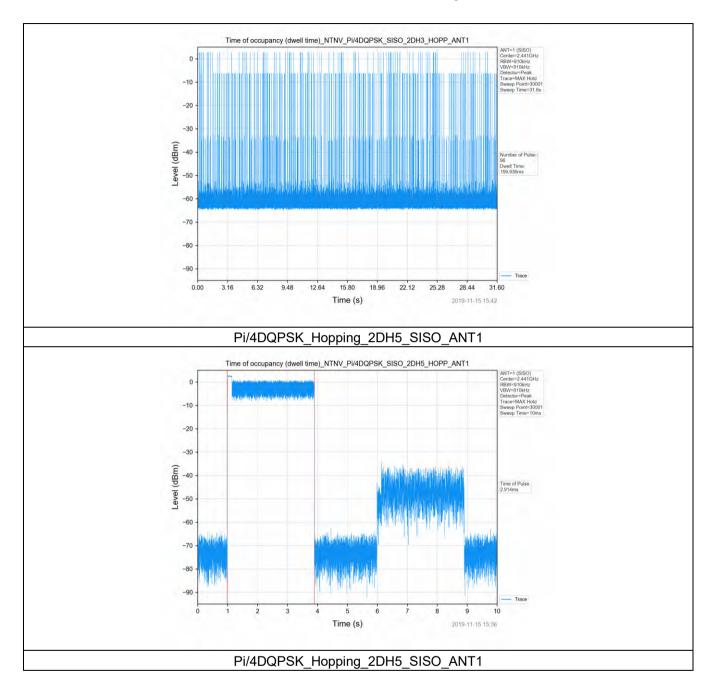
Report No.: SZEM191102018701 Page: 83 of 88







Report No.: SZEM191102018701 Page: 84 of 88



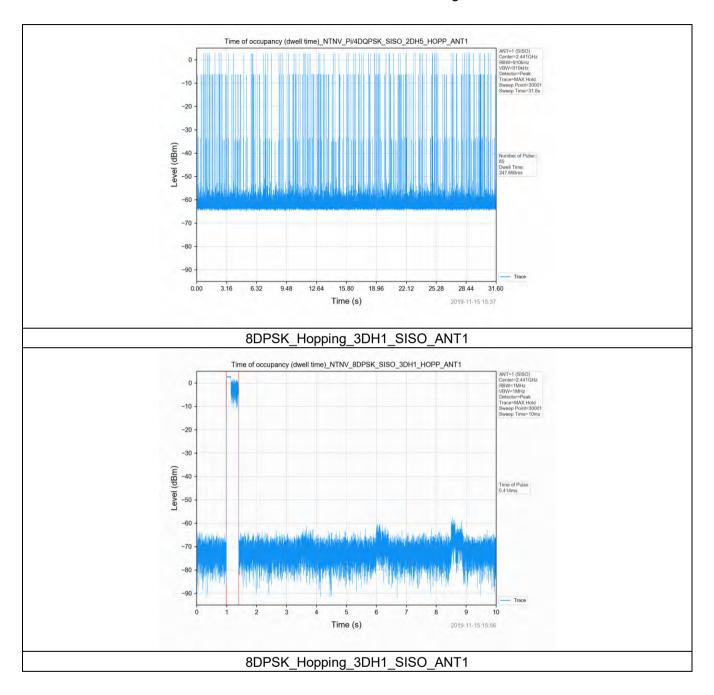




Shenzhen 8

SGS-CSTC Standards Technical Services Co., Ltd. Shenzhen Branch

Report No.: SZEM191102018701 Page: 85 of 88



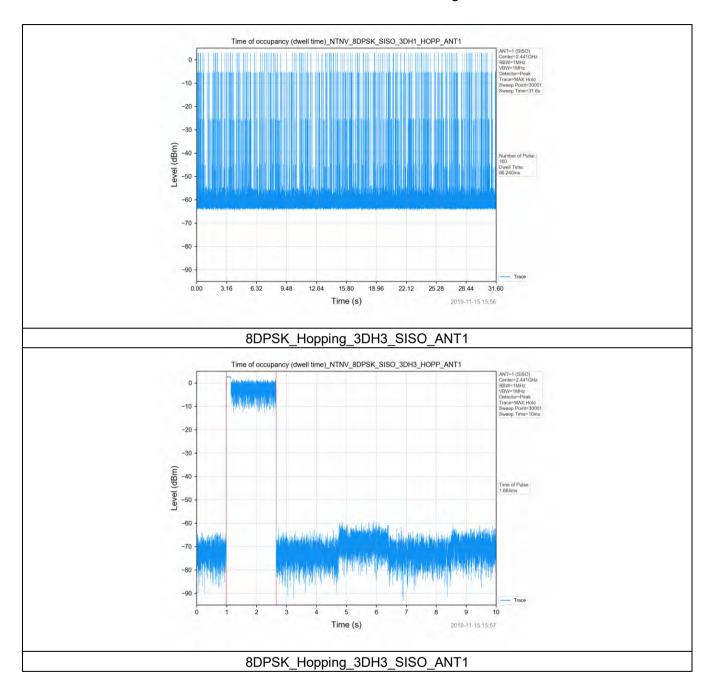




Shenzhen 8

SGS-CSTC Standards Technical Services Co., Ltd. Shenzhen Branch

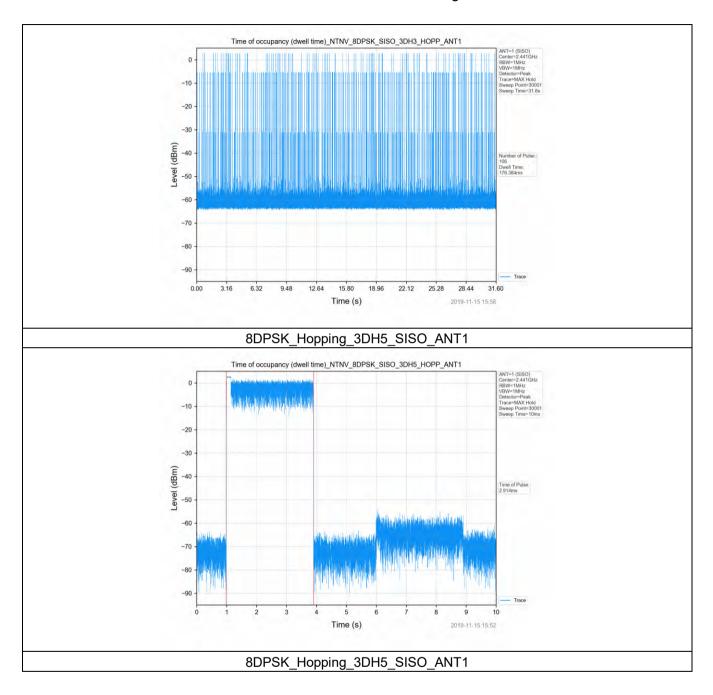
Report No.: SZEM191102018701 Page: 86 of 88







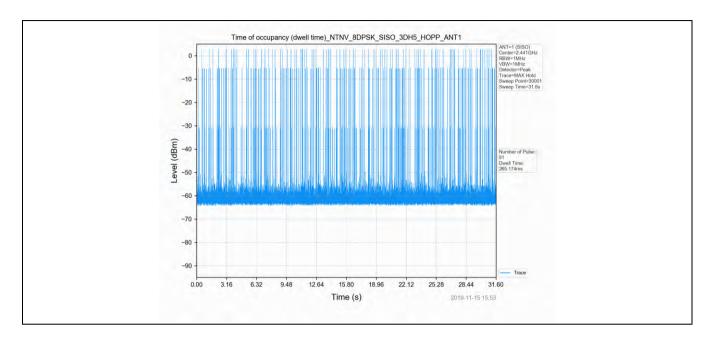
Report No.: SZEM191102018701 Page: 87 of 88







Report No.: SZEM191102018701 Page: 88 of 88



- End of the Report -



Unless otherwise agreed in writing, this document is issued by the Company subject to its General Conditions of Service printed overleaf, available on request or accessible at http://www.sgs.com/en/Terms-and-Conditions.aspx and, for electronic format documents, subject to Terms and Conditions for Electronic Documents at http://www.sgs.com/en/Terms-and-Conditions/Terms-e-Documents. Attention is drawn to the limitation of liability, indemnification and jurisdiction issues defined therein. Any holder of this document is advised that information contained hereon reflects the Company's findings at the time of its intervention only and within the limits of Client's instructions, if any. The Company's sole responsibility is to its Client and this document does not excorate parties to a transaction from exercising all their rights and obligations under the transaction documents. This document is unlawful and offenders may be prosecuted to the fullest extent of the law. Unless otherwise stated the results shown in this test report refer only to the sample(s) test he auth and sole approves on the sample(s) test report access the subsection report & certificate, please contact us at telephone (86-765) 8307 1443, or email: (M. Doccheck@ess.com