COMPANY CONFIDENTIAL COMPANY CONFIDENTIAL	Aegex10 Labelling Instruction - WLA			Document Nr.: AEG-PPW-020
Quality Management	Issue Date:	Rev. Date:	Revision Nr.:	Responsible:
System	31. Mar 2016.	31. Mar 2016	01.01	Endre Surinya

1. SPECIFICATIONS

This specification is to introduce the parts of the non-removable labels of aegex10 and their association product locations.

Type label $(40 \times 25 \text{mm})$:




Figure 1: Type label with FCC ID & IC identifiers

Sales box label (85 \times 55mm):



Figure 2: Sales box label with FCC ID and IC identifiers

COMPANY CONFIDENTIAL COMPANY CONFIDENTIAL	Aegex10 Labelling Instruction - WLA			Document Nr.: AEG-PPW-020
Quality Management	Issue Date:	Rev. Date:	Revision Nr.:	Responsible:
System	31. Mar 2016.	31. Mar 2016	01.01	Endre Surinya

Definition of fields:

- Model: "aegex10" written this way
- Variant: variant printed based on SKU code from the BOM
- S/N: 10 character running serial number
- <u>IMEI:</u> IMEI of modems if included, in case of WLAN versions this row shall not be printed (keep empty)

FCC, IC ID-s:

HW Part number	FCC ID	IC ID	
IN10LTBC4BB0UC07.1	2AGVY-AEGEX10-LTB01	21074-AEG10-LTB1	
IN10WLAC4BB0UC07.1	2AGVY-AEGEX10-WLA01	21074-AEG10-WLA1	
IN10LTDC4BB0UC07.1	2AGVY-AEGEX10-LTD01	21074-AEG10-LTD1	

2D barcode content:

Device SN#modem IMEI#WLAN MAC ADDRESS#build ID#'AEGEX10'-variant BG52800074#862595020887325#80:D2:1D:65:82:C9#IN105001.1#AEGEX10-i1001 (In absence of any data, space character placeholder should be added)

Barcode type: Data matrix ISO/IEC 16022:2006 (approx. 8x8mm)
In case a field is not applicable (for instance no modem therefore no IMEI included) keep empty.

MFD: date of manufacturing (format: dd-mm-yyyy)

All other fields and images are fixed for all the type.

Device pictures



Figure 3: aegex10 front view

COMPANY CONFIDENTIAL COMPANY CONFIDENTIAL	Aegex10 Labelling Instruction - WLA			Document Nr.: AEG-PPW-020
Quality Management	Issue Date:	Rev. Date:	Revision Nr.:	Responsible:
System	31. Mar 2016.	31. Mar 2016	01.01	Endre Surinya



Figure 4: aegex10 tablet back view (with battery cover)

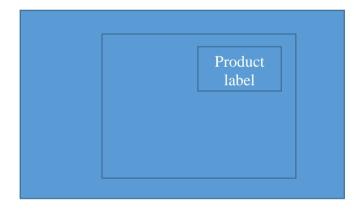


Figure 5: FCC & IC label location in battery cavity (without battery cover)

COMPANY CONFIDENTIAL COMPANY CONFIDENTIAL	Aegex10 Labelling Instruction - WLA			Document Nr.: AEG-PPW-020
Quality Management	Issue Date:	Rev. Date:	Revision Nr.:	Responsible:
System	31. Mar 2016.	31. Mar 2016	01.01	Endre Surinya

Sales box label




Figure 6: aegex10 sales box FCC & IC label location

COMPANY CONFIDENTIAL COMPANY CONFIDENTIAL	Aegex10 Labelling Instruction - WLA			Document Nr.: AEG-PPW-020
Quality Management	Issue Date:	Rev. Date:	Revision Nr.:	Responsible:
System	31. Mar 2016.	31. Mar 2016	01.01	Endre Surinya

2. Record of Changes:

Rev. Number :	Rev. Date:	Add / Change / Delete	Description of Change	Approved by
01.	31. Mar 2016	Add	Created a new document	<u>László Molnár</u>
02.				
03.				
04.				
05.				
06.				
07.				
08.				
09.				