COMPANY CONFIDENTIAL	Aegex10 Labelling Instruction - Sierra			Document Nr.: AEG-PPW-021
Quality Management	Issue Date:	Rev. Date:	Revision Nr.:	Responsible:
System	31 Mar 2016.	12 May 2016	01.02	Endre Surinya

1. SPECIFICATIONS

This specification is to introduce the parts of the non-removable labels of aegex10 and their association product locations.

Type label (40 x 25mm):



Figure 1: Type label with FCC ID & IC identifiers

Sales box label (85 x 55mm):




Figure 2: Sales box label with FCC ID and IC identifiers

Definition of fields:

- <u>Model:</u> "aegex10" written this way
- Variant: variant printed based on SKU code from the BOM
- <u>S/N:</u> 10 character running serial number

COMPANY CONFIDENTIAL	Aegex10 Labelling Instruction - Sierra			Document Nr.: AEG-PPW-021
Quality Management	Issue Date:	Rev. Date:	Revision Nr.:	Responsible:
System	31 Mar 2016.	12 May 2016	01.02	Endre Surinya

• <u>IMEI:</u> IMEI of modems if included, in case of WLAN versions this row shall not be printed (keep empty)

FCC, IC ID-s:

HW Part number	FCC ID	IC ID
IN10LTBC4BB0UC07.1	2AGVY-AEGEX10-LTB01	21074-AEG10-LTB1
IN10WLAC4BB0UC07.1	2AGVY-AEGEX10-WLA01	21074-AEG10-WLA1
IN10LTDC4BB0UC07.1	2AGVY-AEGEX10-LTD01	21074-AEG10-LTD1

2D barcode content:

Device SN#modem IMEI#WLAN MAC ADDRESS#build ID#'AEGEX10'-variant BG52800074#862595020887325#80:D2:1D:65:82:C9#IN105001.1#AEGEX10-i1001 (In absence of any data, space character placeholder should be added)

Barcode type: Data matrix ISO/IEC 16022:2006 (approx. 11x11mm) In case a field is not applicable (for instance no modem therefore no IMEI included) keep empty.

MFD: date of manufacturing (format: dd-mm-yyyy)

All other fields and images are fixed for all the type.

Device pictures



Figure 3: aegex10 front view

COMPANY CONFIDENTIAL	Aegex10 Labelling Instruction - Sierra			Document Nr.: AEG-PPW-021
Quality Management	Issue Date:	Rev. Date:	Revision Nr.:	Responsible:
System	31 Mar 2016.	12 May 2016	01.02	Endre Surinya




Figure 4: aegex10 tablet back view

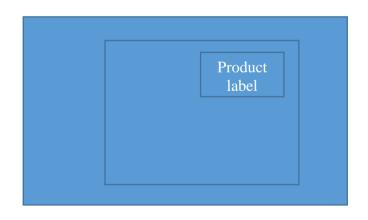


Figure 5: FCC & IC label location in battery cavity

COMPANY CONFIDENTIAL	Aegex10 Labelling Instruction - Sierra			Document Nr.: AEG-PPW-021
Quality Management	Issue Date:	Rev. Date:	Revision Nr.:	Responsible:
System	31 Mar 2016.	12 May 2016	01.02	Endre Surinya

Sales box label




Figure 6: aegex10 sales box FCC & IC label location

COMPANY CONFIDENTIAL	Aegex10 Labelling Instruction - Sierra			Document Nr.: AEG-PPW-021
Quality Management	Issue Date:	Rev. Date:	Revision Nr.:	Responsible:
System	31 Mar 2016.	12 May 2016	01.02	Endre Surinya

2. Record of Changes:

Rev. Number :	Rev. Date:	Add / Change / Delete	Description of Change	Approved by
01.	31 Mar 2016	Add	Created a new document	László Molnár
02.	12 May 2016	Change	Changed images due to "contains FCC and IC ID-s"	<u>László Molnár</u>
03.				
04.				
05.				
06.				
07.				
08.				
09.				