

Figure 1: inside of device



Figure 2: Top of main PCB




Figure 3: Bottom of main PCB




Figure 4: RFID PCB - Top




Figure 5: RFID PCB - Bottom




Figure 5: Encoder PCB – Top



Figure 6: Encoder PCB – Bottom



Figure 6: Cellular Antenna – Top



Figure 6: Cellular Antenna – Bottom