

No. 1 Workshop, M-10, Middle Section, Science & Technology Park,

District Shenzhen, China 518057

Telephone: +86 (0) 755 2601 2053 Report No.: SZEM151200759302

Fax: +86 (0) 755 2671 0594 Page: 1 of 16

Human Exposure Report

Application No.: SZEM1512008051PS **Applicant:** Parrot Drones SAS

Address of Applicant: 174 Quai de Jemmapes Pairs 75010 France

Manufacturer: Fujikon Industrial Company Limited

Address of Manufacturer: 16/F., Tower 1, Grand Central Plaza, 138 Shatin Rural Committee Road,

New Territories, Hong Kong

Factory: Charter Media (Dongguan) Company Limited

Address of Factory: Daibandi Industrial Zone, Daning District, Humen Town, Dongguan City,

Guangdong Province, P.R.C.

Equipment Under Test (EUT):

EUT Name: Wireless Charger

Model No.: WCH01

Trade Mark: Parrot

FCC ID: 2AG6IWCH01

Standards: 47 CFR PART 1, Subpart I, Section 1.1310

Date of Receipt: 2015-12-29

Date of Test: 2016-01-04 to 2016-01-12

Date of Issue: 2016-01-27

Test Result : Pass*

Authorized Signature:



Starry Li EMC Laboratory Project Engineer

This document is issued by the Company subject to its General Conditions of Service printed overleaf, available on request or accessible at www.sgs.com/terms_and_conditions.htm and, for electronic format documents, subject to Terms and Conditions for Electronic Documents at www.sgs.com/terms_e-document.htm. Attention is drawn to the limitation of liability, indemnification and jurisdiction sissues defined therein. Any holder of this document is advised that information contained hereon reflects the Company's findings at the time of its intervention only and within the limits of Client's instructions, if any. The Company's sole responsibility is to its Client and this document does not exonerate parties to a transaction from exercising all their rights and obligations under the transaction documents. This document cannot be reproduced except in full, without prior written approval of the Company. Any unauthorized alteration, forgery or falsification of the content or appearance of this document is unlawful and offenders may be prosecuted to the fullest extent of the law. Unless otherwise stated the results shown in this test report refer only to the sample(s) tested and such sample(s) are retained for 90 days only

^{*} This report is just a test result base on the test method and limit requirement shown in the form on the second page. The report must not be used by the client to claim product certification, approval, or endorsement by NVLAP, NIST, or any agency of the federal government..



Report No.: SZEM151200759302

Page: 2 of 16

2 Contents

1 COVER PAGE 2 CONTENTS			Page
3 GENERAL INFORMATION 3.1 DETAILS OF E.U.T. 3.2 DESCRIPTION OF SUPPORT UNITS 3.3 TEST LOCATION 3.4 TEST FACILITY 3.5 DEVIATION FROM STANDARDS 3.6 ABNORMALITIES FROM STANDARD CONDITIONS 4 EQUIPMENTS USED DURING TEST 5.1 RF EXPOSURE TEST 5.1.1 E.U.T. Operation Operating Environment: EUT Operation: 5.1.2 Measurement Data 6 PHOTOGRAPHS 6.1 TEST PHOTOS	1	1 COVER PAGE	1
3 GENERAL INFORMATION 3.1 DETAILS OF E.U.T. 3.2 DESCRIPTION OF SUPPORT UNITS 3.3 TEST LOCATION 3.4 TEST FACILITY 3.5 DEVIATION FROM STANDARDS 3.6 ABNORMALITIES FROM STANDARD CONDITIONS 4 EQUIPMENTS USED DURING TEST 5.1 RF EXPOSURE TEST 5.1.1 E.U.T. Operation Operating Environment: EUT Operation: 5.1.2 Measurement Data 6 PHOTOGRAPHS 6.1 TEST PHOTOS	2	2 CONTENTS	
3.1 DETAILS OF E.U.T. 3.2 DESCRIPTION OF SUPPORT UNITS 3.3 TEST LOCATION. 3.4 TEST FACILITY 3.5 DEVIATION FROM STANDARDS 3.6 ABNORMALITIES FROM STANDARD CONDITIONS. 4 EQUIPMENTS USED DURING TEST 5.1 RF EXPOSURE TEST 5.1.1 E.U.T. Operation Operating Environment: EUT Operation: 5.1.2 Measurement Data 6 PHOTOGRAPHS 6.1 TEST PHOTOS	2		
3.2 DESCRIPTION OF SUPPORT UNITS 3.3 TEST LOCATION	ა		
3.3 TEST LOCATION 3.4 TEST FACILITY 3.5 DEVIATION FROM STANDARDS 3.6 ABNORMALITIES FROM STANDARD CONDITIONS 4 EQUIPMENTS USED DURING TEST 5.1 RF EXPOSURE TEST 5.1.1 E.U.T. Operation Operating Environment: EUT Operation: 5.1.2 Measurement Data 6 PHOTOGRAPHS 6.1 TEST PHOTOS		3.1 DETAILS OF E.U.T.	3
3.4 TEST FACILITY 3.5 DEVIATION FROM STANDARDS. 3.6 ABNORMALITIES FROM STANDARD CONDITIONS. 4 EQUIPMENTS USED DURING TEST. 5.1 RF EXPOSURE TEST. 5.1.1 E.U.T. Operation. Operating Environment: EUT Operation: 5.1.2 Measurement Data. 6 PHOTOGRAPHS. 6.1 TEST PHOTOS.			
3.5 DEVIATION FROM STANDARDS. 3.6 ABNORMALITIES FROM STANDARD CONDITIONS. 4 EQUIPMENTS USED DURING TEST. 5.1 RF EXPOSURE TEST. 5.1.1 E.U.T. Operation. Operating Environment:. EUT Operation:. 5.1.2 Measurement Data. 6 PHOTOGRAPHS. 6.1 TEST PHOTOS.			
3.6 ABNORMALITIES FROM STANDARD CONDITIONS. 4 EQUIPMENTS USED DURING TEST. 5.1 RF EXPOSURE TEST. 5.1.1 E.U.T. Operation. Operating Environment: EUT Operation: 5.1.2 Measurement Data. 6 PHOTOGRAPHS. 6.1 TEST PHOTOS.			
4 EQUIPMENTS USED DURING TEST 5 TEST RESULTS			
5 TEST RESULTS 5.1 RF EXPOSURE TEST		3.6 ABNORMALITIES FROM STANDARD CONDITIONS	4
5 TEST RESULTS 5.1 RF EXPOSURE TEST	4	4 EQUIPMENTS USED DURING TEST	4
5.1 RF Exposure test 5.1.1 E.U.T. Operation Operating Environment: EUT Operation: 5.1.2 Measurement Data. 6 PHOTOGRAPHS 6.1 Test Photos	•	2001 1121110 0025 5011110 1201 1111111111	
5.1 RF Exposure test 5.1.1 E.U.T. Operation Operating Environment: EUT Operation: 5.1.2 Measurement Data. 6 PHOTOGRAPHS 6.1 Test Photos	5	5 TEST RESULTS	5
5.1.1 E.U.T. Operation Operating Environment: EUT Operation: 5.1.2 Measurement Data. 6 PHOTOGRAPHS			
Operating Environment:			
EUT Operation: 5.1.2 Measurement Data. 6 PHOTOGRAPHS 6.1 Test photos			
5.1.2 Measurement Data 6 PHOTOGRAPHS 6.1 TEST PHOTOS			
6 PHOTOGRAPHS			
6.1 Test photos			
	6	6 PHOTOGRAPHS	8
		6.1 Test photos	S



Report No.: SZEM151200759302

Page: 3 of 16

3 General Information

3.1 Details of E.U.T.

Power Supply: Input voltage: DC5V 1A

Output voltage: DC5V 1A

Operation Frequency: 105kHz-205kHz

USB Cable: USB cable: 130cm,unshielded

3.2 Description of Support Units

The EUT has been tested with associated equipment below.

Description	Manufacturer	Model No.		
Adapter	Apple	A1357 W010A051		
Earphone	Supplied by client	N/A		
Cement resistor	Supplied by SGS	REF. No.:SEA0600		
Wireless charging receiver	Supplied by client	N/A		

3.3 Test Location

All tests were performed at:

SGS-CSTC Standards Technical Services Co., Ltd., Shenzhen Branch E&E Lab,

No. 1 Workshop, M-10, Middle section, Science & Technology Park, Shenzhen, Guangdong, China 518057.

Tel: +86 755 2601 2053 Fax: +86 755 2671 0594

No tests were sub-contracted.



Report No.: SZEM151200759302

Page: 4 of 16

3.4 Test Facility

The test facility is recognized, certified, or accredited by the following organizations:

CNAS (No. CNAS L2929)

CNAS has accredited SGS-CSTC Standards Technical Services Co., Ltd. Shenzhen Branch EMC Lab to ISO/IEC 17025:2005 General Requirements for the Competence of Testing and Calibration Laboratories (CNAS-CL01 Accreditation Criteria for the Competence of Testing and Calibration Laboratories) for the competence in the field of testing.

A2LA (Certificate No. 3816.01)

SGS-CSTC Standards Technical Services Co., Ltd., Shenzhen EMC Laboratory is accredited by the American Association for Laboratory Accreditation(A2LA). Certificate No. 3816.01.

VCC

The 10m Semi-anechoic chamber and Shielded Room of SGS-CSTC Standards Technical Services Co., Ltd. have been registered in accordance with the Regulations for Voluntary Control Measures with Registration No.: G-823, R-4188, T-1153 and C-2383 respectively.

• FCC - Registration No.: 556682

SGS-CSTC Standards Technical Services Co., Ltd., Shenzhen EMC Laboratory has been registered and fully described in a report filed with the (FCC) Federal Communications Commission. The acceptance letter from the FCC is maintained in our files. Registration No.: 556682.

Industry Canada (IC)

The 3m Semi-anechoic chambers and the 10m Semi-anechoic chambers of SGS-CSTC Standards Technical Services Co., Ltd. Shenzhen Branch EMC Lab have been registered by Certification and Engineering Bureau of Industry Canada for radio equipment testing with Registration No.: 4620C-2, 4620C-3.

3.5 Deviation from Standards

None.

3.6 Abnormalities from Standard Conditions

None.

4 Equipments Used during Test

Item	Test Equipment	Manufacturer	Model No.	Inventory No.	Cal.Due date (yyyy-mm-dd)
1	3m Semi-Anechoic Chamber	ETS-LINDGREN	N/A	SEL0017	2016-06-10
2	Electric Filed Meter	Schaffner	EMC20	EMC068	2016-05-08
3	DC Electronic Load	PRODIGIT	3302F	30802F00533	2016-12-05



Report No.: SZEM151200759302

Page: 5 of 16

5 Test Results

5.1 RF Exposure test

Test Requirement: 47 CFR PART 1, Subpart I, Section 1.1310

Measurement Distance: 10cm

Test voltage: AC 120V 60Hz

Limit:

Frequency range (MHz)	Electric field strength (V/m)	Magnetic field strength (A/m)	Power density (mW/cm ²)	Averaging time (minutes)				
	(A) Limits for Occupational/Controlled Exposures							
0.3-3.0	614	1.63	*(100)	6				
3.0-30	1842/f	4.89/f	*(900/f ²)	6				
30-300	61.4	0.163	1.0	6				
300-1500	/	/	f/300	6				
1500-100,000	/	/	5	6				
	(B) Limits for Genera	l Population/Uncontrolle	ed Exposure					
0.3-1.34	614	1.63	*(100)	30				
1.34-30	824/f	2.19/f	*(180/f ²)	30				
30-300	27.5	0.073	0.2	30				
300-1500	/	/	f/1500	30				
1500-100,000	/	/	1.0	30				

F=frequency in MHz

RF exposure compliance will need to be determined with respect to 1.1307(c) and (d) of the FCC rules. The emissions should be within the limits at 300kHz in Table 1 of 1.1310(use the 300kHz limits for 150kHz:614V/m,1.63A/m).

5.1.1 E.U.T. Operation

Operating Environment:

Temperature: 24.0 °C Humidity: 52 % RH Atmospheric Pressure: 1015 mbar

EUT Operation:

This device has been tested the worst status of full load and the device has been tested with mobile phone at zero charge, intermediate charge, and full charge.

^{*=}Plane-wave equivalent power density



Report No.: SZEM151200759302

Page: 6 of 16

5.1.2 Measurement Data

1:Output Voltage=DC 5V; The max output power =5W;Calculation of resistor value=9.78 Ω Electric Field Emissions

Test Position	Test Distance	Probe Measure Result	Limit	30% Limit	
	(cm)	(V/m)	(V/m)	(V/m)	
Side 1	10	4.68	614	184.2	
Side 2	10	4.57	614	184.2	
Side 3	10	4.84	614	184.2	
Side 4	10	4.55	614	184.2	
Тор	10	5.37	614	184.2	
Bottom	10	3.28	614	184.2	

Magnetic Field Emissions

Test Position	Test Distance	Probe Measure Result	Limit	30% Limit
	(cm)	(A/m)	(A/m)	(A/m)
Side 1	10	0.0802	1.63	0.489
Side 2	10	0.0827	1.63	0.489
Side 3	10	0.0816	1.63	0.489
Side 4	10	0.0864	1.63	0.489
Тор	10	0.1081	1.63	0.489
Bottom	10	0.0614	1.63	0.489



Report No.: SZEM151200759302

Page: 7 of 16

2:Mobile phone has been charge at zero charge, intermediate charge, and full charge.

Electric Field Emissions

Test	Test Distance	Pro	Limit(V/m)/		
Position	(cm)	zero charge	intermediate charge	full charge	30%Limit(V/m)
Side 1	10	3.92	4.35	3.48	614
Side 2	10	3.85	4.42	3.74	614
Side 3	10	4.57	4.48	4.37	614
Side 4	10	3.44	3.84	3.31	614
Тор	10	5.36	5.67	5.61	614
Bottom	10	2.58	2.49	2.41	614

Magnetic Field Emissions

Test Position	Test Distance	Probe Measure Result(A/m)			Limit(A/m)/
	(cm)	zero charge	intermediate charge	full charge	30%Limit(A/m)
Side 1	10	0.0186	0.0147	0.0175	1.63
Side 2	10	0.0166	0.0159	0.0174	1.63
Side 3	10	0.0188	0.0127	0.0184	1.63
Side 4	10	0.0177	0.0129	0.0169	1.63
Тор	10	0.0275	0.0257	0.0288	1.63
Bottom	10	0.0153	0.0164	0.0183	1.63



Report No.: SZEM151200759302

Page: 8 of 16

6 Photographs


6.1 Test photos

Test Model No.: WCH01
Test with full load

Side 1



Side 2




This document is issued by the Company subject to its General Conditions of Service printed overleaf, available on request or accessible at www.sgs.com/terms_and_conditions.htm and, for electronic format documents, subject to Terms and Conditions for Electronic Documents at www.sgs.com/terms_e-document.htm. Attention is drawn to the limitation of liability, indemnification and jurisdiction issues defined therein. Any holder of this document is advised that information contained hereon reflects the Company's findings at the time of its intervention only and within the limits of Client's instructions, if any. The Company's sole responsibility is to its Client and this document does not exonerate parties to a transaction from exercising all their rights and obligations under the transaction documents. This document cannot be reproduced except in full, without prior written approval of the Company. Any unauthorized alteration, forgery or falsification of the content or appearance of this document is unlawful and offenders may be prosecuted to the fullest extent of the law. Unless otherwise stated the results shown in this test report refer only to the sample(s) tested and such sample(s) are retained for 90 days only




Report No.: SZEM151200759302

Page: 9 of 16

Side 3




Side 4






Report No.: SZEM151200759302

Page: 10 of 16







Report No.: SZEM151200759302

Page: 11 of 16

Test with mobile phone at zero charge, intermediate charge, full charge

Side 1



Side 2







Report No.: SZEM151200759302

Page: 12 of 16





Side 4





Report No.: SZEM151200759302

Page: 13 of 16







Report No.: SZEM151200759302

Page: 14 of 16

6.2 EUT photos









Report No.: SZEM151200759302

Page: 15 of 16







Report No.: SZEM151200759302

Page: 16 of 16

