





PHOTOGRAPHS OF TEST SETUP

Antenna schemes 1:



Radiated spurious emission Test Setup-1(Below 1GHz)



Radiated spurious emission Test Setup-2(Above 1GHz)



Page 84 of 88 Report No.: EED32P80040002



Radiated spurious emission Test Setup-2(Above 18GHz)



Radiated spurious emission Test Setup-3
There are absorbing materials under the ground.













Page 85 of 88 Report No.: EED32P80040002



Conducted Emissions Test Setup

Antenna schemes 2:



Radiated spurious emission Test Setup-1(Below 1GHz)















Page 86 of 88 Report No.: EED32P80040002



Radiated spurious emission Test Setup-2(Above 1GHz)



Radiated spurious emission Test Setup-3(Above 18GHz)














Page 87 of 88 Report No.: EED32P80040002



Radiated spurious emission Test Setup-3(Above 1GHz) There are absorbing materials under the ground.



Conducted Emissions Test Setup









