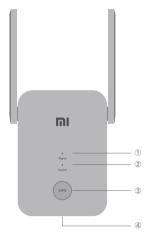


All images are for illustration purposes only and may differ from the actual product by model and region.

About this product

The Mi WiFi Range Extender AC1200 is designed to extend the range of your home WiFi network.



4 Reset Button

① Signal Indicator	Solid blue: The range extender is connected to your existing network and receiving a strong signal. Solid orange: The range extender is receiving a weak signal. Relocating the extender closer to the router is recommended. Solid red: The range extender is disconnected from the network. Trying to relocate it within the range of your router. Flashing red: The range extender is ready for initialization. Off: The range extender is unready for connection.
② System Indicator	Solid blue: The system runs normally. Flashing blue: WPS is processing. Solid orange: The system is booting. Flashing orange: The system is upgrading. Off: No power.
③ WPS Button	Press to launch the WPS Wizard.

Press and hold for at least 5 seconds to

restore factory settings.

Installation

♠ Step1: Power On

Plug the range extender into a power outlet **close to** your router. Wait until the 'Signal' indicator turns flashing red.

Step2: Set Up

Method 1: APP Setup (Recommended)

Download the Mi Home APP/Xiaomi Home App and follow the in-app instructions to complete the setup.



Method 2: WPS Button Setup

- $\ensuremath{\textcircled{1}}$ Press the WPS button on your router if it has one.
- ② Within 2 minutes, press the WPS button on the range extender. The 'Signal' indicator should turn solid blue once the connection is successful.

Default Extended WiFi Name and Password after setup

- ① 2.4G WiFi: Router's WiFi name with '_Plus' at the end
- $\ensuremath{\textcircled{2}}$ 5G WiFi: Router's WiFi name with '_Plus_5G' at the end
- ③ Password: Same as the router

Step3: Reposition your range extender

Plug your range extender in a place between your router and the WiFi dead zone. To achieve better signal quality, try to find a location where the 'Signal' indicator is solid blue. If it doesn't, relocate the range extender closer to the router.



FAQs (frequently asked questions)

Q1. What should I do if the Mi Home APP/Xiaomi Home App doesn't find my device during setup?

You can manually find Mi WiFi Range Extender AC1200 in the in-app device list and add it following the instructions.

Q2. What should I do if the Mi WiFi Range Extender AC1200 stops working?

- If the signal is poor, move the range extender to another location where there are no large obstacles between the range extender and the router.
- If the range extender is offline, check that the router is emitting a WiFi signal. If the router is working normally, restart the range extender and try again.
- Check whether the range extender was blacklisted by your router.
- If the issue persists, hold down the reset button for at least 5 seconds until the indicator is constant orange. Reconfigure the settings and try again.

Q3. How do I configure the settings if I want to connect the range extender to a new Wi-Fi network?

Reset the range extender to factory settings and reconfigure the settings.

Specifications:

Name: Mi WiFi Range Extender AC1200

Model: RA75

Operating Temperature: 0-40°C

Input: 100~240VAC, 50/60Hz, 0.3A

Operating Frequency: 2400MHz~2483.5MHz, 5150MHz~5350MHz, 5470MHz~5725MHz.5725MHz~5850MHz



Certifications:

This equipment has been tested and found to comply with the limits for a Class B digital device, pursuant to part 15 of the FCC Rules. These limits are designed to provide reasonable protection against harmful interference in a residential installation. This equipment generates, uses and can radiate radio frequency energy and, if not installed and used in accordance with the instructions, may cause harmful interference to radio communications. However, there is no guarantee that interference will not occur in a particular installation. If this equipment does cause harmful interference to radio or television reception, which can be determined by turning the equipment off and on, the user is encouraged to try to correct the interference by one or more of the following

- —Reorient or relocate the receiving antenna.
- —Increase the separation between the equipment and receiver.

- —Connect the equipment into an outlet on a circuit different from that to which the receiver is connected.
- —Consult the dealer or an experienced radio/TV technician for help.

This device complies with Part 15 of the FCC Rules. Operation is subject to the following two conditions: (1) this device may not cause harmful interference, and (2) this device must accept any interference received, including interference that may cause undesired operation.

Caution:


Any changes or modifications not expressly approved by the party responsible for compliance could void the user's authority to operate the equipment.


Radiation Exposure Statement:

This equipment complies with FCC radiation exposure limits set forth for an uncontrolled environment. This equipment should be installed and operated with minimum distance of 20 cm between the radiator and your body. This transmitter must not be co-located or operating in conjunction with any other antenna or transmitter.

Manufactured by: Xiaomi Communications Co., Ltd #019, Floor 9, Building 6, Yard 33, Middle Xi'erqi Road, Haidian District, Beijing, China


商品ID	SKU编码	商品名称	69码	产品型号
34619	DVB4309GL	AC1200放大器美规版	6934177748189	RA75











Q1. What should I do if the Mi Home APP/Xiaomi Home App doesn't find my device during setup?

- You can manually find Mi WiFi Range Extender AC1200 in the in-app device list and add it following the instructions. Q2. What should I do if the Mi WiFi Range Extender AC1200 stops working? location where there are no large obstacles between the
- range extender and the router. If the range extender is offline, check that the router is emitting a WiFi signal. If the router is working normally, restart the range extender and try again.
- 3 Check whether the range extender was blacklisted by your
- If the issue persists, hold down the reset button for at least 5 seconds until the indicator is constant orange. Reconfigure the settings and try again. Q3. How do I configure the settings if I want to connect the range extender to a new Wi-Fi network? Reset the range extender to factory settings and reconfigure the settings.
- English Name: Mi WiFi Range Extender AC1200 Operating Temperature: 0-40°C Input: 100~240VAC, 50/60Hz, 0.3A Operating Frequency: 2412~2462MHz; 5150~5350MHz 5470~5850MHz

F©

- Certifications: —Reorient or relocate the receiving antenna.
- —Consult the dealer or an experienced radio/TV technician for Any changes or modifications not expressly approved by the party responsible for compliance could void the user's authority to operate the equipment. Radiation Exposure Statement: This equipment complies with FCC radiation exposure limits set forth for an uncontrolled environment. This equipment should be installed and operated with minimum distance of 20 cm between the radiator and your body. This transmitter must not be co-located or operating in conjunction with any other antenna or transmitter. Manufactured by: Xiaomi Communications Co.,Ltd No.019, Floor 9, Building 6, Yard 33, Middle Xierqi Road, Haidian District, Beijing, China

English

小米生态链产品包装图纸

图纸提供单位

小米生态链

项目名称

M75US 彩盒

版本号

V1.0

设计时间

20210623

设计师

李丽萍

材质工艺要求

E楞面纸300g晨鸣白卡+ 材质要求:

> 楞纸 110g玖龙牛皮+ 里纸 140g 玖龙牛皮

印刷+模切+覆膜(防刮花哑膜) 制作工序:

色相正确、印迹牢固、 工艺要求:

套印准确、各色套印

不露杂色,套印误差≤ 0.1mm

模切走位≤±0.5mm

(示例,具体以产品要求为准)

颜色及专色: 4色+1专

纹理要求

比例 1:1 单位 mm

