

# **Appendix D**


## **Photographs**

- 1. SAR measurement System
- 2. Photographs of Tissue Simulate Liquid
- 3. Photographs of EUT test position
- 4. EUT Constructional Details
- 5. DUT Antenna Locations(Back View)



## 1. SAR measurement System







2. Photographs of Tissue Simulate Liquid

Photo 1: Tissue Simulant Liquid for HBBL600-10000MHz	NA
8 7 8 9 20 1 2 3	NA





3. Photographs of EUT test position

Photo 2: Left cheek

Photo 3: Left tilted




Photo 4: Right cheek

Photo 5: Right tilted




Photo 6: Front side 15mm

Photo 7: Back side 15mm









Photo 8: Top side 15mm

Photo 10: Front side 10mm

Photo 9: Bottom side 15mm



Photo 11: Back side 10mm





Photo 12: Left side 10mm

Photo 13: Right side 10mm










Photo 14: Top side 10mm	Photo 15: Bottom side 10mm
The State Present of the State	Than State Prophets PRIN COLORS PRINT COL SAN TRACE
Photo 16: Front side 0mm	Photo 17: Back side 0mm












#### 4. EUT Constructional Details





#### 5. DUT Antenna Locations (Back View)

