

Fig. 54 Conducted Spurious Emission (802.11ac-HT40, Ch159, 25 GHz-40 GHz)

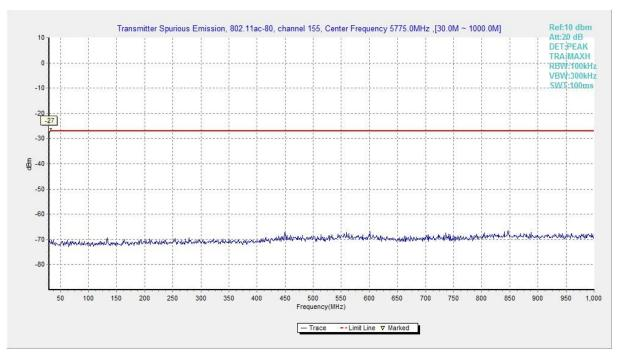


Fig. 55 Conducted Spurious Emission (802.11ac-HT80, Ch155, 30 MHz-1 GHz)





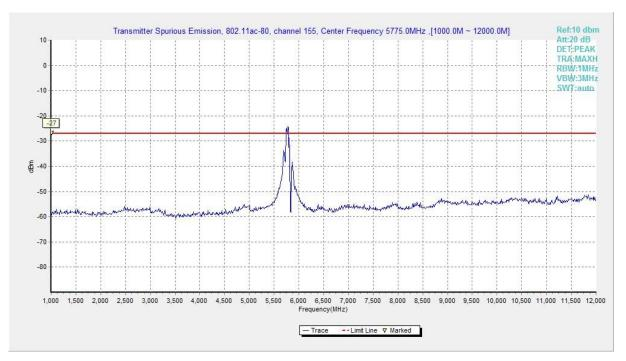


Fig. 56 Conducted Spurious Emission (802.11ac-HT80, Ch155, 1 GHz -12 GHz)

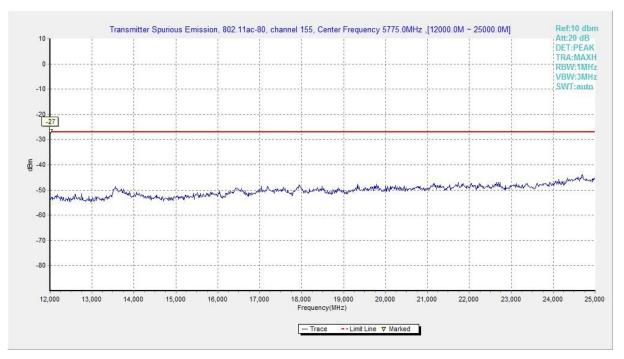


Fig. 57 Conducted Spurious Emission (802.11ac-HT80, Ch155, 12 GHz-25 GHz)





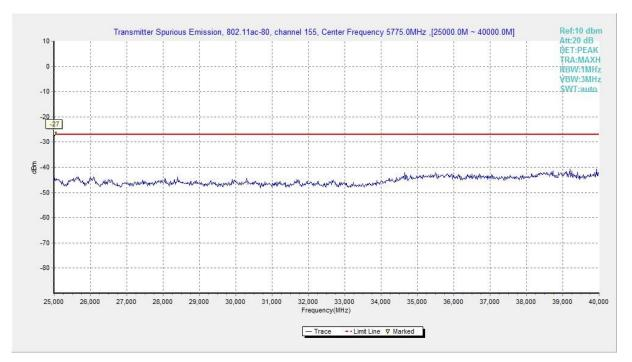


Fig. 58 Conducted Spurious Emission (802.11ac-HT80, Ch155, 25 GHz-40 GHz)

MultiView	3) Spectru	m							
Ref Level 10 Att		set 2.50 dB ● RB T 9.7 ms ● VB		de Auto Sween					
l Frequency S	weep	1							●1Pk Max
D dBm									
10 dBm									
-20 dBm									
-30 dBm	H1 -27.000 dBm	L							
-40 dBm									
-50 dBm									
-60 dBm									
_V ZQJ dBm mourta _{ante} r	annonalistor	re-	-	and the second second	hander	monoralist	ourgender work	un mar and a second	nangantratraterad
80 dBm									
30.0 MHz			1001 pt	5	9.	7.0 MHz/			1.0 GHz
							Measuring		17:13:04

17:13:04 12.02.2020







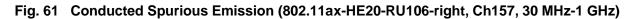
MultiView 🙁	Spectrum								
Ref Level 10.00 Att		t 2.50 dB • RBV 156 ms • VBV		• Auto Sweep					
1 Frequency Sw									●1Pk Max
0 dBm									
-10 dBm									
	1								
-20 dBm									
	-27.000 dBm								
-30 dBm									
-40 dBm	-							Mananana	
						monun	mon manage	1 res march 1 th march	a mar have a ma
			A B	Mannan	montalent			1	
-50 dEm	//	a contraction	munn	hat he was					
ha h	mound	www.paper end -	*						
-60 dBm									
oo abiii									
-70 dBm									
-80 dBm									
1.0 GHz			1001 pts	6	3	.9 GHz/			40.0 GHz
L	Л						Measuring		12.02.2020 17:25:45

17:25:46 12.02.2020

Fig. 60 Conducted Spurious Emission (802.11ax-HE20-RU106-right, Ch149, 1 GHz-40 GHz)

MultiView	B Spectrum								
Ref Level 10 Att	0.00 dBm Offset		RBW 100 kHz VBW 300 kHz M	ode Auto Sween					
Frequency S		5.7 1113 0	DI SOOKIZ III						●1Pk Ma>
dBm									
10 dBm									
20 dBm									
	H1 -27.000 dBm								
30 dBm									
40 dBm									
50 dBm									
50 dBm									
70. dem	www.www.www.	munder	www.	per un man	www.	Manganana	mound	www.horshhu	normanian
			ſ						
30 dBm									
0.0 MHz			1001 p	ts	9	7.0 MHz/			1.0 GI
	Y						Measuring	4	12.02.202 17:35:2

17:35:21 12.02.2020







MultiView 😁	Spectrum								
Ref Level 10.0 • Att		t 2.50 dB • RB 156 ms • VB		e Auto Sweep					
1 Frequency Sw		100 110 - 40							●1Pk Max
0 dBm									
-10 dBm									
10 dbiii									
-20 dBm									
	1 -27.000 dBm								
-30 dBm	-27.000 0.811								
-40 dBm								protect	martine many and
					and amount of the	www.	Wyman	www	
-50 dBm			Americant	markinghowing	~~~~~			munkuly	
	1 mar ward	an management	was annos .						
-60 dBm	ALCON V.								
-00 ubm									
-70 dBm									
-80 dBm									
1.0 GHz			1001 pt:	s <u> </u>	3	8.9 GHz/	I	I	40.0 GHz
	1						Measuring		# 12.02.2020 17:32:43

17:32:44 12.02.2020

Fig. 62 Conducted Spurious Emission (802.11ax-HE20-RU106-right, Ch157, 1 GHz-40 GHz)

MultiView 8	Spectrum							
Ref Level 10. Att	00 dBm Offset		RBW 100 kHz /BW 300 kHz M o	do Auto Swoon				
Frequency S		9.7 ms 🔍 (BH SOURIE ME					●1Pk Ma>
dBm								
10 dBm								
20 dBm								
	H1 -27.000 dBm —							
30 dBm								
40 dBm								
50 dBm								
60 dBm								
70 dBm		Alman	www.www.com.while	mounderserver	a martin and a marting	mohenweinen	norman	 mananananana
anne ven entralled e	w Managedania a sa	and a second state of the						
30 dBm								
0.0 MHz			1001 pt	s	9	7.0 MHz/		 1.0 Gł
							Measuring	 12.02.202

17:37:29 12.02.2020

Fig. 63 Conducted Spurious Emission (802.11ax-HE20-RU106-right, Ch161, 30 MHz-1 GHz)





MultiView 😁 Spectru	m				
Ref Level 10.00 dBm Off Att 20 dB SW		e Auto Sweep			
1 Frequency Sweep					●1Pk Max
0 dBm					
-10 dBm					
-20 dBm					
	•				
-30 dBm					
-40 dBm					
			monorman	An Man Mark Marken	where we wanted the state of th
-50 dBm	www.www.www.www.www.www.www.www.www.ww	man and man and a second			
	Mary Maring and more and				
-60 dBm					
-70 dBm					
-80 dBm					
1.0 GHz		s :	3.9 GHz/		40.0 GHz
					12.02.2020 17:41:56

17:41:57 12.02.2020

Fig. 64 Conducted Spurious Emission (802.11ax-HE20-RU106-right, Ch161, 1 GHz-40 GHz)

MultiView	8 Spectrum								
Ref Level 10 Att	D.00 dBm Offset		RBW 100 kHz /BW 300 kHz M o	do Auto Swoon					
Frequency S		9.7 ms - 4	500 KHZ 100						
I dBm									-
10 dBm									
20 dBm									
30 dBm	H1 -27.000 dBm -								
40 dBm									-
50 dBm									
60 dBm									
70.dBm		oul-share the not	hon and a strange of the second	mound	Amandom	militani	water	with the second	www.when
30 dBm			_						
30.0 MHz			1001 pt	s	. 9	7.0 MHz/			1.0 GH
	T I						Measuring	Concernant Provide State	12.02.202 18:59:3

18:59:40 12.02.2020

Fig. 65 Conducted Spurious Emission (802.11ax-HE40-RU242-right, Ch151, 30 MHz-1 GHz)





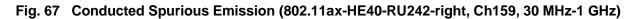
MultiView	Spectrum								
RefLevel 10 • Att	.00 dBm Offset 20 dB SWT	t 2.50 dB • RB 156 ms • VB		e Auto Sweep					
1 Frequency S		150 ms - 06		e Auto Sweep					●1Pk Max
0 dBm									
U UBM									
-10 dBm									
	1								
-20 dBm									
	H1 -27.000 dBm								
-30 dBm									
-40 dBm								66-0476	dat warning
					- matching and	man	www.Warner	Munimum	·····
-50 dBm		. N Alkha	h har manual and	mann	Web Cole PVV			when an and the second	
. Ann it	W Unannow	Service and a service	SV						
-60 dBm									
-70 dBm									
-80 dBm									
1.0.0115			1001 pt						40.0.00
1.0 GHz	T		1001 pt	5	3	.9 GHz/			40.0 GHz
L							Measuring		18:56:03

18:56:04 12.02.2020

Fig. 66 Conducted Spurious Emission (802.11ax-HE40-RU242-right, Ch151, 1 GHz-40 GHz)

MultiView 😁	Spectrum								
Ref Level 10.00 Att			3W 100 kHz 3W 300 kHz Ma	de Auto Sween					
Frequency Swe		517 1110							⊙1Pk Max
dBm									
10 dBm									
20 dBm									
	-27.000 dBm								
30 dBm									
40 dBm									
50 dBm									
60 dBm									
					. ALAM MAN WAR IN	Muhamman		hanon manahran	ma who who me down
7.0. jBm mar wind	where a shake here and a s		len warden in the set of the set	when have been a strated		. man on hard and	Mathedia of a of och indiana a		
80 dBm									+
30.0 MHz			1001 pt	s	9	7.0 MHz/	l		1.0 GF
							Measuring		12.02.202 ()) 19:02:2

19:02:26 12.02.2020







MultiView 88	Spectrum								
Ref Level 10.0 Att		t 2.50 dB • RBV 156 ms • VBV		e Auto Sweep					
1 Frequency Sw									●1Pk Max
0 dBm									
-10 dBm									
-20 dBm									
	1 -27.000 dBm -								
-30 dBm									
-40 dBm								Also also	and an and the second
	- 11					monum	multiment	Manna	all the Address of the
-50 dBm			Mun out	Marsham	mmmmm.			mandurada	
	1 word	- May Marine	Mar and a second						
-60 dBm									
oo abiii									
-70 dBm									
-80 dBm									
						L			
1.0 GHz	1		1001 pt	5	3	.9 GHz/			40.0 GHz
L							Measuring		12.02.2020 19:07:51

19:07:52 12.02.2020

Fig. 68 Conducted Spurious Emission (802.11ax-HE40-RU242-right, Ch159, 1 GHz-40 GHz)

MultiView 🔠 Spa	ectrum	L						
Ref Level 10.00 dBm Att 20 dB		dB • RBW 100 kHz ns • VBW 300 kHz N	Iode Auto Sween					
Frequency Sweep								●1Pk Ma>
dBm								
10 dBm								
20 dBm								
H1 -27.0	00 dBm							
30 dBm								
40 dBm								
50 dBm								
i0 dBm								
gudenter mythe month of	And the second second second	outer a new production on the second	alway and make	wandrennake	mundenterrolm	approximately and the	and a second and a s	mappharonalist
30 dBm								
0.0 MHz		1001 p	ots	9	7.0 MHz/			1.0 Gł
						Measuring	for a second sec	12.02.202 18:25:5

18:25:59 12.02.2020

Fig. 69 Conducted Spurious Emission (802.11ax-HE80-RU484-right, Ch155, 30 MHz-1 GHz)





9.99999 MHz			1001 pt	5	4	.0 GHz/	Measuring		40.0 Gl
0.00000 MU			1001						10.0.0
30 dBm									
70 dBm									
50 dBm									
Mran Marin	more house	maramin	~~~~~~~~~~~~~~~~~~~~~~~~~~~~~~~~~~~~~~	- -					
50 dBm			Mrs. wat	pomment	mount		1.1.0.0.1.101100.0	W. O.W.	
40 dBm						MAN MAN	where was a se	with Marrielan	manunder
30 dBm	-27.000 dBm								
20 dBm									
10 dBm									
dBm									
Frequency Swe		100 ms - AR		e Auto Sweep					●1Pk Ma
Ref Level 10.00 Att			wr1MHz N/3MHz Mode						



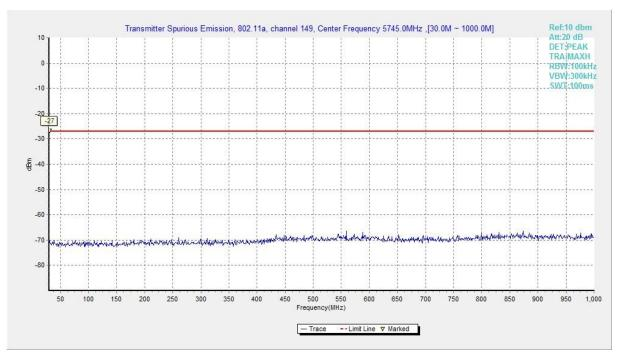


Fig. 71 Conducted Spurious Emission (802.11a, Ch149, 30 MHz-1 GHz)





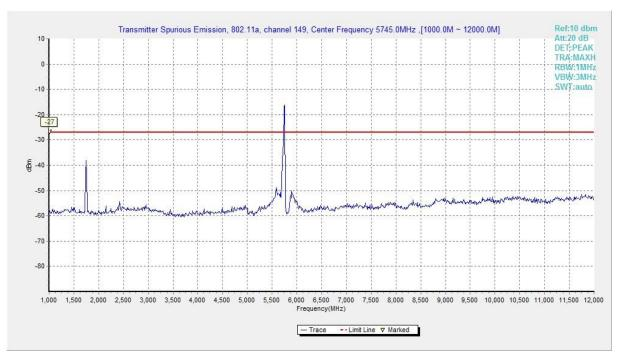


Fig. 72 Conducted Spurious Emission (802.11a, Ch149, 1 GHz -12 GHz)

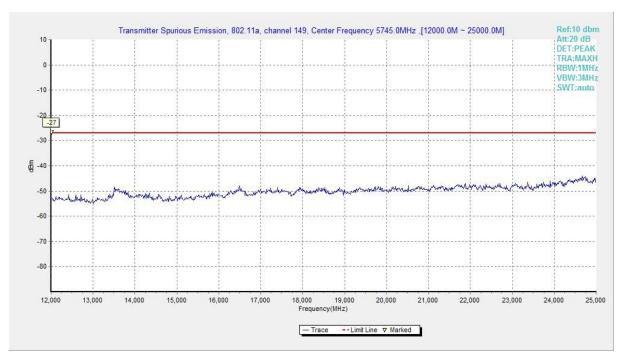


Fig. 73 Conducted Spurious Emission (802.11a, Ch149, 12 GHz-25 GHz)





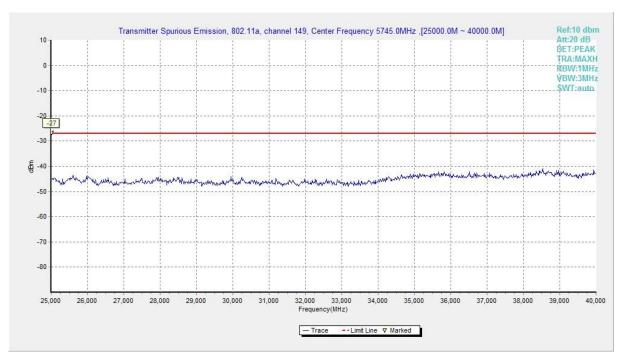


Fig. 74 Conducted Spurious Emission (802.11a, Ch149, 25 GHz-40 GHz)

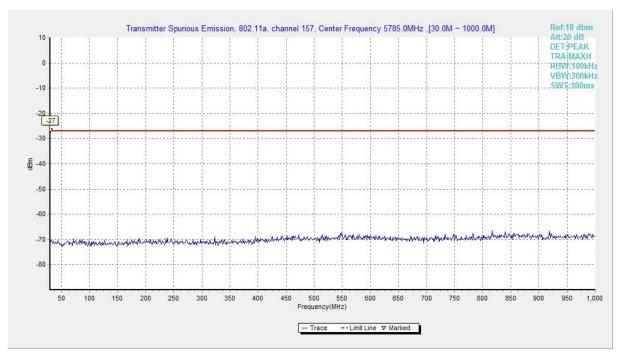


Fig. 75 Conducted Spurious Emission (802.11a, Ch157, 30 MHz-1 GHz)





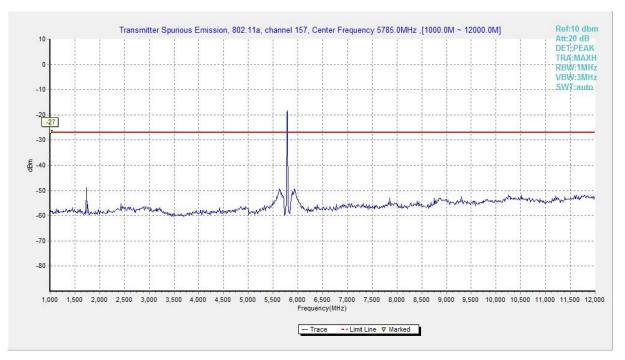


Fig. 76 Conducted Spurious Emission (802.11a, Ch157, 1 GHz -12 GHz)

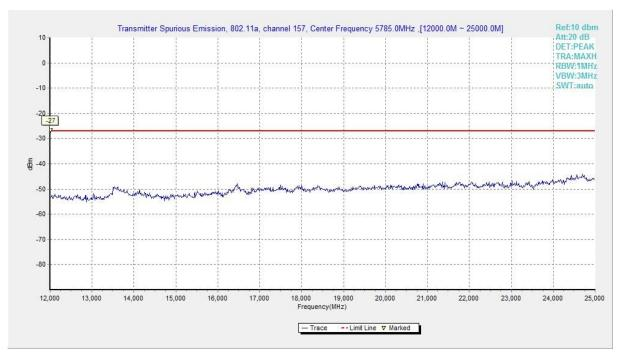


Fig. 77 Conducted Spurious Emission (802.11a, Ch157, 12 GHz-25 GHz)





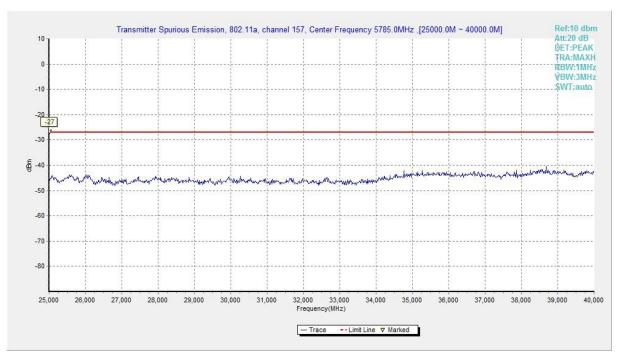


Fig. 78 Conducted Spurious Emission (802.11a, Ch157, 25 GHz-40 GHz)

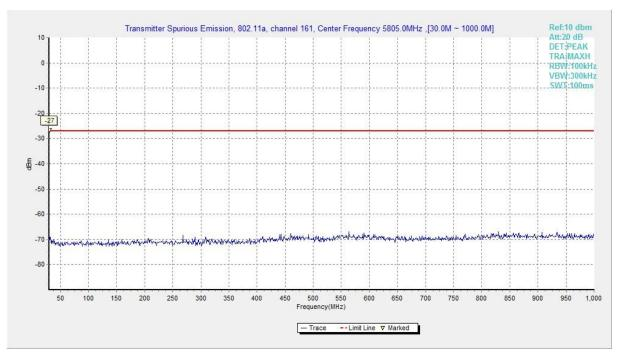


Fig. 79 Conducted Spurious Emission (802.11a, Ch161, 30 MHz-1 GHz)





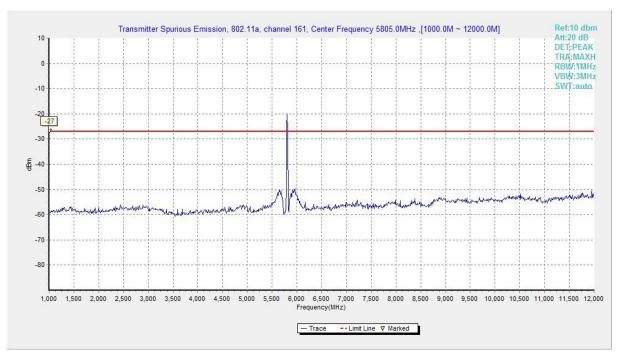


Fig. 80 Conducted Spurious Emission (802.11a, Ch161, 1 GHz -12 GHz)

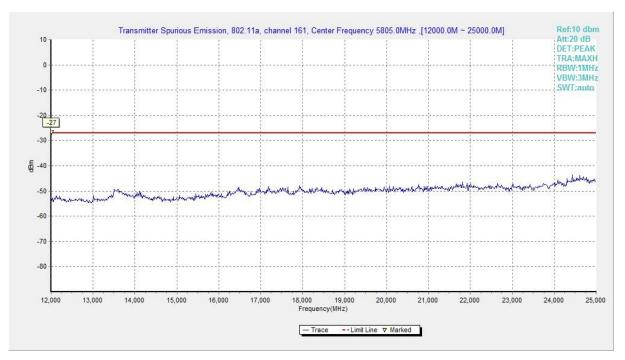


Fig. 81 Conducted Spurious Emission (802.11a, Ch161, 12 GHz-25 GHz)





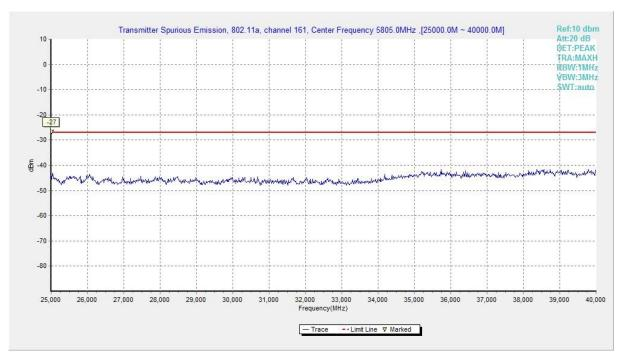


Fig. 82 Conducted Spurious Emission (802.11a, Ch161, 25 GHz-40 GHz)

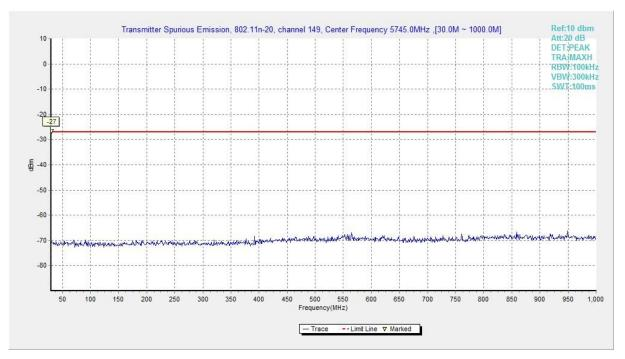


Fig. 83 Conducted Spurious Emission (802.11n-HT20, Ch149, 30 MHz-1 GHz)





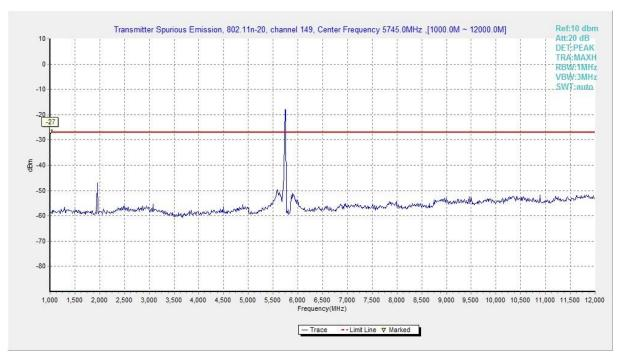


Fig. 84 Conducted Spurious Emission (802.11n-HT20, Ch149, 1 GHz -12 GHz)

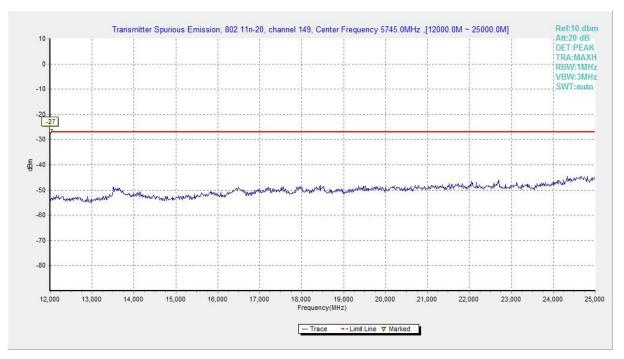


Fig. 85 Conducted Spurious Emission (802.11n-HT20, Ch149, 12 GHz-25 GHz)





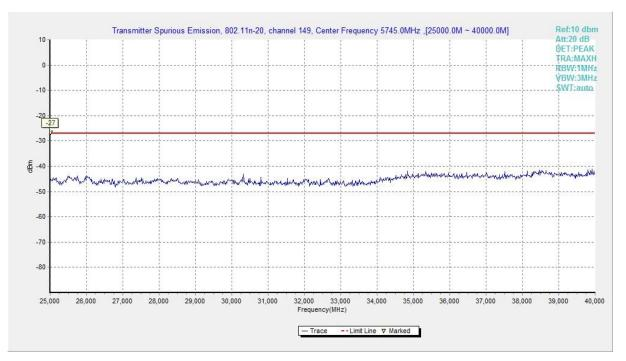


Fig. 86 Conducted Spurious Emission (802.11n-HT20, Ch149, 25 GHz-40 GHz)

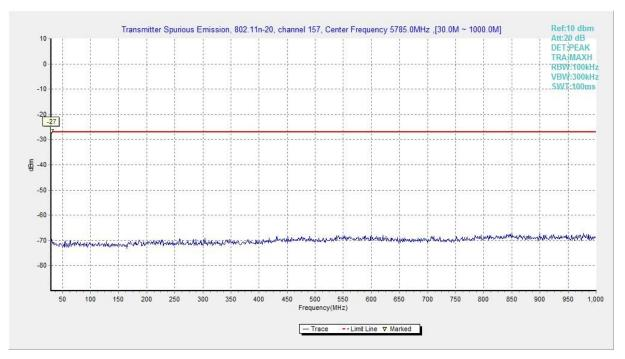


Fig. 87 Conducted Spurious Emission (802.11n-HT20, Ch157, 30 MHz-1 GHz)





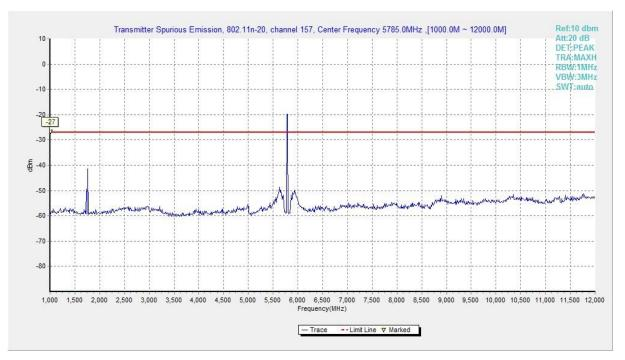


Fig. 88 Conducted Spurious Emission (802.11n-HT20, Ch157, 1 GHz -12 GHz)

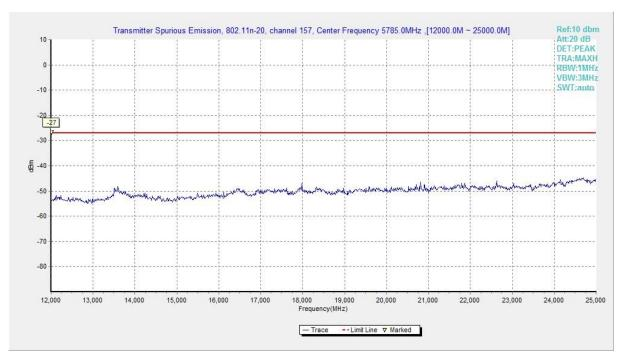


Fig. 89 Conducted Spurious Emission (802.11n-HT20, Ch157, 12 GHz-25 GHz)





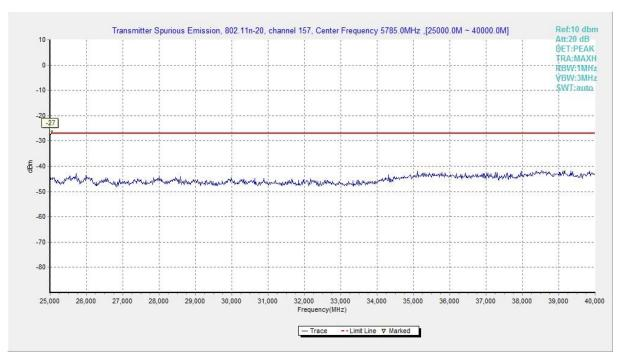


Fig. 90 Conducted Spurious Emission (802.11n-HT20, Ch157, 25 GHz-40 GHz)

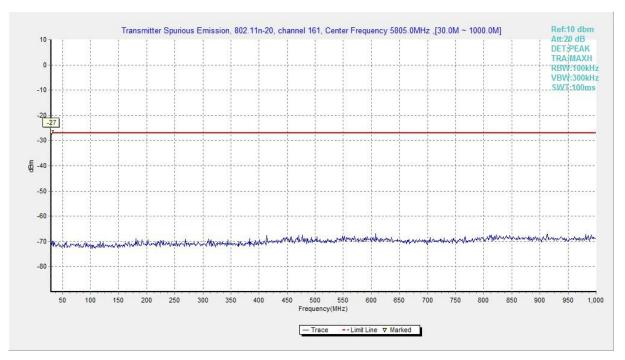


Fig. 91 Conducted Spurious Emission (802.11n-HT20, Ch161, 30 MHz-1 GHz)





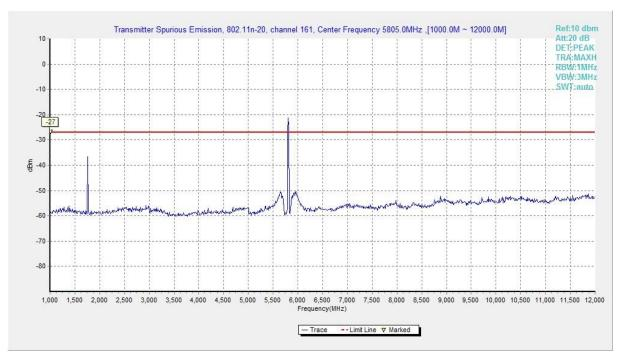


Fig. 92 Conducted Spurious Emission (802.11n-HT20, Ch161, 1 GHz -12 GHz)

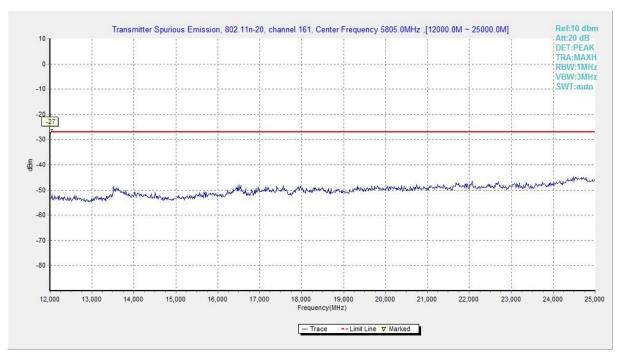


Fig. 93 Conducted Spurious Emission (802.11n-HT20, Ch161, 12 GHz-25 GHz)





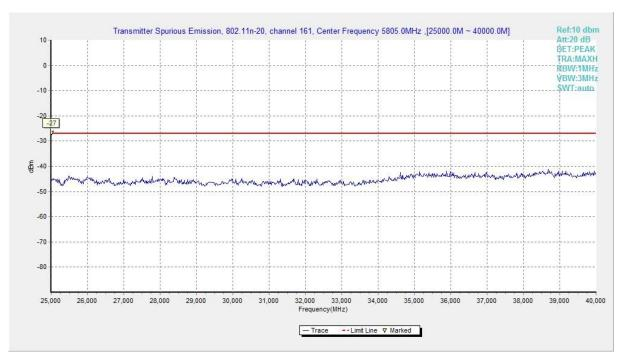


Fig. 94 Conducted Spurious Emission (802.11n-HT20, Ch161, 25 GHz-40 GHz)

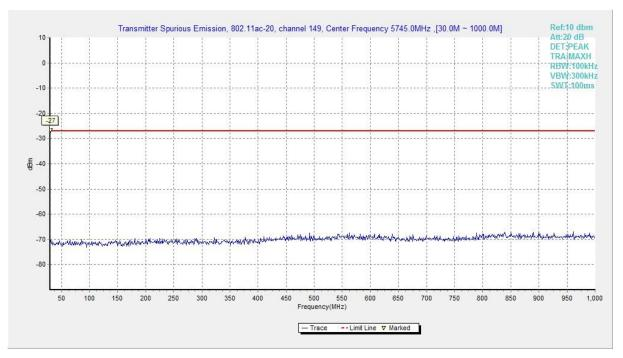


Fig. 95 Conducted Spurious Emission (802.11ac-HT20, Ch149, 30 MHz-1 GHz)





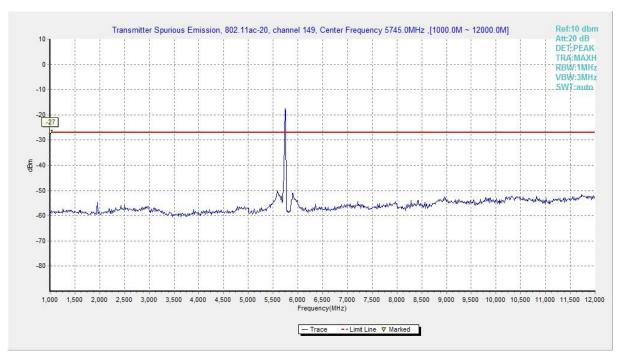


Fig. 96 Conducted Spurious Emission (802.11ac-HT20, Ch149, 1 GHz -12 GHz)

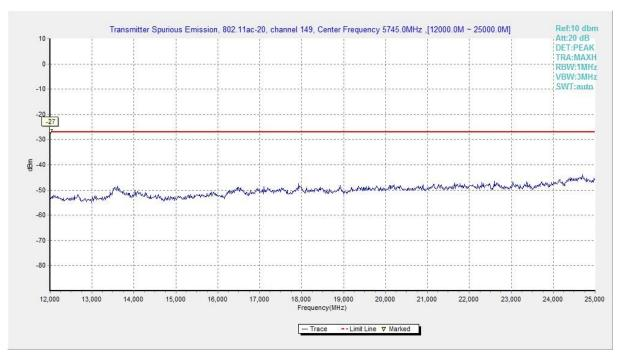


Fig. 97 Conducted Spurious Emission (802.11ac-HT20, Ch149, 12 GHz-25 GHz)





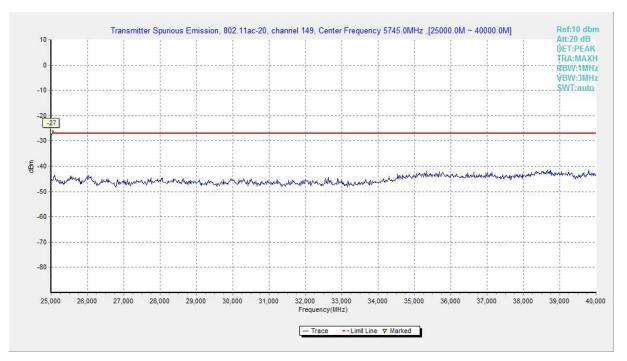


Fig. 98 Conducted Spurious Emission (802.11ac-HT20, Ch149, 25 GHz-40 GHz)

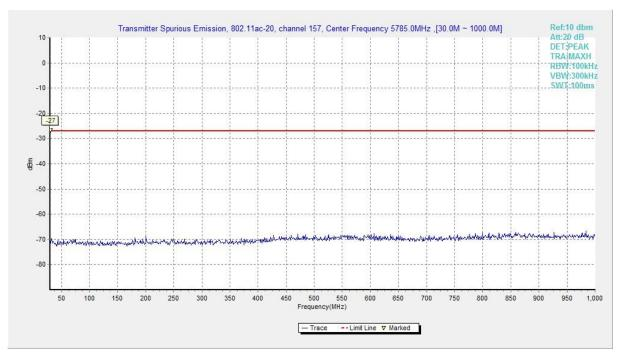


Fig. 99 Conducted Spurious Emission (802.11ac-HT20, Ch157, 30 MHz-1 GHz)





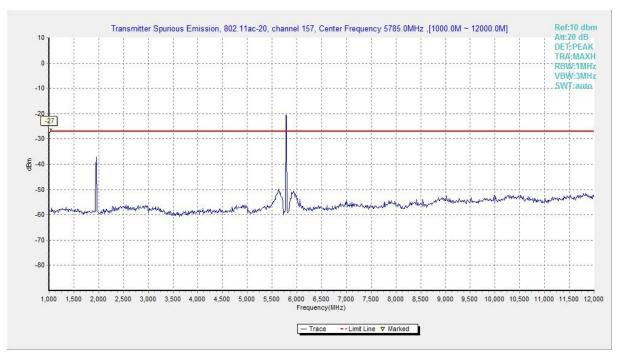


Fig. 100 Conducted Spurious Emission (802.11ac-HT20, Ch157, 1 GHz -12 GHz)

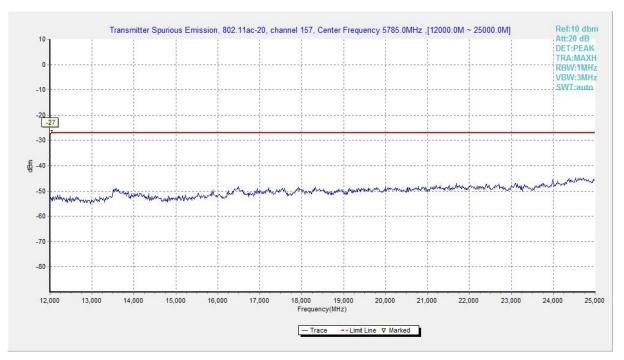


Fig. 101 Conducted Spurious Emission (802.11ac-HT20, Ch157, 12 GHz-25 GHz)





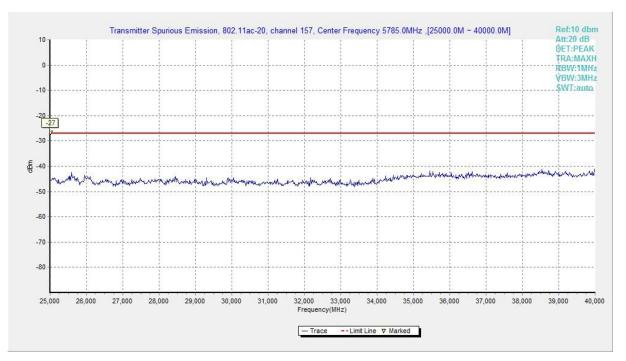


Fig. 102 Conducted Spurious Emission (802.11ac-HT20, Ch157, 25 GHz-40 GHz)

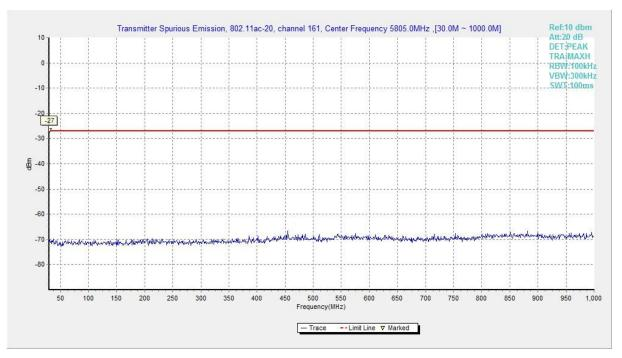


Fig. 103 Conducted Spurious Emission (802.11ac-HT20, Ch161, 30 MHz-1 GHz)





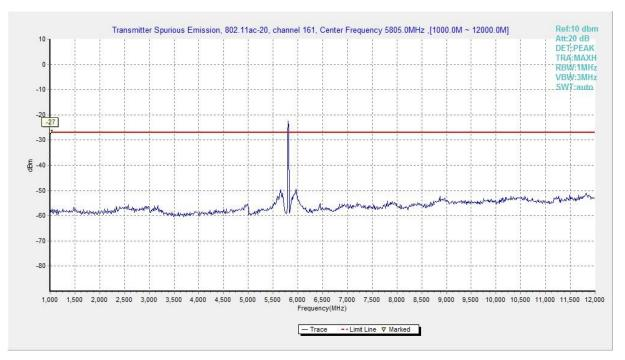


Fig. 104 Conducted Spurious Emission (802.11ac-HT20, Ch161, 1 GHz -12 GHz)

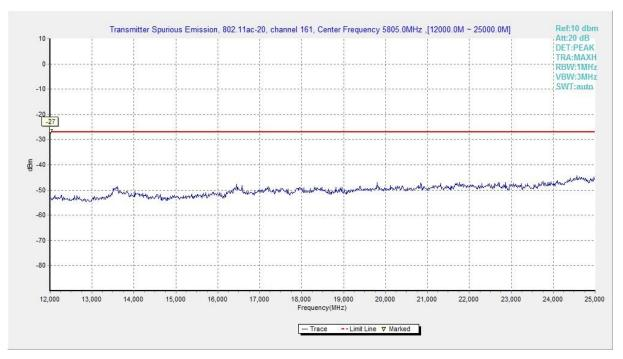


Fig. 105 Conducted Spurious Emission (802.11ac-HT20, Ch161, 12 GHz-25 GHz)





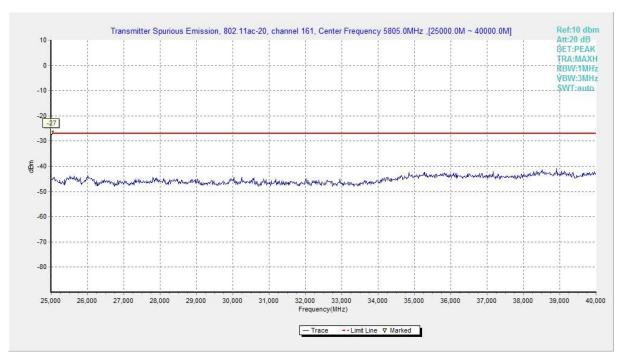


Fig. 106 Conducted Spurious Emission (802.11ac-HT20, Ch161, 25 GHz-40 GHz)

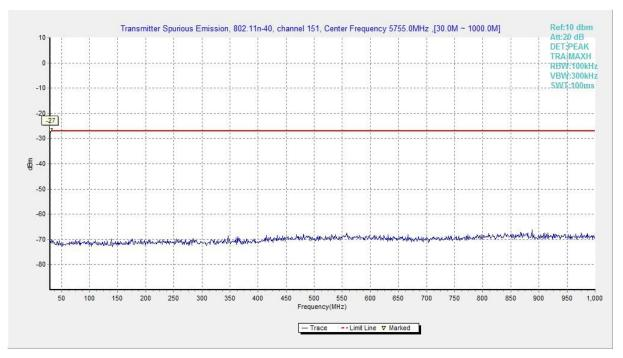


Fig. 107 Conducted Spurious Emission (802.11n-HT40, Ch151, 30 MHz-1 GHz)





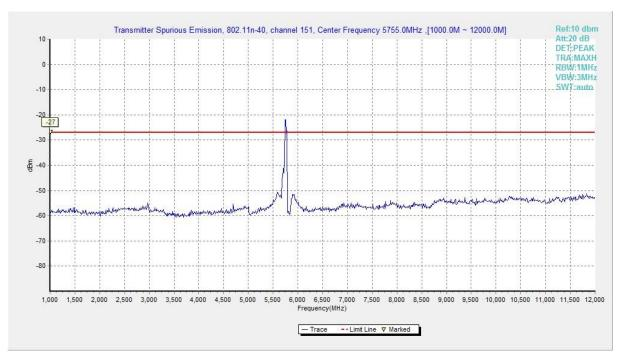


Fig. 108 Conducted Spurious Emission (802.11n-HT40, Ch151, 1 GHz -12 GHz)

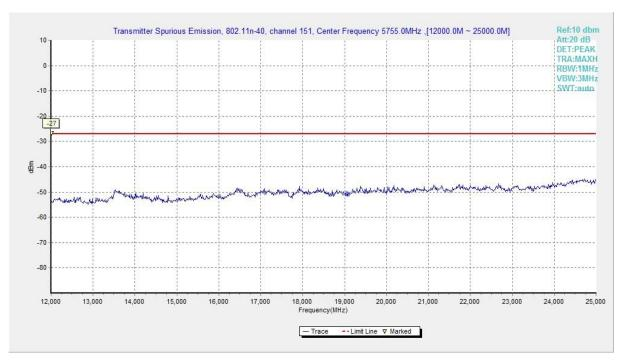


Fig. 109 Conducted Spurious Emission (802.11n-HT40, Ch151, 12 GHz-25 GHz)





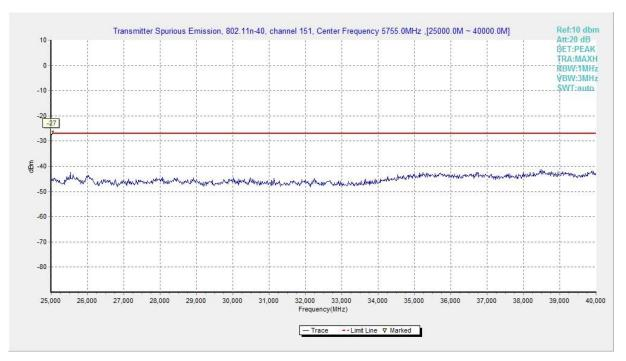


Fig. 110 Conducted Spurious Emission (802.11n-HT40, Ch151, 25 GHz-40 GHz)

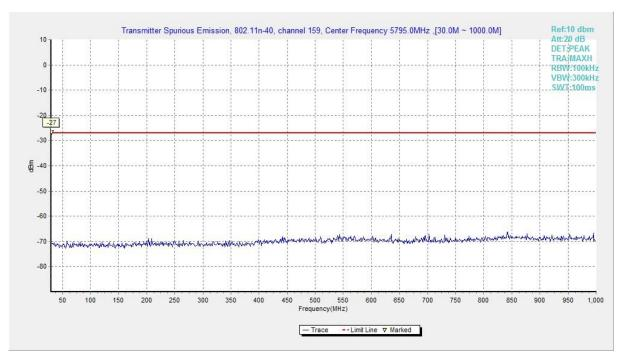


Fig. 111 Conducted Spurious Emission (802.11n-HT40, Ch159, 30 MHz-1 GHz)





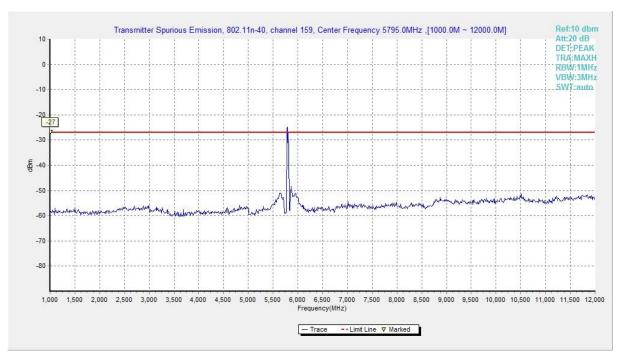


Fig. 112 Conducted Spurious Emission (802.11n-HT40, Ch159, 1 GHz -12 GHz)

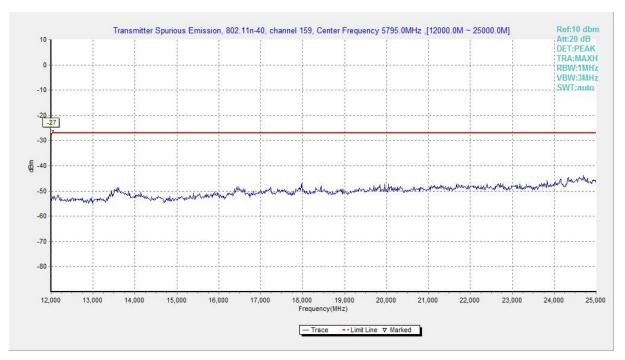


Fig. 113 Conducted Spurious Emission (802.11n-HT40, Ch159, 12 GHz-25 GHz)





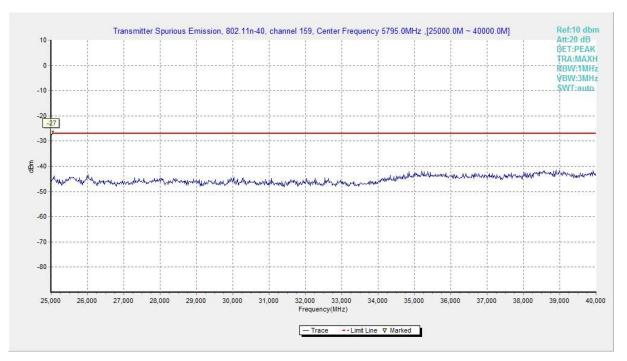


Fig. 114 Conducted Spurious Emission (802.11n-HT40, Ch159, 25 GHz-40 GHz)

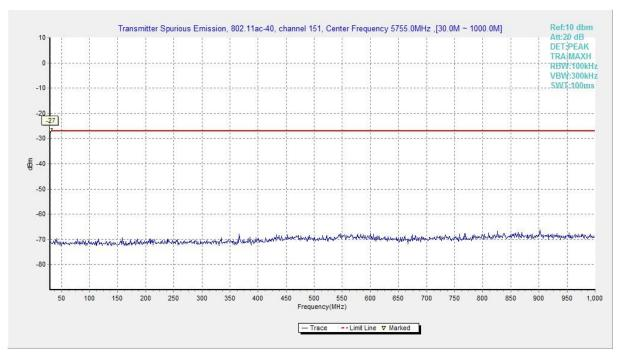


Fig. 115 Conducted Spurious Emission (802.11ac-HT40, Ch151, 30 MHz-1 GHz)





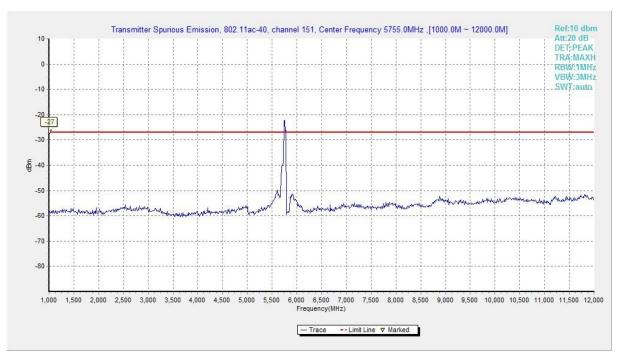


Fig. 116 Conducted Spurious Emission (802.11ac-HT40, Ch151, 1 GHz -12 GHz)

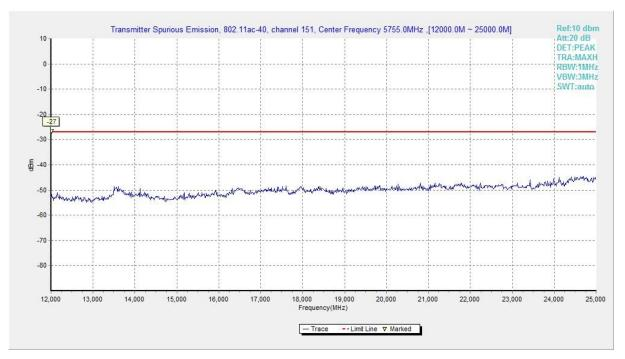


Fig. 117 Conducted Spurious Emission (802.11ac-HT40, Ch151, 12 GHz-25 GHz)





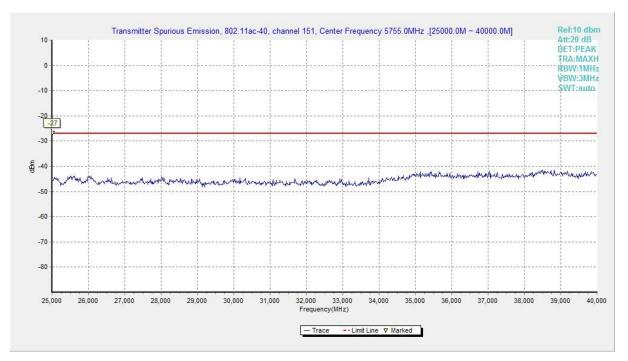


Fig. 118 Conducted Spurious Emission (802.11ac-HT40, Ch151, 25 GHz-40 GHz)

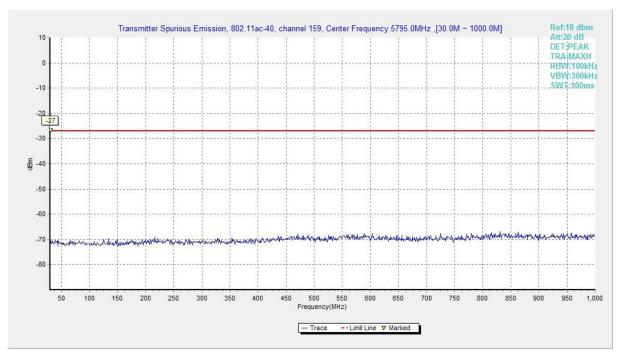


Fig. 119 Conducted Spurious Emission (802.11ac-HT40, Ch159, 30 MHz-1 GHz)





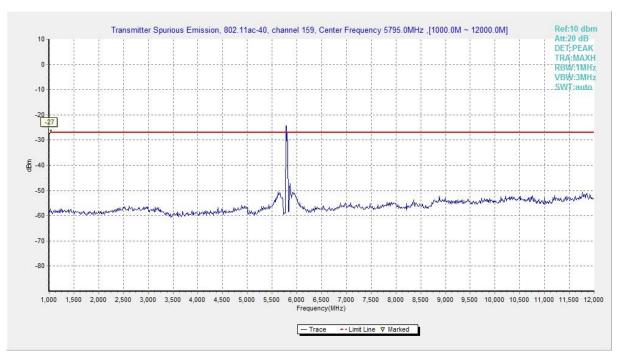


Fig. 120 Conducted Spurious Emission (802.11ac-HT40, Ch159, 1 GHz -12 GHz)

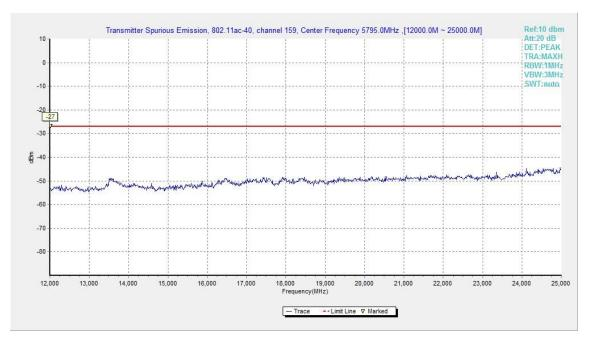


Fig. 121 Conducted Spurious Emission (802.11ac-HT40, Ch159, 12 GHz-25 GHz)





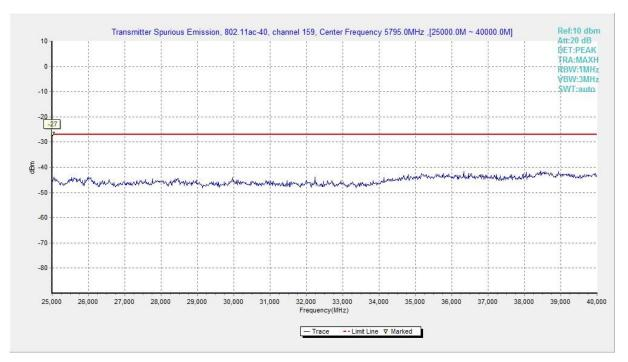


Fig. 122 Conducted Spurious Emission (802.11ac-HT40, Ch159, 25 GHz-40 GHz)

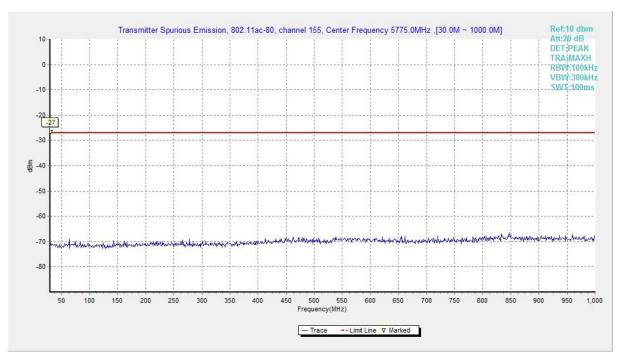


Fig. 123 Conducted Spurious Emission (802.11ac-HT80, Ch155, 30 MHz-1 GHz)





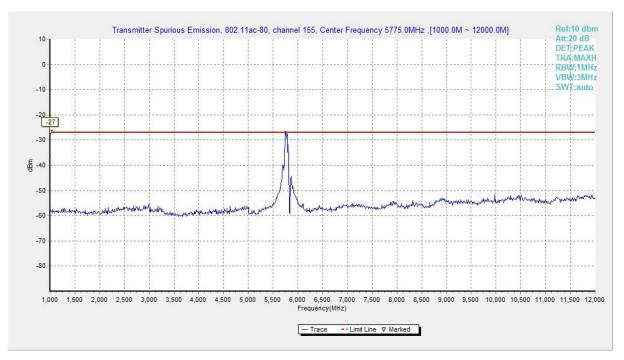


Fig. 124 Conducted Spurious Emission (802.11ac-HT80, Ch155, 1 GHz -12 GHz)

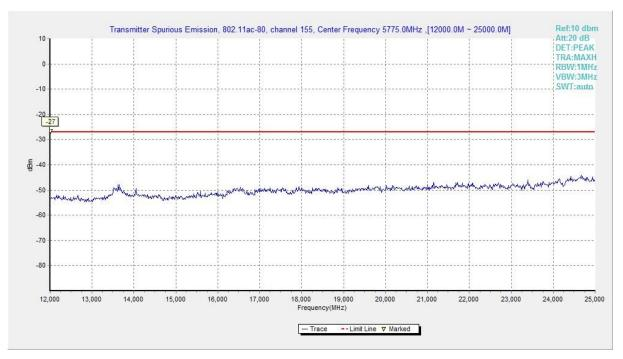


Fig. 125 Conducted Spurious Emission (802.11ac-HT80, Ch155, 12 GHz-25 GHz)





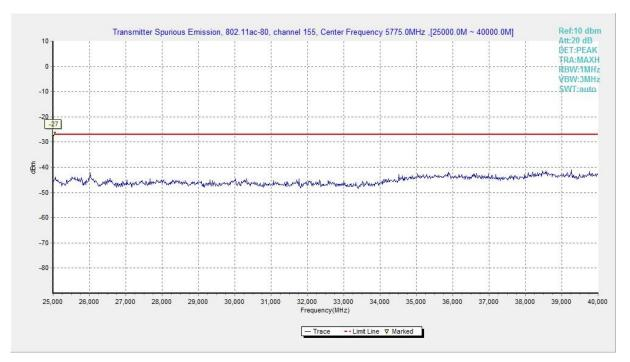


Fig. 126 Conducted Spurious Emission (802.11ac-HT80, Ch155, 25 GHz-40 GHz)

Ref Level 10.00 dBm Att 20 dB 1 Frequency Sweep 0 dBm -10 dBm		₩ 100 kHz № 300 kHz Mo	de Auto Sweep					●1Pk Max
1 Frequency Sweep								●1Pk Max
-10 dBm								
10 0.011								
-20 dBm								
-30 dBm	dBm							
-40 dBm								
-50 dBm								
-60 dBm								
tizandanominina and management	mandertanderstand	Contraction and the American	a lanna mar	up when when when the	www.halantala	water the state of	munahanna	MMMaynowhen
-80 dBm								
30.0 MHz		1001 pts		0-	7.0 MHz/			1.0 GHz
		1001 pt	3	9.		Measuring		12.02.2020 17:59:50

17:59:51 12.02.2020

