

Report No.: AR/2020/A000707

Appendix D

Photographs

1. SAR measurement System

2. Photographs of Tissue Simulate Liquid

3. Photographs of EUT test position

4. EUT Constructional Details



Report No.: AR/2020/A000707

1. SAR measurement System







Report No.: AR/2020/A000707


2. Photographs of Tissue Simulate Liquid

Photo 1: Tissue Simulant Liquid for HBBL600-10000MHz	NA
	NA



Report No.: AR/2020/A000707

3. Photographs of EUT test position






Report No.: AR/2020/A000707

Photo 8: Front side 10mm	Photo 9: Back side 10mm
Photo 10: Left side 10mm	Photo 11: Right side 10mm
Photo 12: Top side 10mm	Photo 13: Bottom side 10mm




Report No.: AR/2020/A000707





Report No.: AR/2020/A000707





Report No.: AR/2020/A000707

4. EUT Constructional Details

