

Report No.: ZR/2020/5004606

# Appendix D

### Photographs

1. SAR measurement System

2. Photographs of Tissue Simulate Liquid


3. Photographs of EUT test position

4. EUT Constructional Details



Report No.: ZR/2020/5004606


#### 1. SAR measurement System





Report No.: ZR/2020/5004606


#### 2. Photographs of Tissue Simulate Liquid





Report No.: ZR/2020/5004606

#### 3. Photographs of EUT test position





Report No.: ZR/2020/5004606

Photo 12: Left side 10mm	Photo 13: Right side 10mm
Photo 14: Top side 10mm	Photo 15: Bottom side 10mm
Photo 16: Front side 15mm	Photo 17: Back side 15mm



Report No.: ZR/2020/5004606

Photo 18: Bottom side 15mm	NA
	NA



Report No.: ZR/2020/5004606

#### 4. EUT Constructional Details

