FCC RF Test Report

APPLICANT: Xiaomi Communications Co., Ltd.

EQUIPMENT: Mobile Phone

BRAND NAME : Xiaomi

MODEL NAME : 2201122G

FCC ID : 2AFZZ122G

STANDARD : 47 CFR Part 2, 22, 27

CLASSIFICATION : PCS Licensed Transmitter Held to Ear (PCE)

TEST DATE(S) : Dec. 02, 2021

We, Sporton International (Kunshan) Inc., would like to declare that the tested sample has been evaluated in accordance with the procedures given in ANSI C63.26-2015 and shown compliance with the applicable technical standards.

The test results in this report apply exclusively to the tested model / sample. Without written approval of Sporton International (Kunshan) Inc., the test report shall not be reproduced except in full.

Reviewed by: Jason Jia / Supervisor

JasonJia

Approved by: Alex Wang / Manager

Sporton International (Kunshan) Inc.

No. 1098, Pengxi North Road, Kunshan Economic Development Zone Jiangsu Province 215300 People's Republic of China

Page Number : 1 of 12
Report Issued Date : Dec. 20, 2021
Report Version : Rev. 01

Report Template No.: BU5-FGLTE Version 2.0

TABLE OF CONTENTS

RE	VISIO	N HISTORY	3
su	MMAR	Y OF TEST RESULT	4
1	GENE	RAL DESCRIPTION	5
	1.1 1.2 1.3 1.4 1.5 1.6 1.7	Applicant Manufacturer Product Feature of Equipment Under Test Product Specification of Equipment Under Test Modification of EUT Testing Location Test Software Applicable Standards	5 5 5
2	TEST	CONFIGURATION OF EQUIPMENT UNDER TEST	7
	2.1 2.2 2.3 2.4	Test Mode Connection Diagram of Test System Support Unit used in test configuration and system Frequency List of Low/Middle/High Channels	7 8
3	RADI		
	3.1 3.2 3.3 3.4	Measuring Instruments Test Setup Test Result of Radiated Test Radiated Spurious Emission	9 9
4	LIST	OF MEASURING EQUIPMENT	11
1.1 Applicant 1.2 Manufacturer	12		

TEL: +86-512-57900158 FAX: +86-512-57900958 FCC ID: 2AFZZ122G Page Number : 2 of 12
Report Issued Date : Dec. 20, 2021
Report Version : Rev. 01

Report No. : FG1O1701G

Report Template No.: BU5-FGLTE Version 2.0

REVISION HISTORY

REPORT NO.	VERSION	DESCRIPTION	ISSUED DATE
FG101701G	Rev. 01	Initial issue of report	Dec. 20, 2021

TEL: +86-512-57900158 FAX: +86-512-57900958 FCC ID: 2AFZZ122G Page Number : 3 of 12
Report Issued Date : Dec. 20, 2021
Report Version : Rev. 01

Report Template No.: BU5-FGLTE Version 2.0

SUMMARY OF TEST RESULT

Report Section	FCC Rule	Description	Limit	Result	Remark
	§2.1046	Conducted Output Power	Reporting Only	PASS	1
-	§27.50(h)(2)	Equivalent Isotropic Radiated Power (Band 7)	EIRP < 2Watt	DACC	1
	§27.50(d)(4)	Equivalent Isotropic Radiated Power (Band 4)	EIRP < 1Watt	PASS	1
-	N/A	Peak-to-Average Ratio	<13 dB	PASS	1
-	§2.1049	Occupied Bandwidth	Reporting Only	PASS	1
_	§2.1051 §27.53(h)	Conducted Band Edge Measurement (Band 4)	< 43+10log10(P[Watts])	PASS	1
	§27.53(m)(4)	Conducted Band Edge Measurement (Band 7)	§27.53(m)(4)	17.00	,
_	§2.1051 §27.53(h)	Conducted Spurious Emission (Band 4)	< 43+10log10(P[Watts])	PASS	1
	§2.1051 §27.53(m)(4)	Conducted Spurious Emission (Band 7)	< 55+10log ₁₀ (P[Watts])	17.00	
-	§2.1055 §27.54	Frequency Stability Temperature & Voltage	Within Authorized Band	PASS	1
3.4	§2.1053 §27.53(h)	Radiated Spurious Emission (Band 4)	< 43+10log ₁₀ (P[Watts])	PASS	Under limit 27.51 dB at
3.4	§2.1053 §27.53(m)(4)	Radiated Spurious Emission (Band 7)	< 55+10log ₁₀ (P[Watts])		10104.000 MHz

Remark 1:

The test items of inter band CA were cover by LTE single carrier due to the CA power is reduced according to 3GPP MPR.

Declaration of Conformity:

The test results with all measurement uncertainty excluded are presented in accordance with the regulation limits or requirements declared by manufacturers.

Comments and Explanations:

The declared of product specification for EUT presented in the report are provided by the manufacturer, and the manufacturer takes all the responsibilities for the accuracy of product specification.

TEL: +86-512-57900158 FAX: +86-512-57900958 FCC ID: 2AFZZ122G Page Number : 4 of 12
Report Issued Date : Dec. 20, 2021
Report Version : Rev. 01

Report Template No.: BU5-FGLTE Version 2.0

1 General Description

1.1 Applicant

Xiaomi Communications Co., Ltd.

#019, 9th Floor, Building 6, 33 Xi'erqi Middle Road, Haidian District, Beijing, China, 100085

Report No.: FG101701G

1.2 Manufacturer

Xiaomi Communications Co., Ltd.

#019, 9th Floor, Building 6, 33 Xi'erqi Middle Road, Haidian District, Beijing, China, 100085

1.3 Product Feature of Equipment Under Test

Product Feature						
Equipment	Mobile Phone					
Brand Name	Xiaomi					
Model Name	2201122G					
FCC ID	2AFZZ122G					
IMEI Code	Radiation: 863690050059678/863690050059686					
HW Version	P2.1					
SW Version	MIUI 13					
EUT Stage	Identical Prototype					

Remark: The above EUT's information was declared by manufacturer. Please refer to the specifications or user's manual for more detailed description.

1.4 Product Specification of Equipment Under Test

	Standards-related Product Specification
Tx Frequency	LTE Band 4: 1710 MHz ~ 1755 MHz
1 x 1 requericy	LTE Band 7 : 2500 MHz ~ 2570 MHz
Rx Frequency	LTE Band 4 : 2110 MHz ~ 2155 MHz
TX Frequency	LTE Band 7 : 2620 MHz ~ 2690 MHz
Uplink CA Bands	4A-7A
Type of Modulation	QPSK / 16QAM / 64QAM / 256QAM

1.5 Modification of EUT

No modifications are made to the EUT during all test items.

 Sporton International (Kunshan) Inc.
 Page Number
 : 5 of 12

 TEL: +86-512-57900158
 Report Issued Date
 : Dec. 20, 2021

 FAX: +86-512-57900958
 Report Version
 : Rev. 01

FCC ID : 2AFZZ122G Report Template No.: BU5-FGLTE Version 2.0

1.6 Testing Location

Sporton International (Kunshan) Inc. is accredited to ISO/IEC 17025:2017 by American Association for Laboratory Accreditation with Certificate Number 5145.02.

Test Firm	Sporton International (F	porton International (Kunshan) Inc.					
	No. 1098, Pengxi North Road, Kunshan Economic Development Zone						
Test Site Location	Jiangsu Province 215300 People's Republic of China						
lest Site Location	TEL: +86-512-57900158						
	FAX: +86-512-57900958						
	Sporton Site No.	FCC Designation No.	FCC Test Firm				
Test Site No.	Sporton Site No.	rec besignation No.	Registration No.				
	03CH04-KS	CN1257	314309				

1.7 Test Software

Item	Site	Manufacture	Name	Version	
1.	03CH04-KS	AUDIX	E3	6.2009-8-24a	

1.8 Applicable Standards

According to the specifications of the manufacturer, the EUT must comply with the requirements of the following standards:

- 47 CFR Part 2, 27
- ANSI C63.26-2015
- FCC KDB 971168 D01 Power Meas License Digital Systems v03r01
- FCC KDB 412172 D01 Determining ERP and EIRP v01r01

Remark:

- All test items were verified and recorded according to the standards and without any deviation during the test.
- 2. This EUT has also been tested and complied with the requirements of FCC Part 15, Subpart B, recorded in a separate test report.

Sporton International (Kunshan) Inc.

TEL: +86-512-57900158 FAX: +86-512-57900958 FCC ID: 2AFZZ122G Page Number : 6 of 12
Report Issued Date : Dec. 20, 2021
Report Version : Rev. 01

Report Template No.: BU5-FGLTE Version 2.0

2 Test Configuration of Equipment Under Test

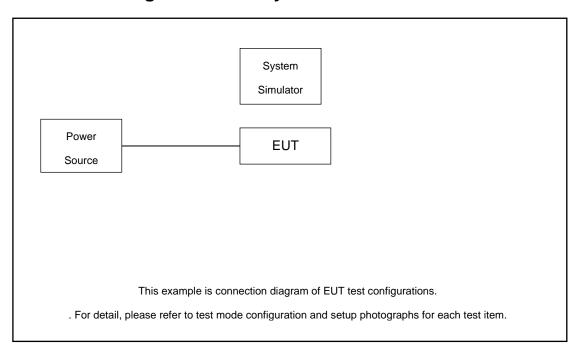
2.1 Test Mode

Antenna port conducted and radiated test items listed below are performed according to KDB 971168 D01 Power Meas License Digital Systems v03r01 with maximum output power.

Radiated measurements are performed by rotating the EUT in three different orthogonal test planes to find the maximum emission.

T	-		Bandwidth (MHz)			Modulation			RB#			Test Channel		nnel		
Test Items	Band		5	10	15	20	QPSK	16QAM	64QAM	256QAM	1	Half	Full	Г	М	Н
Radiated	Radiated															
Spurious	Spurious 4A-7		Worst Case									V	,			
Emission	on															
	1.	The r	e mark " v " means that this configuration is chosen for testing													
Note	2.	The r	mark "-"	means t	hat this b	andwidt	h is not s	upported.								
Note	3.	The o	device is	investig	ated fror	n 30MH:	z to 10 tin	nes of funda	mental signa	al for radiated s	purious	emissior	n test un	der dif	ferent	RB
		size/	offset an	d modul	ations in	explorat	tory test.	Subsequent	ly, only the v	vorst case emis	sions ar	e reporte	ed.			

2.2 Connection Diagram of Test System



The EUT has been configuration operated in a manner tended to maximize its emission characteristics in a typical application.

Sporton International (Kunshan) Inc.

TEL: +86-512-57900158 FAX: +86-512-57900958 FCC ID: 2AFZZ122G Page Number : 7 of 12
Report Issued Date : Dec. 20, 2021
Report Version : Rev. 01

Report Template No.: BU5-FGLTE Version 2.0

2.3 Support Unit used in test configuration and system

Item	Equipment	Trade Name	Model No.	FCC ID	Data Cable	Power Cord
1.	Base Station	Anritsu	MT8821C	Fcc DoC	N/A	Shielded, 1.5m

2.4 Frequency List of Low/Middle/High Channels

	LTE Band 4 Channel and Frequency List									
BW [MHz]	Channel/Frequency(MHz)	Lowest	Middle	Highest						
20	Channel	20050	20175	20300						
20	Frequency	1720	1732.5	1745						
15	Channel	20025	20175	20325						
15	Frequency	1717.5	1732.5	1747.5						
10	Channel	20000	20175	20350						
10	Frequency	1715	1732.5	1750						
5	Channel	19975	20175	20375						
5	Frequency	1712.5	1732.5	1752.5						
3	Channel	19965	20175	20385						
3	Frequency	1711.5	1732.5	1753.5						
1.4	Channel	19957	20175	20393						
1.4	Frequency	1710.7	1732.5	1754.3						

	LTE Band 7 Channel and Frequency List									
BW [MHz]	Channel/Frequency(MHz)	Lowest	Middle	Highest						
20	Channel	20850	21100	21350						
20	Frequency	2510	2535	2560						
15	Channel	20825	21100	21375						
15	Frequency	2507.5	2535	2562.5						
10	Channel	20800	21100	21400						
10	Frequency	2505	2535	2565						
5	Channel	20775	21100	21425						
o O	Frequency	2502.5	2535	2567.5						

TEL: +86-512-57900158 FAX: +86-512-57900958 FCC ID: 2AFZZ122G Page Number : 8 of 12
Report Issued Date : Dec. 20, 2021
Report Version : Rev. 01

Report Template No.: BU5-FGLTE Version 2.0

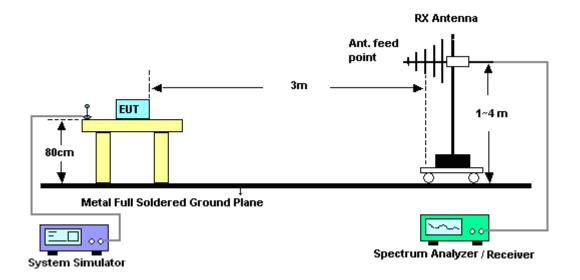
3 Radiated Test Items

3.1 Measuring Instruments

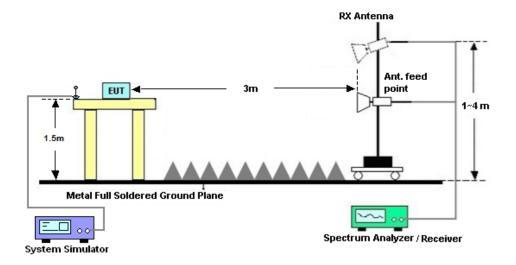
See list of measuring instruments of this test report.

3.2 Test Setup

3.2.1 For radiated test from 30MHz to 1GHz



3.2.2 For radiated test above 1GHz



3.3 Test Result of Radiated Test

Please refer to Appendix A.

Sporton International (Kunshan) Inc.

TEL: +86-512-57900158 FAX: +86-512-57900958 FCC ID: 2AFZZ122G Page Number : 9 of 12
Report Issued Date : Dec. 20, 2021
Report Version : Rev. 01

Report No.: FG101701G

Report Template No.: BU5-FGLTE Version 2.0

3.4 Radiated Spurious Emission

3.4.1 Description of Radiated Spurious Emission

For LTE Band 4

The radiated spurious emission was measured by substitution method according to ANSI C63.26.

The power of any emission outside of the authorized operating frequency ranges must be attenuated below the transmitter power (P) by a factor of at least 43 + 10 log (P) dB.

For Band 7

The power of any emission outside of the authorized operating frequency ranges must be attenuated below the transmitter power (P) by a factor of at least 55 + 10 log (P) dB.

The spectrum is scanned from 30 MHz up to a frequency including its 10th harmonic.

3.4.2 Test Procedures

- 1. The testing follows ANSI C63.26 Section 5.5
- 2. The EUT was placed on a turntable with 0.8 meter height for frequency below 1GHz and 1.5 meter height for frequency above 1GHz respectively above ground.
- 3. The EUT was set 3 meters from the receiving antenna mounted on the antenna tower.
- 4. The table was rotated 360 degrees to determine the position of the highest spurious emission.
- 5. The height of the receiving antenna is varied between 1m to 4m to search the maximum spurious emission for both horizontal and vertical polarizations.
- 6. During the measurement, the system simulator parameters were set to force the EUT transmitting at maximum output power.
- 7. Make the measurement with the spectrum analyzer's RBW = 1MHz, VBW = 3MHz, taking the record of maximum spurious emission.
- 8. A horn antenna was substituted in place of the EUT and was driven by a signal generator.
- 9. Tune the output power of signal generator to the same emission level with EUT maximum spurious emission.
- 10. EIRP (dBm) = S.G. Power Tx Cable Loss + Tx Antenna Gain
- 11. ERP (dBm) = EIRP 2.15
- 12. For Band 5

The RF fundamental frequency should be excluded against the limit line in the operating frequency band.

The limit line is derived from 43 + 10log(P)dB below the transmitter power P(Watts)

- = P(W) [43 + 10log(P)] (dB)
- = [30 + 10log(P)] (dBm) [43 + 10log(P)] (dB)
- = -13dBm.
- 13. For Band 7:

The limit line is derived from 55 + 10log(P)dB below the transmitter power P(Watts)

Sporton International (Kunshan) Inc.

TEL: +86-512-57900158 FAX: +86-512-57900958 FCC ID: 2AFZZ122G Page Number : 10 of 12
Report Issued Date : Dec. 20, 2021
Report Version : Rev. 01

Report Template No.: BU5-FGLTE Version 2.0

4 List of Measuring Equipment

Instrument	Manufacturer	Model No.	Serial No.	Characteristics	Calibration Date	Test Date	Due Date	Remark
EXA Spectrum Analyzer	Keysight	N9010A	MY55150244	10Hz-44G,MAX 30dB	Apr. 13, 2021	Dec. 02, 2021	Apr. 12, 2022	Radiation (03CH04-KS)
Loop Antenna	R&S	HFH2-Z2	100321	9kHz~30MHz	Oct. 30, 2021	Dec. 02, 2021	Oct. 29, 2022	Radiation (03CH04-KS)
Bilog Antenna	TeseQ	CBL6111D	49922	30MHz-1GHz	May 30, 2021	Dec. 02, 2021	May 29, 2022	Radiation (03CH04-KS)
Horn Antenna	Schwarzbeck	BBHA9120D	1356	1GHz~18GHz	Apr. 18, 2021	Dec. 02, 2021	Apr. 17, 2022	Radiation (03CH04-KS)
SHF-EHF Horn	Com-power	AH-840	101070	18GHz~40GHz	Jan. 06, 2021	Dec. 02, 2021	Jan. 05, 2022	Radiation (03CH04-KS)
Amplifier	SONOMA	310N	187289	9KHz-1GHz	Jan. 06, 2021	Dec. 02, 2021	Jan. 05, 2022	Radiation (03CH04-KS)
Amplifier	MITEQ	EM18G40G GA	060728	18~40GHz	Jan. 07, 2021	Dec. 02, 2021	Jan. 06, 2022	Radiation (03CH04-KS)
high gain Amplifier	MITEQ	AMF-7D-00 101800-30-1 0P	2025788	1Ghz-18Ghz	Jan. 06, 2021	Dec. 02, 2021	Jan. 05, 2022	Radiation (03CH04-KS)
Amplifier	Keysight	83017A	MY57280106	500MHz~26.5GHz	Oct. 13, 2021	Dec. 02, 2021	Oct. 12, 2022	Radiation (03CH04-KS)
AC Power Source	Chroma	61601	F104090004	N/A	NCR	Dec. 02, 2021	NCR	Radiation (03CH04-KS)
Turn Table	ChamPro	EM 1000-T	060762-T	0~360 degree	NCR	Dec. 02, 2021	NCR	Radiation (03CH04-KS)
Antenna Mast	ChamPro	EM 1000-A	060762-A	1 m~4 m	NCR	Dec. 02, 2021	NCR	Radiation (03CH04-KS)

NCR: No Calibration Required

Sporton International (Kunshan) Inc.

TEL: +86-512-57900158 FAX: +86-512-57900958 FCC ID: 2AFZZ122G Page Number : 11 of 12
Report Issued Date : Dec. 20, 2021
Report Version : Rev. 01

Report No.: FG101701G

Report Template No.: BU5-FGLTE Version 2.0

5 Uncertainty of Evaluation

The measurement uncertainties shown below were calculated in accordance with the requirements of ANSI 63.26-2015. All the measurement uncertainty value were shown with a coverage K=2 to indicate 95% level of confidence. The measurement data show herein meets or exceeds the CISPR measurement uncertainty values specified in CISPR 16-4-2 and can be compared directly to specified limit to determine compliance.

<u>Uncertainty of Radiated Emission Measurement (30 MHz ~ 1000 MHz)</u>

Measuring Uncertainty for a Level of	3.3dB
Confidence of 95% (U = 2Uc(y))	0.000

Uncertainty of Radiated Emission Measurement (1 GHz ~ 18 GHz)

Measuring Uncertainty for a Level of	2.8dB
Confidence of 95% (U = 2Uc(y))	2.0UB

<u>Uncertainty of Radiated Emission Measurement (18 GHz ~ 40 GHz)</u>

Measuring Uncertainty for a Level of	2.8dB
Confidence of 95% (U = 2Uc(y))	2.0UB

Sporton International (Kunshan) Inc.

TEL: +86-512-57900158 FAX: +86-512-57900958 FCC ID: 2AFZZ122G Page Number : 12 of 12
Report Issued Date : Dec. 20, 2021
Report Version : Rev. 01

Report Template No.: BU5-FGLTE Version 2.0

Appendix A. Test Results of Radiated Test

Radiated Spurious Emission

Test Engineer :	Chris Chen	Temperature :	22~23℃	
		Relative Humidity :	41~42%	

Ant 5+4:

ULCA_4A-7A								
Channel	Frequency (MHz)	EIRP (dBm)	Limit (dBm)	Over Limit (dB)	S.G. Power (dBm)	TX Cable loss (dB)	TX Antenna Gain (dBi)	Polarization (H/V)
LTE B4 BW 20MHz Middle 1RB0,QPSK	3447	-54.20	-13	-41.20	-64.94	2.60	13.34	Н
	5169	-57.91	-13	-44.91	-68.42	3.01	13.52	Н
	6900	-56.01	-13	-43.01	-66.21	3.27	13.47	Н
	3447	-53.94	-13	-40.94	-64.68	2.60	13.34	V
	5169	-57.93	-13	-44.93	-68.44	3.01	13.52	V
	6900	-56.68	-13	-43.68	-66.88	3.27	13.47	V
LTE B7 BW 20MHz Middle 1RB0,QPSK	5052	-57.18	-25	-32.18	-59.81	1.09	5.87	Н
	7584	-54.77	-25	-29.77	-57.17	1.37	5.92	Н
	10104	-52.53	-25	-27.53	-56.42	1.64	7.68	Н
	5052	-57.41	-25	-32.41	-60.04	1.09	5.87	V
	7584	-54.32	-25	-29.32	-56.72	1.37	5.92	V
	10104	-52.51	-25	-27.51	-56.40	1.64	7.68	V

Remark: Spurious emissions within 30-1000MHz were found more than 20dB below limit line.

Sporton International (Kunshan) Inc.

TEL: +86-512-57900158 FAX: +86-512-57900958 FCC ID: 2AFZZ122G Page Number : A1 of A1
Report Issued Date : Dec. 20, 2021
Report Version : Rev. 01