# **FCC RF Test Report**

APPLICANT : Xiaomi Communications Co., Ltd.

**EQUIPMENT**: Mobile Phone

BRAND NAME : Redmi

MODEL NAME : M1901F7G

FCC ID : 2AFZZ-RMSF7G

STANDARD : FCC 47 CFR Part 2, 22(H), 24(E), 27(L)

**CLASSIFICATION**: PCS Licensed Transmitter Held to Ear (PCE)

The product was received on Oct. 23, 2018 and completely tested on Dec. 26, 2018. We, Sporton International (Kunshan) Inc., would like to declare that the tested sample has been evaluated in accordance with the procedures given in ANSI C63.26-2015 and shown compliance with the applicable technical standards.

The test results in this report apply exclusively to the tested model / sample. Without written approval of Sporton International (Kunshan) Inc., the test report shall not be reproduced except in full.



Approved by: James Huang / Manager

Sporton International (Kunshan) Inc.

No. 1098, Pengxi North Road, Kunshan Economic Development Zone, Jiangsu Province 215335, China

Sporton International (Kunshan) Inc.

TEL: +86-512-57900158 FAX: +86-512-57900958 FCCID: 2AFZZ-RMSF7G Page Number : 1 of 22 Report Issued Date : Jan. 16, 2019

Report No.: FG8O2308A

Report Version : Rev. 01

# **TABLE OF CONTENTS**

RE	VISIO	N HISTORY	3
SU	MMAF	RY OF TEST RESULT	4
1	GEN	ERAL DESCRIPTION	5
	1.1	Applicant	5
	1.2	Manufacturer	
	1.3	Product Feature of Equipment Under Test	
	1.4	Product Specification of Equipment Under Test	
	1.5	Modification of EUT	
	1.6	Maximum ERP/EIRP Power, Frequency Tolerance, and Emission Designator	7
	1.7	Testing Location	8
	1.8	Applicable Standards	8
2	TEST	CONFIGURATION OF EQUIPMENT UNDER TEST	9
	2.1	Test Mode	
	2.2	Connection Diagram of Test System	10
	2.3	Support Unit used in test configuration	
	2.4	Measurement Results Explanation Example	
	2.5	Frequency List of Low/Middle/High Channels	11
3	CON	DUCTED TEST RESULT	12
	3.1	Measuring Instruments	12
	3.2	Test Setup	12
	3.3	Test Result of Conducted Test	
	3.4	Conducted Output Power and ERP/EIRP	
	3.5	Peak-to-Average Ratio	
	3.6	99% Occupied Bandwidth and 26dB Bandwidth Measurement	
	3.7	Conducted Band Edge	
	3.8	Conducted Spurious Emission	
	3.9	Frequency Stability	
4	RAD	IATED TEST ITEMS	
	4.1	Measuring Instruments	
	4.2	Test Setup	
	4.3	Test Result of Radiated Test	
	4.4	Field Strength of Spurious Radiation Measurement	
5	LIST	OF MEASURING EQUIPMENT	21
6	UNC	ERTAINTY OF EVALUATION	22
ΑP	PEND	IX A. TEST RESULTS OF CONDUCTED TEST	
ΑP	PEND	IX B. TEST RESULTS OF RADIATED TEST	

APPENDIX C. TEST SETUP PHOTOGRAPHS

TEL: +86-512-57900158 FAX: +86-512-57900958 FCC ID: 2AFZZ-RMSF7G Page Number : 2 of 22
Report Issued Date : Jan. 16, 2019
Report Version : Rev. 01

Report No.: FG8O2308A

# **REVISION HISTORY**

REPORT NO.	VERSION	DESCRIPTION	ISSUED DATE
FG8O2308A	Rev. 01	Initial issue of report	Jan. 16, 2019

Sporton International (Kunshan) Inc.

TEL: +86-512-57900158 FAX: +86-512-57900958 FCC ID: 2AFZZ-RMSF7G Page Number : 3 of 22
Report Issued Date : Jan. 16, 2019
Report Version : Rev. 01

Report No.: FG8O2308A

# **SUMMARY OF TEST RESULT**

Report Section	FCCRINA Description		Limit	Result	Remark
	§2.1046	Conducted Output Power	Reporting Only	PASS	-
0.4	§22.913(a)(5)	Effective Radiated Power	< 7 Watts	PASS	-
3.4	§24.232(c)	Equivalent Isotropic Radiated Power	< 2 Watts	PASS	-
	§27.50(d)(4)	Equivalent Isotropic Radiated Power	< 1 Watts	PASS	-
3.5	§24.232(d)	Peak-to-Average Ratio	< 13 dB	PASS	-
3.6	§2.1049	Occupied Bandwidth	Reporting Only	PASS	-
3.7	§2.1051 §22.917(a) §24.238(a) §27.53(h)	Band Edge Measurement	< 43+10log10(P[Watts])	PASS	-
3.8	§2.1051 §22.917(a) §24.238(a) §27.53(h)	Conducted Emission	< 43+10log10(P[Watts])	PASS	-
	§2.1055 §22.355	Frequency Stability	< 2.5 ppm for Part 22H		
3.9	§2.1055 §24.235 §27.54	for Temperature & Voltage	Within Authorized Band	PASS	-
4.4	§2.1053 §22.917(a) §24.238(a) §27.53(h)	Field Strength of Spurious Radiation	< 43+10log10(P[Watts])	PASS	Under limit 36.45 dB at 2510.000 MHz

Sporton International (Kunshan) Inc.

TEL: +86-512-57900158 FAX: +86-512-57900958 FCC ID: 2AFZZ-RMSF7G Page Number : 4 of 22
Report Issued Date : Jan. 16, 2019
Report Version : Rev. 01

Report No.: FG8O2308A

# 1 General Description

# 1.1 Applicant

#### Xiaomi Communications Co., Ltd.

The Rainbow City of China Resources, NO.68, Qinghe Middle Street, Haidian District, Beijing, China

Report No.: FG8O2308A

#### 1.2 Manufacturer

#### Xiaomi Communications Co., Ltd.

The Rainbow City of China Resources, NO.68, Qinghe Middle Street, Haidian District, Beijing, China

# 1.3 Product Feature of Equipment Under Test

	Product Feature		
Equipment	Mobile Phone		
Brand Name	Redmi		
Model Name	M1901F7G		
FCC ID	2AFZZ-RMSF7G		
EUT supports Radios application	GSM/GPRS/EGPRS/WCDMA/HSPA/DC-HSDPA/ HSPA+/LTE/ WLAN 2.4GHz 802.11b/g/n HT20 WLAN 5GHz 802.11a/n HT20/HT40 WLAN 5GHz 802.11ac VHT20/VHT40/VHT80 Bluetooth BR/EDR/LE		
IMEI Code	Conducted: 867325040003678/867325040006655 Radiation: 864605040003411/864605040007750		
HW Version	P2		
SW Version	MIUI10		
EUT Stage	Identical Prototype		

#### Remark:

- **1.** The above EUT's information was declared by manufacturer. Please refer to the specifications or user's manual for more detailed description.
- 2. There are three samples under test, the difference of three samples is for memory: sample 1 is 3+32GB capacity, sample 2 is 4+64GB capacity and sample 3 is 4+128GB capacity. According to the difference, sample 1 perform full test.

 Sporton International (Kunshan) Inc.
 Page Number
 : 5 of 22

 TEL: +86-512-57900158
 Report Issued Date
 : Jan. 16, 2019

 FAX: +86-512-57900958
 Report Version
 : Rev. 01

FCC ID: 2AFZZ-RMSF7G Report Template No.: BU5-FG22/24/27 Version 2.0

# 1.4 Product Specification of Equipment Under Test

Standards	-related Pro	oduct Specification		
	GSM/GPF	RS/EDGE:		
	850:	824.2 MHz ~ 848.8 MHz		
	1900:	1850.2 MHz ~ 1909.8MHz		
Tx Frequency	WCDMA:			
. ,	Band V:	826.4 MHz ~ 846.6 MHz		
	Band II:	1852.4 MHz ~ 1907.6 MHz		
	Band IV:	1712.4 MHz ~ 1752.6 MHz		
	GSM/GPF	RS/EDGE:		
	850:	869.2 MHz ~ 893.8 MHz		
	1900:	1930.2 MHz ~ 1989.8 MHz		
Rx Frequency	WCDMA:			
	Band V:	871.4 MHz ~ 891.6 MHz		
	Band II:	1932.4 MHz ~ 1987.6 MHz		
	Band IV:	2112.4 MHz ~ 2152.6 MHz		
	GSM/GPRS/EDGE:			
	850:	32.79 dBm		
	1900:	30.94 dBm		
Maximum Output Power to Antenna	WCDMA:			
	Band V:	23.54 dBm		
	Band II:	23.96 dBm		
	Band IV:	23.65 dBm		
Antenna Type	Fixed Interr	nal Antenna		
	Cellular Band: -2.80 dBi			
Antenna Gain	PCS Band:	-0.56 dBi		
	AWS Band: -0.25 dBi			
	GSM: GMS			
	GPRS: GM			
	EDGE: GM			
Type of Modulation	WCDMA: BPSK (Uplink) HSDPA/DC-HSDPA: QPSK (Uplink)			
	HSUPA: QPSK (Uplink)			
	HSPA+: 16QAM (uplink)			
	DC-HSDPA: 64QAM			

# 1.5 Modification of EUT

No modifications are made to the EUT during all test items.

Sporton International (Kunshan) Inc.

TEL: +86-512-57900158 FAX: +86-512-57900958 FCC ID: 2AFZZ-RMSF7G Page Number : 6 of 22
Report Issued Date : Jan. 16, 2019
Report Version : Rev. 01

Report No.: FG8O2308A

# 1.6 Maximum ERP/EIRP Power, Frequency Tolerance, and Emission Designator

FCC Rule	System	Type of Modulation	Maximum ERP/EIRP (W)	Frequency Tolerance (ppm)	Emission Designator
Part 22H	GSM850 GSM	GMSK	0.6081	0.0407 ppm	243KGXW
Part 22H	GSM850 EDGE class 8	8PSK	0.1222	0.0335 ppm	247KG7W
Part 22H	WCDMA Band V RMC 12.2Kbps	BPSK	0.0723	0.0514 ppm	4M14F9W
Part 24E	GSM1900 GSM	GMSK	1.0914	0.0176 ppm	242KGXW
Part 24E	GSM1900 EDGE class 8	8PSK	0.3855	0.0186 ppm	243KG7W
Part 24E	WCDMA Band II RMC 12.2Kbps	BPSK	0.2188	0.0112 ppm	4M14F9W
Part 27L	WCDMA Band IV RMC 12.2Kbps	BPSK	0.2186	0.0144 ppm	4M13F9W

Sporton International (Kunshan) Inc.

TEL: +86-512-57900158 FAX: +86-512-57900958 FCC ID: 2AFZZ-RMSF7G Page Number : 7 of 22
Report Issued Date : Jan. 16, 2019
Report Version : Rev. 01

Report Template No.: BU5-FG22/24/27 Version 2.0

# 1.7 Testing Location

Sporton International (Kunshan) Inc. is accredited to ISO 17025 by National Voluntary Laboratory Accreditation Program (NVLAP code: 600155-0).

Test Site	Sporton International (Kunshan) Inc.					
Test Site Location	No. 1098, Pengxi North Road, Kunshan Economic Development Zone, Jiangsu Province 215335, China TEL: 86-512-57900158 FAX: 86-512-57900958					
	Sporton Site No. FCC designation No. FCC Test Firm Registration No.					
Test Site No.	TH01-KS	CN5013	620027			
	03CH06-KS	CN3013	630927			

# 1.8 Applicable Standards

According to the specifications of the manufacturer, the EUT must comply with the requirements of the following standards:

- 47 CFR Part 2, 22(H), 24(E), 27(L)
- ANSI C63.26-2015
- FCC KDB 971168 D01 Power Meas. License Digital Systems v03r01
- FCC KDB 412172 D01 Determining ERP and EIRP v01r01

#### Remark:

- All test items were verified and recorded according to the standards and without any deviation during the test.
- 2. This EUT has also been tested and complied with the requirements of FCC Part 15, Subpart B, recorded in a separate test report.

Sporton International (Kunshan) Inc.
TEL: +86-512-57900158

FAX: +86-512-57900958 FCC ID: 2AFZZ-RMSF7G Page Number : 8 of 22
Report Issued Date : Jan. 16, 2019
Report Version : Rev. 01

Report No.: FG8O2308A

# 2 Test Configuration of Equipment Under Test

## 2.1 Test Mode

Antenna port conducted and radiated test items were performed according to KDB 971168 D01 Power Meas. License Digital Systems v03r01 with maximum output power.

Radiated measurements were performed with rotating EUT in different three orthogonal test planes to find the maximum emission.

Radiated emissions were investigated as following frequency range:

- 1. 30 MHz to 10th harmonic for GSM850 and WCDMA Band V.
- 2. 30 MHz to 10th harmonic for WCDMA Band IV.
- 3. 30 MHz to 10th harmonic for GSM1900 and WCDMA Band II.

All modes and data rates and positions were investigated.

Test modes are chosen to be reported as the worst case configuration below:

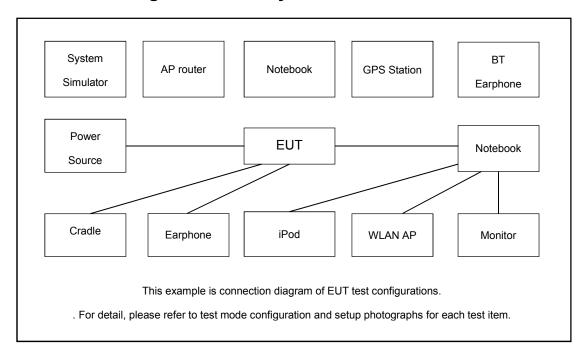
	Test Modes						
Band	Radiated TCs	Conducted TCs					
CSM 950	■ GSM Link	■ GSM Link					
GSM 850	■ EDGE class 8 Link	■ EDGE class 8 Link					
GSM 1900	■ GSM Link	■ GSM Link					
GSW 1900	■ EDGE class 8 Link	■ EDGE class 8 Link					
WCDMA Band V ■ RMC 12.2Kbps Link		■ RMC 12.2Kbps Link					
WCDMA Band II ■ RMC 12.2Kbps Link		■ RMC 12.2Kbps Link					
WCDMA Band IV	■ RMC 12.2Kbps Link	■ RMC 12.2Kbps Link					

Sporton International (Kunshan) Inc. TEL: +86-512-57900158

FAX: +86-512-57900958 FCC ID: 2AFZZ-RMSF7G Page Number : 9 of 22
Report Issued Date : Jan. 16, 2019
Report Version : Rev. 01

Report Template No.: BU5-FG22/24/27 Version 2.0

# 2.2 Connection Diagram of Test System



# 2.3 Support Unit used in test configuration

Item	Equipment	Trade Name	Model No.	FCC ID	Data Cable	Power Cord
1.	System Simulator	Anritsu	MT8820C	N/A	N/A	Unshielded, 1.8 m
2.	DC Power Supply	GW INSTEK	GPS-3030D	N/A	N/A	Unshielded, 1.8m
3.	Earphone	Xiaomi	EM023	N/A	Unshielded,1.2m	N/A

# 2.4 Measurement Results Explanation Example

#### For all conducted test items:

The offset level is set in the spectrum analyzer to compensate the RF cable loss and attenuator factor between RF conducted output port and spectrum analyzer. With the offset compensation, the spectrum analyzer reading level will be exactly the RF output level.

The spectrum analyzer offset is derived from RF cable loss and attenuator factor.

Offset = RF cable loss + attenuator factor.

The following shows an offset computation example with RF cable loss 4.3 dB and a 10dB attenuator.

#### Example:

 $Offset(dB) = RF \ cable \ loss(dB) + attenuator \ factor(dB).$ = 4.3 + 10 = 14.3 (dB)

Sporton International (Kunshan) Inc.

TEL: +86-512-57900158 FAX: +86-512-57900958 FCC ID: 2AFZZ-RMSF7G Page Number : 10 of 22 Report Issued Date : Jan. 16, 2019

Report No.: FG8O2308A

Report Version : Rev. 01

# 2.5 Frequency List of Low/Middle/High Channels

Frequency List							
Band	Middle	Highest					
CCMOEO	Channel	128	189	251			
GSM850	Frequency	824.2	836.4	848.8			
WCDMA	Channel	4132	4182	4233			
Band V	Frequency	826.4	836.4	846.6			
CCM4000	Channel	512	661	810			
GSM1900	Frequency	1850.2	1880.0	1909.8			
WCDMA	Channel	9262	9400	9538			
Band II	Frequency	1852.4	1880.0	1907.6			
WCDMA	Channel	1312	1413	1513			
Band IV	Frequency	1712.4	1732.6	1752.6			

Sporton International (Kunshan) Inc.

TEL: +86-512-57900158 FAX: +86-512-57900958 FCC ID: 2AFZZ-RMSF7G Page Number : 11 of 22
Report Issued Date : Jan. 16, 2019
Report Version : Rev. 01

Report Template No.: BU5-FG22/24/27 Version 2.0


## 3 Conducted Test Result

# 3.1 Measuring Instruments

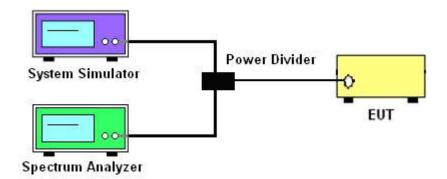
See list of measuring instruments of this test report.

## 3.2 Test Setup

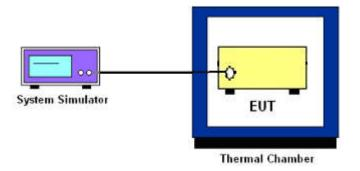
## 3.2.1 Conducted Output Power



# 3.2.2 Peak-to-Average Ratio, Occupied Bandwidth, Conducted Band-Edge and Conducted Spurious Emission



## 3.2.3 Frequency Stability



## 3.3 Test Result of Conducted Test

Please refer to Appendix A.

Sporton International (Kunshan) Inc.

TEL: +86-512-57900158 FAX: +86-512-57900958 FCC ID: 2AFZZ-RMSF7G Page Number : 12 of 22
Report Issued Date : Jan. 16, 2019
Report Version : Rev. 01

Report No.: FG8O2308A

# 3.4 Conducted Output Power and ERP/EIRP

#### 3.4.1 Description of the Conducted Output Power and ERP/EIRP

A system simulator was used to establish communication with the EUT. Its parameters were set to enforce EUT transmitting at the maximum power. The measured power in the radio frequency on the transmitter output terminals shall be reported.

The ERP of mobile transmitters must not exceed 7 Watts for GSM850 and WCDMA Band V.

The EIRP of mobile transmitters must not exceed 2 Watts for GSM1900 and WCDMA Band II.

The EIRP of mobile transmitters must not exceed 1 Watts for WCDMA Band IV.

According to KDB 412172 D01 Power Approach,

EIRP =  $P_T$  +  $G_T$  –  $L_C$ , ERP = EIRP -2.15, where

 $P_T$  = transmitter output power in dBm

 $G_T$  = gain of the transmitting antenna in dBi

L<sub>C</sub> = signal attenuation in the connecting cable between the transmitter and antenna in dB

#### 3.4.2 Test Procedures

- 1. The testing follows ANSI C63.26 Section 5.2
- 2. The transmitter output port was connected to the system simulator.
- 3. Set EUT at maximum power through the system simulator.
- 4. Select lowest, middle, and highest channels for each band and different modulation.
- 5. Measure and record the power level from the system simulator.

Sporton International (Kunshan) Inc. TEL: +86-512-57900158

FAX: +86-512-57900958 FCC ID: 2AFZZ-RMSF7G Page Number : 13 of 22
Report Issued Date : Jan. 16, 2019
Report Version : Rev. 01

Report No.: FG8O2308A

# 3.5 Peak-to-Average Ratio

#### 3.5.1 Description of the PAR Measurement

The peak-to-average ratio (PAR) of the transmission may not exceed 13 dB.

#### 3.5.2 Test Procedures

- 1. The testing follows ANSI C63.26 Section 5.2.3.4 (CCDF).
- 2. The EUT was connected to spectrum and system simulator via a power divider.
- 3. Set the CCDF (Complementary Cumulative Distribution Function) option in spectrum analyzer.
- 4. The highest RF powers were measured and recorded the maximum PAPR level associated with a probability of 0.1 %.
- 5. Record the deviation as Peak to Average Ratio.

Sporton International (Kunshan) Inc.

TEL: +86-512-57900158 FAX: +86-512-57900958 FCC ID: 2AFZZ-RMSF7G Page Number : 14 of 22
Report Issued Date : Jan. 16, 2019
Report Version : Rev. 01

Report Template No.: BU5-FG22/24/27 Version 2.0

# 3.6 99% Occupied Bandwidth and 26dB Bandwidth Measurement

#### 3.6.1 Description of 99% Occupied Bandwidth and 26dB Bandwidth Measurement

The occupied bandwidth is the width of a frequency band such that, below the lower and above the upper frequency limits, the mean powers emitted are each equal to a specified percentage 0.5% of the total mean transmitted power.

The 26 dB emission bandwidth is defined as the frequency range between two points, one above and one below the carrier frequency, at which the spectral density of the emission is attenuated 26 dB below the maximum in-band spectral density of the modulated signal. Spectral density (power per unit bandwidth) is to be measured with a detector of resolution bandwidth equal to approximately 1.0% of the emission bandwidth.

#### 3.6.2 Test Procedures

- 1. The testing follows ANSI C63.26 Section 5.4
- 2. The EUT was connected to spectrum analyzer and system simulator via a power divider.
- The spectrum analyzer center frequency is set to the nominal EUT channel center frequency.
   The span range for the spectrum analyzer shall be between two and five times the anticipated OBW.
- 4. The nominal resolution bandwidth (RBW) shall be in the range of 1 to 5 % of the anticipated OBW, and the VBW shall be at least 3 times the RBW.
- 5. Set the detection mode to peak, and the trace mode to max hold.
- Determine the reference value: Set the EUT to transmit a modulated signal. Allow the trace to stabilize. Set the spectrum analyzer marker to the highest level of the displayed trace. (this is the reference value)
- 7. Determine the "-26 dB down amplitude" as equal to (Reference Value X).
- 8. Place two markers, one at the lowest and the other at the highest frequency of the envelope of the spectral display such that each marker is at or slightly below the "–X dB down amplitude" determined in step 6. If a marker is below this "-X dB down amplitude" value it shall be placed as close as possible to this value. The OBW is the positive frequency difference between the two markers.
- 9. Use the 99 % power bandwidth function of the spectrum analyzer and report the measured bandwidth.

# 3.7 Conducted Band Edge

#### 3.7.1 Description of Conducted Band Edge Measurement

The power of any emission outside of the authorized operating frequency ranges must be lower than the transmitter power (P) by a factor of at least 43 + 10 log (P) dB.

#### 3.7.2 Test Procedures

- 1. The testing follows ANSI C63.26 section 5.7
- 2. The EUT was connected to the spectrum analyzer and system simulator via a power divider.
- The RF output of EUT was connected to the spectrum analyzer by an RF cable and attenuator.The path loss was compensated to the results for each measurement.
- 4. The band edges of low and high channels for the highest RF powers were measured.
- 5. The RF fundamental frequency should be excluded against the limit line in the operating frequency band.
- 6. The limit line is derived from 43 + 10log(P) dB below the transmitter power P(Watts)

Sporton International (Kunshan) Inc.

TEL: +86-512-57900158 FAX: +86-512-57900958 FCC ID: 2AFZZ-RMSF7G Page Number : 16 of 22
Report Issued Date : Jan. 16, 2019
Report Version : Rev. 01

Report No.: FG8O2308A

# 3.8 Conducted Spurious Emission

#### 3.8.1 Description of Conducted Spurious Emission Measurement

The power of any emission outside of the authorized operating frequency ranges must be lower than the transmitter power (P) by a factor of at least 43 + 10 log (P) dB.

It is measured by means of a calibrated spectrum analyzer and scanned from 30 MHz up to a frequency including its 10<sup>th</sup> harmonic.

#### 3.8.2 Test Procedures

- 1. The testing follows ANSI C63.26 section 5.7
- 2. The EUT was connected to the spectrum analyzer and system simulator via a power divider.
- 3. The RF output of EUT was connected to the spectrum analyzer by an RF cable and attenuator. The path loss was compensated to the results for each measurement.
- 4. The middle channel for the highest RF power within the transmitting frequency was measured.
- 5. The conducted spurious emission for the whole frequency range was taken.
- 6. The RF fundamental frequency should be excluded against the limit line in the operating frequency band.
- 7. The limit line is derived from 43 + 10log(P) dB below the transmitter power P(Watts)

Sporton International (Kunshan) Inc.

TEL: +86-512-57900158 FAX: +86-512-57900958 FCC ID: 2AFZZ-RMSF7G Page Number : 17 of 22
Report Issued Date : Jan. 16, 2019
Report Version : Rev. 01

Report Template No.: BU5-FG22/24/27 Version 2.0

# 3.9 Frequency Stability

#### 3.9.1 Description of Frequency Stability Measurement

The frequency stability shall be measured by variation of ambient temperature and variation of primary supply voltage to ensure that the fundamental emission stays within the authorized frequency block. The frequency stability of the transmitter shall be maintained within ±0.00025% (±2.5ppm) of the center frequency.

#### 3.9.2 Test Procedures for Temperature Variation

- 1. The testing follows ANSI C63.26 section 5.6.4
- 2. The EUT was set up in the thermal chamber and connected with the system simulator.
- With power OFF, the temperature was decreased to -30°C and the EUT was stabilized before testing. Power was applied and the maximum change in frequency was recorded within one minute.
- 4. With power OFF, the temperature was raised in 10°C step up to 50°C. The EUT was stabilized at each step for at least half an hour. Power was applied and the maximum frequency change was recorded within one minute.

#### 3.9.3 Test Procedures for Voltage Variation

- 1. The testing follows ANSI C63.26 section 5.6.5
- 2. The EUT was placed in a temperature chamber at 20±5°C and connected with the system simulator.
- 3. The power supply voltage to the EUT was varied from 85% to 115% of the nominal value for other than hand carried battery equipment.
- 4. For hand carried, battery powered equipment, reduce the primary ac or dc supply voltage to the battery operating end point, which shall be specified by the manufacturer.
- 5. The variation in frequency was measured for the worst case.

Sporton International (Kunshan) Inc.
TEL: +86-512-57900158

FAX: +86-512-57900958 FCC ID: 2AFZZ-RMSF7G Page Number : 18 of 22
Report Issued Date : Jan. 16, 2019

Report No.: FG8O2308A

Report Version : Rev. 01
Report Template No.: BU5-FG22/24/27 Version 2.0

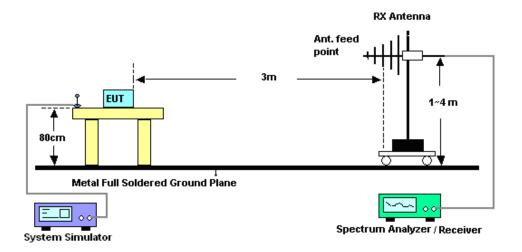
## 4 Radiated Test Items

# 4.1 Measuring Instruments

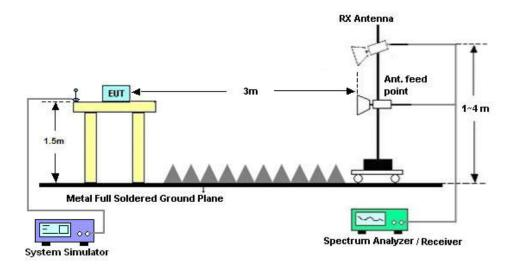
See list of measuring instruments of this test report.

# 4.2 Test Setup

#### 4.2.1 For radiated test from 30MHz to 1GHz



#### 4.2.2 For radiated test above 1GHz



## 4.3 Test Result of Radiated Test

Please refer to Appendix B.

Sporton International (Kunshan) Inc.

TEL: +86-512-57900158 FAX: +86-512-57900958 FCCID: 2AFZZ-RMSF7G Page Number : 19 of 22
Report Issued Date : Jan. 16, 2019
Report Version : Rev. 01

Report No.: FG8O2308A

# 4.4 Field Strength of Spurious Radiation Measurement

#### **Description of Field Strength of Spurious Radiated Measurement**

The power of any emission outside of the authorized operating frequency ranges must be attenuated below the transmitter power (P) by a factor of at least 43 + 10 log (P) dB. The spectrum is scanned from 30 MHz up to a frequency including its 10th harmonic.

Report No.: FG8O2308A

: 20 of 22

#### 4.4.2 **Test Procedures**

- 1. The testing follows ANSI C63.26 Section 5.5
- 2. The EUT was placed on a rotatable wooden table 0.8 meters for frequency below 1GHz and 1.5 meter for frequency above 1GHz above the ground.
- 3. The EUT was set 3 meters from the receiving antenna, which was mounted on the antenna tower.
- 4. The table was rotated 360 degrees to determine the position of the highest spurious emission.
- 5. The height of the receiving antenna is varied between one meter and four meters to search for the maximum spurious emission for both horizontal and vertical polarizations.
- 6. Make the measurement with the spectrum analyzer's RBW = 1MHz, VBW = 3MHz, taking record of maximum spurious emission.
- 7. A horn antenna was substituted in place of the EUT and was driven by a signal generator.
- 8. Tune the output power of signal generator to the same emission level with EUT maximum spurious emission.
- 9. Taking the record of output power at antenna port.
- 10. Repeat step 7 to step 8 for another polarization.
- 11. EIRP (dBm) = S.G. Power Tx Cable Loss + Tx Antenna Gain
- 12.ERP (dBm) = EIRP 2.15
- 13. The RF fundamental frequency should be excluded against the limit line in the operating frequency band.
- 14. The limit line is derived from 43 + 10log(P) dB below the transmitter power P(Watts)

Sporton International (Kunshan) Inc. Page Number TEL: +86-512-57900158 Report Issued Date: Jan. 16, 2019

FAX: +86-512-57900958 Report Version : Rev. 01 FCC ID: 2AFZZ-RMSF7G Report Template No.: BU5-FG22/24/27 Version 2.0

# 5 List of Measuring Equipment

Instrument	Manufacturer	Model No.	Serial No.	Characteristics	Calibration Date	Test Date	Due Date	Remark
Spectrum Analyzer	R&S	FSV30	101338	10Hz~30GHz	Apr. 19, 2018	Nov. 13, 2018	Apr. 18, 2019	Conducted (TH01-KS)
Thermal Chamber	Hongzhan	LP-150U	H2014011440	-40~+150°C 20%~95%RH	Jun. 27, 2018	Nov. 13, 2018	Jun. 26, 2019	Conducted (TH01-KS)
EXA Spectrum Analyzer	Keysight	N9010B	MY57471084	10Hz-44GHz	Jun. 25, 2018	Dec. 26, 2018	Jun. 24, 2019	Radiation (03CH06-KS)
Bilog Antenna	TeseQ	CBL6111D	44483	30MHz-1GHz	Jan. 29, 2018	Dec. 26, 2018	Jan. 28, 2019	Radiation (03CH06-KS)
Double Ridge Horn Antenna	ETS-Lindgren	3117	75957	1GHz~18GHz	Oct. 20, 2018	Dec. 26, 2018	Oct. 19, 2019	Radiation (03CH06-KS)
SHF-EHF Horn	Schwarzbeck	BBHA 9170	BBHA170249	15GHz~40GHz	Feb. 07, 2018	Dec. 26, 2018	Feb. 06, 2019	Radiation (03CH06-KS)
Amplifier	SONOMA	310N	187289	9KHz ~1GHZ	Aug. 06, 2018	Dec. 26, 2018	Aug. 05, 2019	Radiation (03CH06-KS)
Amplifier	MITEQ	TTA1840-35 -HG	2014749	18~40GHz	Feb. 08, 2018	Dec. 26, 2018	Feb. 07, 2019	Radiation (03CH06-KS)
high gain Amplifier	MITEQ	AMF-7D-00 101800-30-1 0P	2025788	1Ghz-18Ghz	Apr. 17, 2018	Dec. 26, 2018	Apr. 16, 2019	Radiation (03CH06-KS)
Amplifier	Keysight	83017A	MY53270203	500MHz~26.5GHz	Apr. 18, 2018	Dec. 26, 2018	Apr. 17, 2019	Radiation (03CH06-KS)
AC Power Source	Chroma	61601	F104090004	N/A	NCR	Dec. 26, 2018	NCR	Radiation (03CH06-KS)
Turn Table	ChamPro	EM 1000-T	060762-T	0~360 degree	NCR	Dec. 26, 2018	NCR	Radiation (03CH06-KS)
Antenna Mast	ChamPro	EM 1000-A	060762-A	1 m~4 m	NCR	Dec. 26, 2018	NCR	Radiation (03CH06-KS)

NCR: No Calibration Required

Sporton International (Kunshan) Inc.

TEL: +86-512-57900158 FAX: +86-512-57900958 FCC ID: 2AFZZ-RMSF7G Page Number : 21 of 22
Report Issued Date : Jan. 16, 2019
Report Version : Rev. 01

Report No.: FG8O2308A

# 6 Uncertainty of Evaluation

The measurement uncertainties shown below were calculated in accordance with the requirements of ANSI 63.26-2015. All the measurement uncertainty value were shown with a coverage K=2 to indicate 95% level of confidence. The measurement data show herein meets or exceeds the CISPR measurement uncertainty values specified in CISPR 16-4-2 and can be compared directly to specified limit to determine compliance.

#### <u>Uncertainty of Radiated Emission Measurement (30 MHz ~ 1000 MHz)</u>

Measuring Uncertainty for a Level of	2.5dB
Confidence of 95% (U = 2Uc(y))	2.305

#### Uncertainty of Radiated Emission Measurement (1 GHz ~ 40 GHz)

Measuring Uncertainty for a Level of	2.040
Confidence of 95% (U = 2Uc(y))	2.0dB

**Sporton International (Kunshan) Inc.** TEL: +86-512-57900158

FAX: +86-512-57900958 FCC ID: 2AFZZ-RMSF7G Page Number : 22 of 22
Report Issued Date : Jan. 16, 2019
Report Version : Rev. 01

Report Template No.: BU5-FG22/24/27 Version 2.0

# **Appendix A. Test Results of Conducted Test**

# Conducted Output Power(Average power)

Conducted Power (*Unit: dBm)						
Band		GSM850		GSM1900		
Channel	128	189	251	512	661	810
Frequency	824.2	836.4	848.8	1850.2	1880.0	1909.8
GSM	32.69	<b>32.79</b>	32.71	30.64	30.72	<mark>30.94</mark>
GPRS class 8	32.68	32.77	32.69	30.62	30.70	30.92
GPRS class 10	31.68	31.38	31.47	27.61	27.51	27.39
GPRS class 11	29.87	30.09	30.14	25.21	25.16	25.25
GPRS class 12	28.47	28.64	28.90	24.01	24.01	24.03
EGPRS class 8	25.50	25.57	25.82	26.31	26.33	26.42
EGPRS class 10	24.81	24.84	25.07	25.61	25.62	25.71
EGPRS class 11	23.57	23.54	23.76	24.39	24.35	24.39
EGPRS class 12	22.24	22.26	22.49	23.08	23.08	23.17

Conducted Power (*Unit: dBm)									
Band	WCI	MA Ba	nd V	WCDMA Band II			WCE	WCDMA Band IV	
Channel	4132	4182	4233	9262	9400	9538	1312	1413	1513
Frequency	826.4	836.4	846.6	1852.4	1880	1907.6	1712.4	1732.6	1752.6
AMR 12.2K	23.44	23.52	23.52	23.71	23.92	23.95	23.57	23.60	23.64
RMC 12.2K	23.45	23.53	<mark>23.54</mark>	23.74	23.94	<b>23.96</b>	23.59	23.61	<b>23.65</b>
HSDPA Subtest-1	22.35	22.41	22.45	22.72	22.89	22.90	22.61	22.72	22.73
HSDPA Subtest-2	22.32	22.44	22.48	22.69	22.96	22.89	22.64	22.77	22.73
HSDPA Subtest-3	21.88	21.89	22.01	22.21	22.40	22.42	22.17	22.21	22.23
HSDPA Subtest-4	21.87	21.94	21.95	22.19	22.45	22.42	22.13	22.24	22.26
DC-HSDPA Subtest-1	22.29	22.18	22.32	22.52	22.76	22.80	22.50	22.53	22.49
DC-HSDPA Subtest-2	22.25	22.17	22.30	22.51	22.75	22.79	22.49	22.51	22.48
DC-HSDPA Subtest-3	21.68	21.56	21.86	22.10	22.26	22.34	22.07	22.15	22.11
DC-HSDPA Subtest-4	21.59	21.59	21.80	22.09	22.25	22.30	22.05	22.16	22.08
HSUPA Subtest-1	22.37	22.45	22.48	22.68	22.88	22.86	22.59	22.65	22.68
HSUPA Subtest-2	20.37	20.43	20.46	20.67	20.91	20.84	20.61	20.73	20.69
HSUPA Subtest-3	21.33	21.42	21.43	21.66	21.87	21.87	21.63	21.69	21.72
HSUPA Subtest-4	20.36	20.43	20.42	20.69	20.89	20.85	20.61	20.65	20.75
HSUPA Subtest-5	22.30	22.40	22.50	22.70	22.90	22.90	22.60	22.70	22.70
HSPA+ (16QAM) Subtest-1	20.56	20.50	20.76	20.70	20.68	20.95	20.59	21.00	20.86

Sporton International (Kunshan) Inc.

TEL: +86-512-57900158 FAX: +86-512-57900958 FCC ID: 2AFZZ-RMSF7G Page Number : A1 of A32
Report Issued Date : Jan. 16, 2019
Report Version : Rev. 01

# **ERP/EIRP**

GSM850 (G <sub>T</sub> - L <sub>C</sub> = -2.80 dBi)				
Channel	128	189	251	
	(Low)	(Mid)	(High)	
Frequency	024.2	926.4	0.40.0	
(MHz)	824.2	836.4	848.8	
Conducted Power (dBm)	32.69	32.79	32.71	
Conducted Power (Watts)	1.8578	1.9011	1.8664	
ERP(dBm)	27.74	27.84	27.76	
ERP(Watts)	0.5943	0.6081	0.5970	

EDGE850 (G <sub>T</sub> - L <sub>C</sub> = -2.80 dBi)				
Ohamal	128	189	251	
Channel	(Low)	(Mid)	(High)	
Frequency	024.2	020.4	0.40.0	
(MHz)	824.2	836.4	848.8	
Conducted Power (dBm)	25.50	25.57	25.82	
Conducted Power (Watts)	0.3548	0.3606	0.3819	
ERP(dBm)	20.55	20.62	20.87	
ERP(Watts)	0.1135	0.1153	0.1222	

Sporton International (Kunshan) Inc.

TEL: +86-512-57900158 FAX: +86-512-57900958 FCC ID: 2AFZZ-RMSF7G Page Number : A2 of A32
Report Issued Date : Jan. 16, 2019
Report Version : Rev. 01

GSM1900 (G <sub>T</sub> - L <sub>C</sub> = -0.56 dBi)				
Channel	512	661	810	
	(Low)	(Mid)	(High)	
Frequency	4050.0	4000	4000.0	
(MHz)	1850.2	1880	1909.8	
Conducted Power (dBm)	30.64	30.72	30.94	
Conducted Power (Watts)	1.1588	1.1803	1.2417	
EIRP(dBm)	30.08	30.16	30.38	
EIRP(Watts)	1.0186	1.0375	1.0914	

EDGE1900 (G <sub>T</sub> - L <sub>C</sub> = -0.56 dBi)				
Channel	512	661	810	
Channel	(Low)	(Mid)	(High)	
Frequency	1850.2	1880	1909.8	
(MHz)	1050.2	1000	1909.0	
Conducted Power (dBm)	26.31	26.33	26.42	
Conducted Power (Watts)	0.4276	0.4295	0.4385	
EIRP(dBm)	25.75	25.77	25.86	
EIRP(Watts)	0.3758	0.3776	0.3855	

TEL: +86-512-57900158 FAX: +86-512-57900958 FCC ID: 2AFZZ-RMSF7G Page Number : A3 of A32
Report Issued Date : Jan. 16, 2019
Report Version : Rev. 01

WCDMA Band V (G <sub>T</sub> - L <sub>C</sub> = -2.80 dBi)				
Channel	4132	4182	4233	
	(Low)	(Mid)	(High)	
Frequency	000.4	000.4	846.6	
(MHz)	826.4	836.4		
Conducted Power (dBm)	23.45	23.53	23.54	
Conducted Power (Watts)	0.2213	0.2254	0.2259	
ERP(dBm)	18.50	18.58	18.59	
ERP(Watts)	0.0708	0.0721	0.0723	

WCDMA Band II ( $G_T$ - $L_C$ = -0.56 dBi)				
Channel	9262	9400	9538	
	(Low)	(Mid)	(High)	
Frequency	4050 4	4000	4007.6	
(MHz)	1852.4	1880	1907.6	
Conducted Power (dBm)	23.74	23.94	23.96	
Conducted Power (Watts)	0.2366	0.2477	0.2489	
EIRP(dBm)	23.18	23.38	23.40	
EIRP(Watts)	0.2080	0.2178	0.2188	

WCDMA Band IV ( $G_T$ - $L_C$ = -0.25 dBi)				
Channel	1312	1413	1513	
	(Low)	(Mid)	(High)	
Frequency	1712.4	1732.6	1752.6	
(MHz)	1712.4	1732.6	1752.6	
Conducted Power (dBm)	23.59	23.61	23.65	
Conducted Power (Watts)	0.2286	0.2296	0.2317	
EIRP(dBm)	23.34	23.36	23.40	
EIRP(Watts)	0.2156	0.2166	0.2186	

TEL: +86-512-57900158 FAX: +86-512-57900958 FCC ID: 2AFZZ-RMSF7G Page Number : A4 of A32
Report Issued Date : Jan. 16, 2019
Report Version : Rev. 01

# Peak-to-Average Ratio

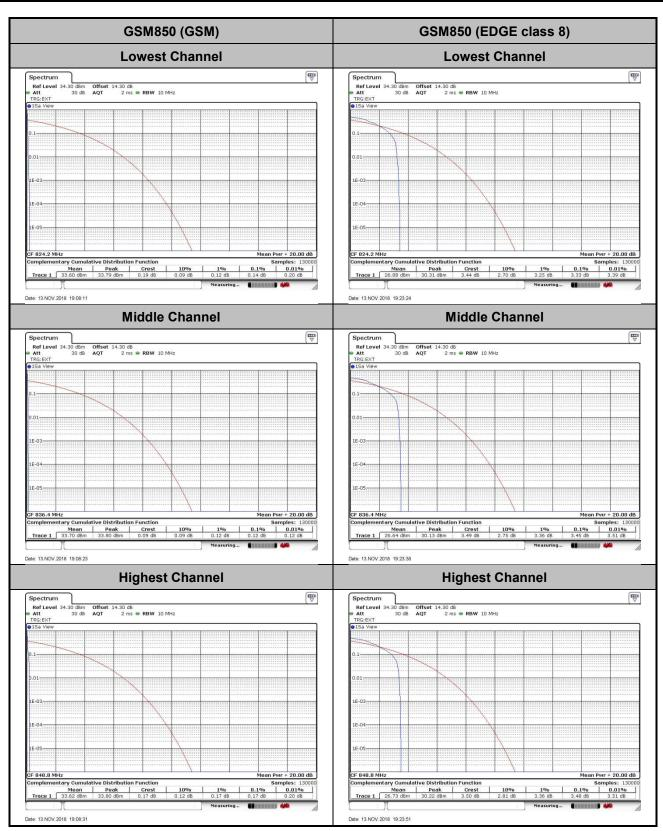
Mode	GSM8	Limit: 13dB	
Mod.	GSM	EDGE class 8	Result
Lowest CH	0.14	3.33	
Middle CH	0.12	3.45	PASS
Highest CH	0.17	3.48	1

Mode	GSM1900(dB)		Limit: 13dB
Mod.	GSM	EDGE class 8	Result
Lowest CH	0.20	3.10	
Middle CH	0.20	3.22	PASS
Highest CH	0.12	3.33	

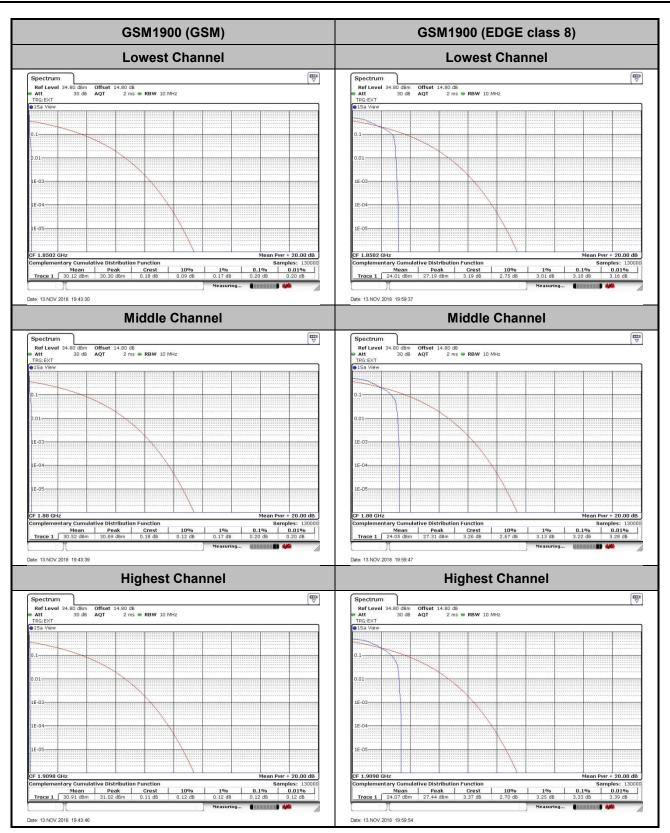
Mode	WCDMA Band V(dB)	WCDMA Band II(dB)	WCDMA Band IV(dB)	Limit: 13dB
Mod.	RMC 12.2Kbps	RMC 12.2Kbps	.2Kbps RMC 12.2Kbps	
Lowest CH	2.93	2.87	2.96	
Middle CH	2.78	3.19	3.28	PASS
Highest CH	3.10	2.90	3.22	

Sporton International (Kunshan) Inc.

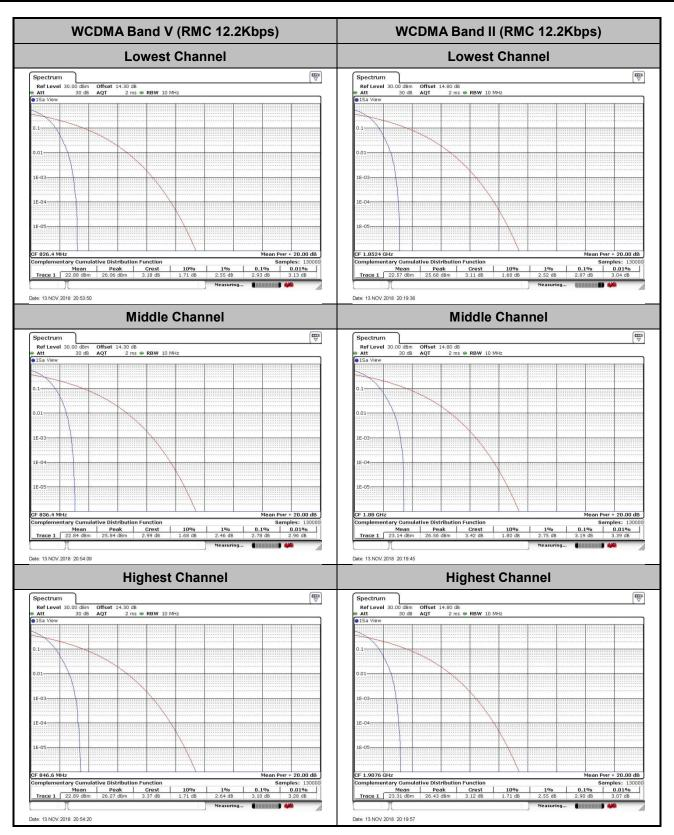
TEL: +86-512-57900158 FAX: +86-512-57900958 FCC ID: 2AFZZ-RMSF7G Page Number : A5 of A32 Report Issued Date : Jan. 16, 2019 Report Version : Rev. 01



Page Number : A6 of A32
Report Issued Date : Jan. 16, 2019
Report Version : Rev. 01

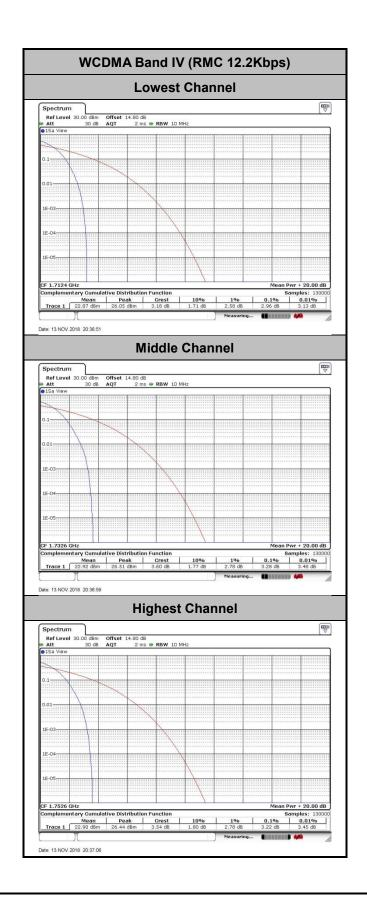


Page Number : A7 of A32
Report Issued Date : Jan. 16, 2019
Report Version : Rev. 01



Page Number : A8 of A32
Report Issued Date : Jan. 16, 2019
Report Version : Rev. 01

Report No.: FG8O2308A



Sporton International (Kunshan) Inc.

TEL: +86-512-57900158 FAX: +86-512-57900958 FCC ID: 2AFZZ-RMSF7G Page Number : A9 of A32
Report Issued Date : Jan. 16, 2019
Report Version : Rev. 01

# 26dB Bandwidth

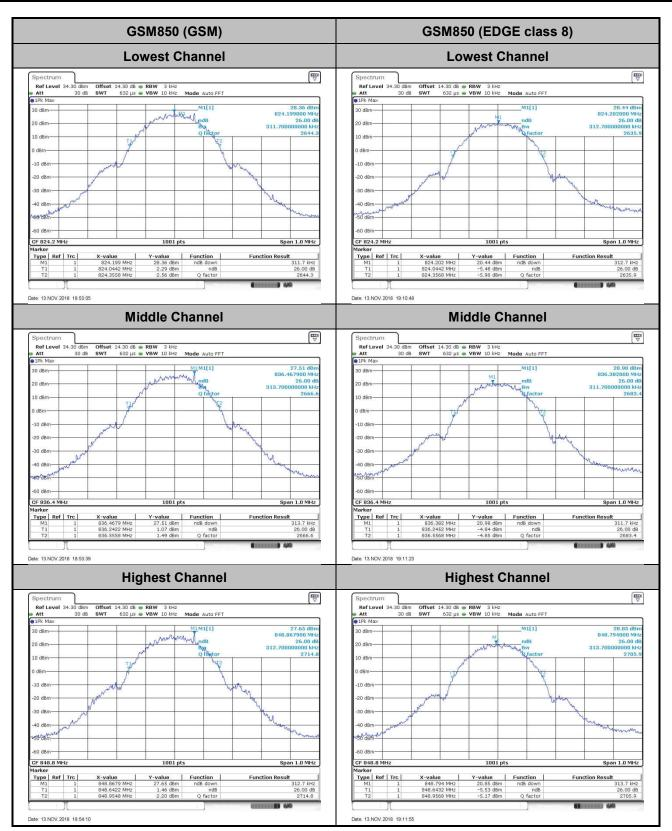
Mode	GSM850(MHz)		
Mod.	GSM EDGE class 8		
Lowest CH	0.312	0.313	
Middle CH	0.314	0.312	
Highest CH	0.313	0.314	

Mode	GSM1900(MHz)		
Mod.	GSM EDGE class 8		
Lowest CH	0.313	0.314	
Middle CH	0.311	0.315	
Highest CH	0.315	0.314	

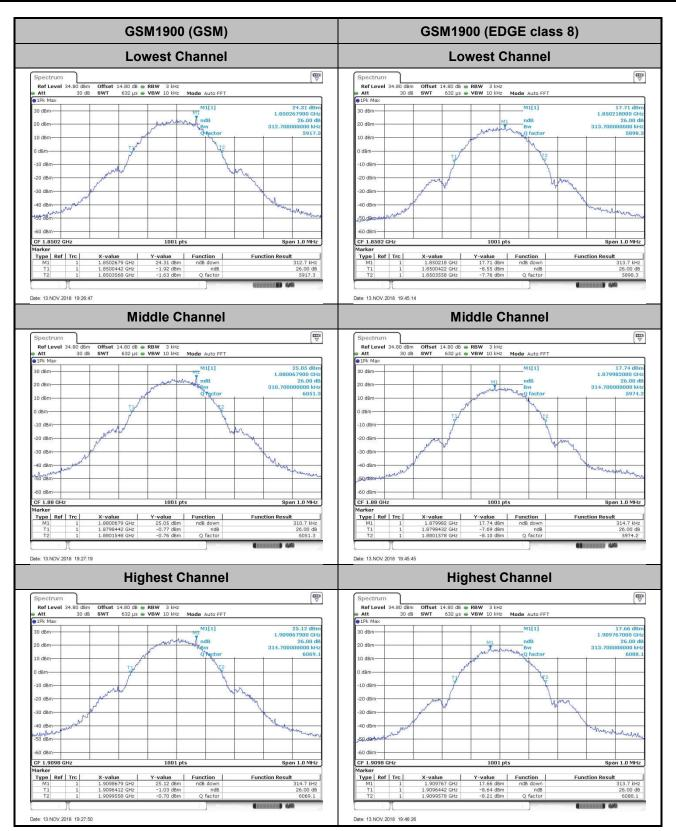
Mode	WCDMA Band V(MHz)	WCDMA Band II(MHz)	WCDMA Band IV(MHz)
Mod.	RMC 12.2Kbps	RMC 12.2Kbps	RMC 12.2Kbps
Lowest CH	4.715	4.705	4.705
Middle CH	4.725	4.695	4.695
Highest CH	4.705	4.715	4.715

Sporton International (Kunshan) Inc.

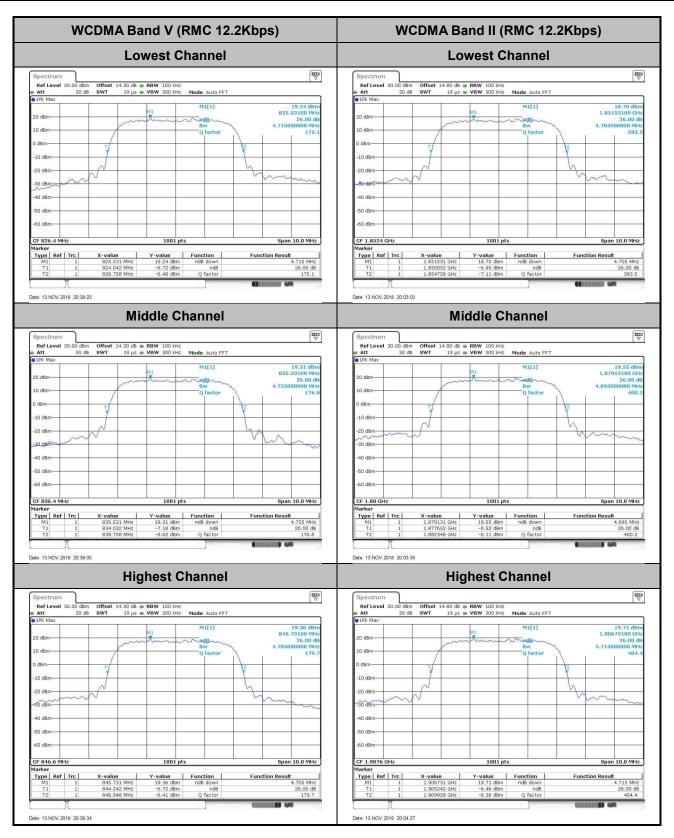
TEL: +86-512-57900158 FAX: +86-512-57900958 FCC ID: 2AFZZ-RMSF7G Page Number : A10 of A32
Report Issued Date : Jan. 16, 2019
Report Version : Rev. 01



Page Number : A11 of A32
Report Issued Date : Jan. 16, 2019
Report Version : Rev. 01



TEL: +86-512-57900158 FAX: +86-512-57900958 FCC ID: 2AFZZ-RMSF7G Page Number : A12 of A32
Report Issued Date : Jan. 16, 2019
Report Version : Rev. 01



TEL: +86-512-57900158 FAX: +86-512-57900958 FCC ID: 2AFZZ-RMSF7G Page Number : A13 of A32
Report Issued Date : Jan. 16, 2019
Report Version : Rev. 01



TEL: +86-512-57900158 FAX: +86-512-57900958 FCC ID: 2AFZZ-RMSF7G Page Number : A14 of A32
Report Issued Date : Jan. 16, 2019
Report Version : Rev. 01

# Occupied Bandwidth

Mode	GSM850(MHz)		
Mod.	GSM EDGE class 8		
Lowest CH	0.243	0.242	
Middle CH	0.242	0.244	
Highest CH	0.242	0.247	

Mode	GSM1900(MHz)		
Mod.	GSM EDGE class 8		
Lowest CH	0.242	0.243	
Middle CH	0.242	0.243	
Highest CH	0.242	0.241	

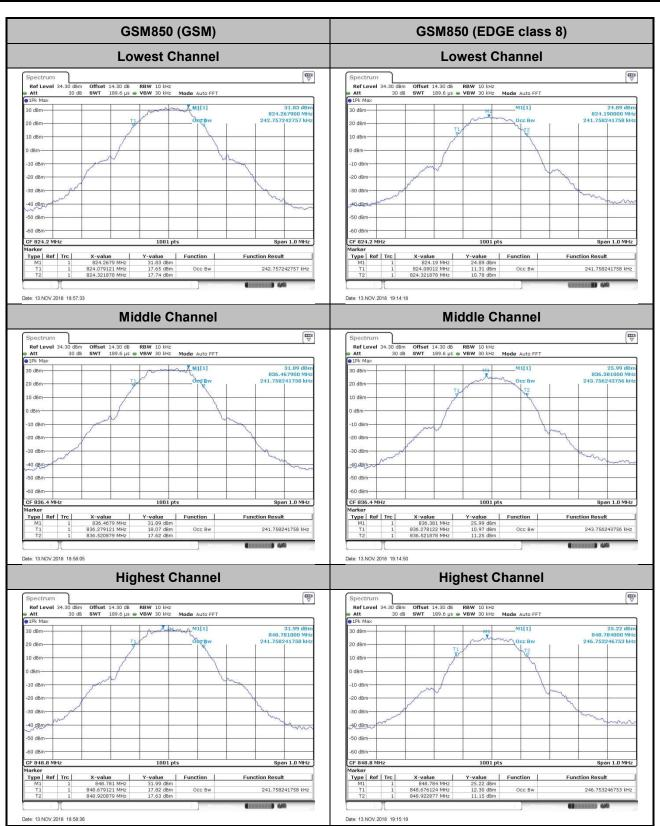
Mode	WCDMA Band V(MHz)	WCDMA Band II(MHz)	WCDMA Band IV(MHz)
Mod.	RMC 12.2Kbps	RMC 12.2Kbps	RMC 12.2Kbps
Lowest CH	4.136	4.126	4.106
Middle CH	4.126	4.126	4.116
Highest CH	4.126	4.136	4.126

Sporton International (Kunshan) Inc.

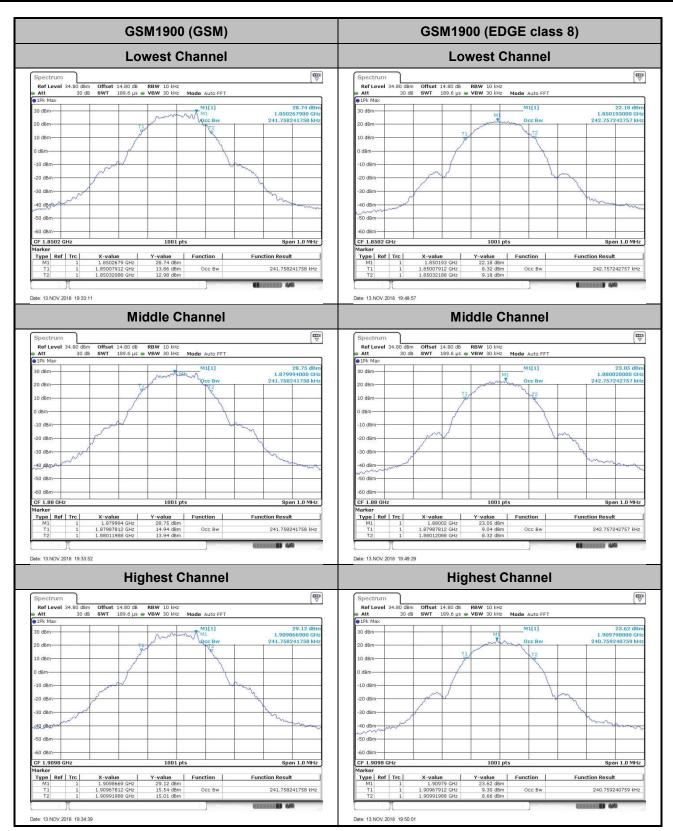
FAX: +86-512-57900958 FCC ID: 2AFZZ-RMSF7G

TEL: +86-512-57900158

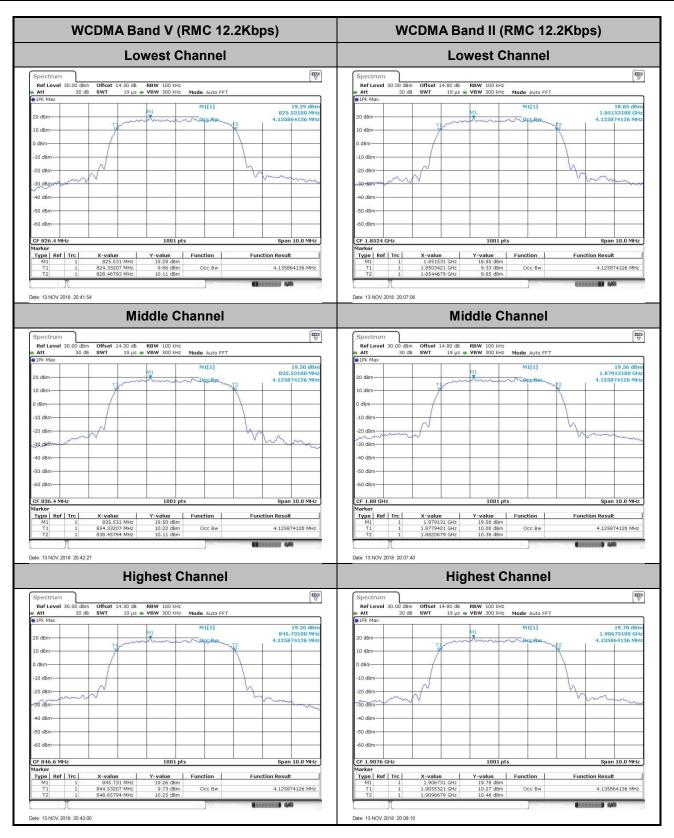
Page Number : A15 of A32
Report Issued Date : Jan. 16, 2019
Report Version : Rev. 01




Page Number : A16 of A32
Report Issued Date : Jan. 16, 2019
Report Version : Rev. 01

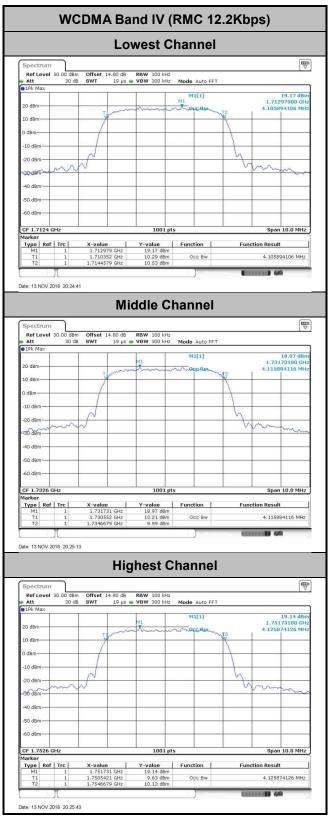


TEL: +86-512-57900158 FAX: +86-512-57900958 FCC ID: 2AFZZ-RMSF7G Page Number : A17 of A32
Report Issued Date : Jan. 16, 2019
Report Version : Rev. 01



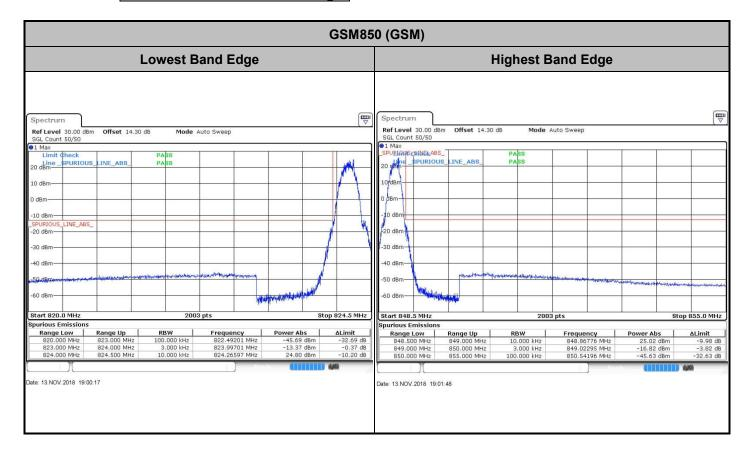
TEL: +86-512-57900158 FAX: +86-512-57900958 FCC ID: 2AFZZ-RMSF7G Page Number : A18 of A32
Report Issued Date : Jan. 16, 2019
Report Version : Rev. 01





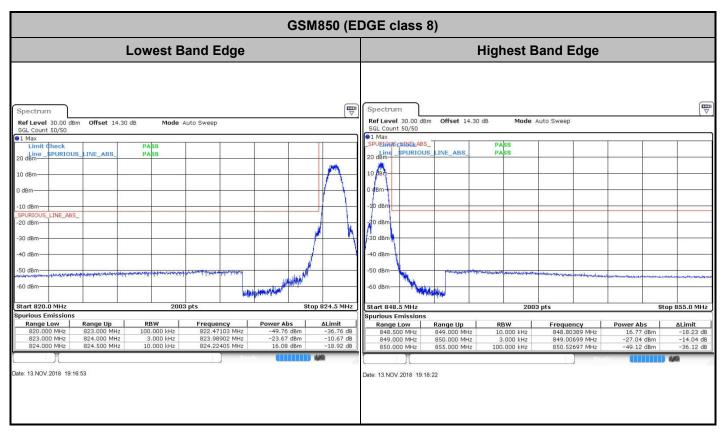
TEL: +86-512-57900158 FAX: +86-512-57900958 FCC ID: 2AFZZ-RMSF7G Page Number : A19 of A32
Report Issued Date : Jan. 16, 2019
Report Version : Rev. 01

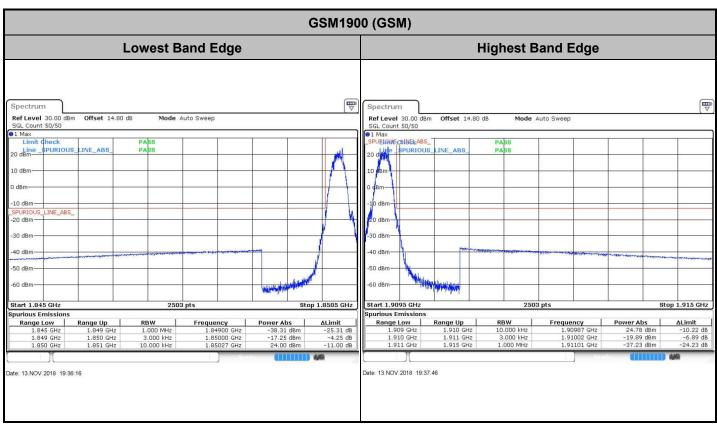
# **Conducted Band Edge**



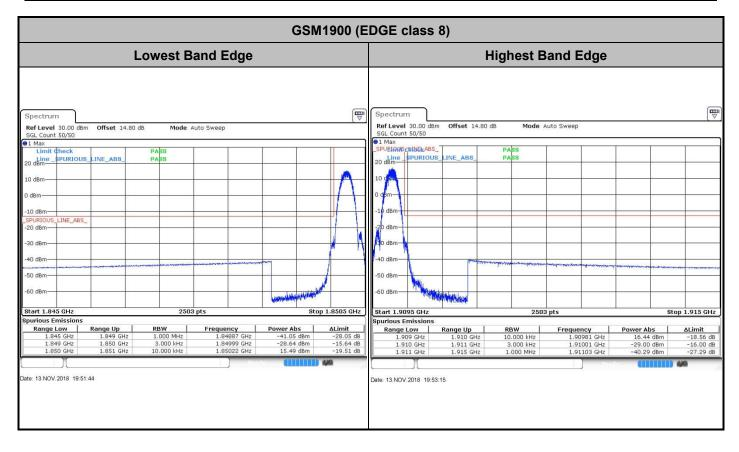
Sporton International (Kunshan) Inc.

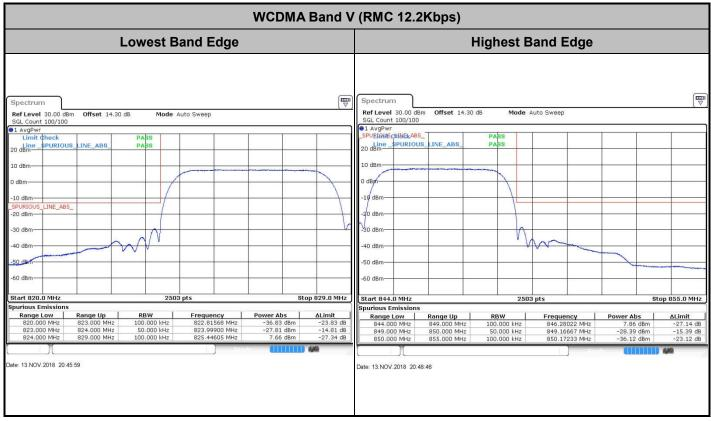
TEL: +86-512-57900158 FAX: +86-512-57900958 FCC ID: 2AFZZ-RMSF7G Page Number : A20 of A32
Report Issued Date : Jan. 16, 2019
Report Version : Rev. 01





TEL: +86-512-57900158 FAX: +86-512-57900958 FCC ID: 2AFZZ-RMSF7G Page Number : A21 of A32
Report Issued Date : Jan. 16, 2019
Report Version : Rev. 01





TEL: +86-512-57900158 FAX: +86-512-57900958 FCC ID: 2AFZZ-RMSF7G Page Number : A22 of A32
Report Issued Date : Jan. 16, 2019
Report Version : Rev. 01