

Appendix D. Photographs of EUT and Setup

Report Format Version 5.0.0 Issued Date : 02. 13, 2018

Report No.: SA180125W002



<Photographs of EUT>



<Antenna Location>

WWAN Antenna-0

WLAN / BT Antenna

Right Side

WWAN Antenna-1

Bottom Side

<EUT Front View>


The separation distance for antenna to edge:

Antenna to edge (mm)	Overall diagonal	Display diagonal	Left Side	Right Side	Top Side	Bottom Side
WWAN Ant-0	168	150	0	34	0	150
WWAN Ant-1			8	0	150	0
WLAN / BT			50	0	0	150

WWAN Ant-1 only Support GSM 850 / WCDMA Band V / LTE Band 5;


Report Format Version 5.0.0 Report No. : SA180125W002





Report Format Version 5.0.0 Report No. : SA180125W002










Front Face of EUT with 0 cm Gap (Extremity mode)



Rear Face of EUT with 0 cm Gap (Extremity mode)



Right Side of EUT with 0 cm Gap (Extremity mode)



Top Side of EUT with 0 cm Gap (Extremity mode)