




Appendix IV **EUT Internal Photographs**

Photo 7 Internal of EUT



Photo 8 Internal of EUT



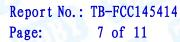






Photo 9 Appearance of PCB



2.4G PCB Antenna

Photo 10 Appearance of PCB





Report No.: TB-FCC145414
Page: 8 of 11

Photo 11 Appearance of PCB




Photo 12 Appearance of PCB





Report No.: TB-FCC145414

Page: 9 of 11

Photo 13 Appearance of PCB

