

Appendix A. Test Photos

FCC ID: 2AFXU-MD903A1 Page No. : A1 of A8





1. Photographs of Radiated Emissions Test Configuration

Test Configuration: $9kHz \sim 30MHz$ / Test Mode: Mode 2



FRONT VIEW




REAR VIEW

FCC ID: 2AFXU-MD903A1 Page No. : A2 of A8





Test Configuration: 30MHz~1GHz / Test Mode: Mode 2



FRONT VIEW



REAR VIEW

FCC ID: 2AFXU-MD903A1 Page No. : A3 of A8

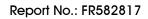






CLOSE-UP VIEW


FCC ID: 2AFXU-MD903A1 Page No. : A4 of A8





Test Configuration: Above 1GHz

Test Mode: Mode 1



FRONT VIEW




REAR VIEW

FCC ID: 2AFXU-MD903A1 Page No. : A5 of A8








CLOSE-UP VIEW

FCC ID: 2AFXU-MD903A1 Page No. : A6 of A8






Test Mode: Mode 2



FRONT VIEW



REAR VIEW

FCC ID: 2AFXU-MD903A1 Page No. : A7 of A8







CLOSE-UP VIEW

FCC ID: 2AFXU-MD903A1 Page No. : A8 of A8