## 1 1 General Description

NEWTON S-Label product is a part of the SOLUM Electronic Shelf Label (ESL) System, which includes NEWTON S-Label, NEWTON Gateway, and Remote Controller. The ESL System electronically displays customer content (i.e. price, product, and promotion information) on the S-Labels, which have traditionally been printed or written on paper in places such as retail markets and warehouses.

NEWTON S-Label wirelessly receives data from the S-Gate and updates the display with the new information provided.

NEWTON S-Label is based on Bluetooth Low Energy (BLE) for low power wireless communication applications. It consists of an RF transceiver, RF circuitry and the ARM Cortex M3 MCU offering BLE based network protocol, MAC protocol and other peripheral devices.

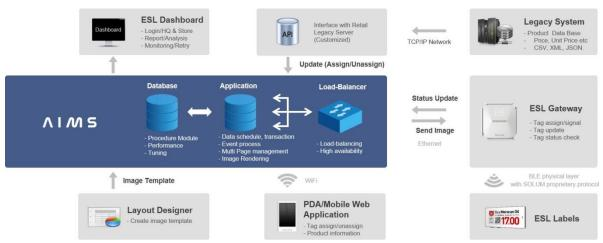


Figure 1. ESL System

#### 1.1 Features

- Display: E-Paper Display (EPD) Active Type
- Sizes:",4.2",
- Display Color: BW (Black, White) / BWR (Black, White, Red) / BWY (Black, White, Yellow)
- Wireless Frequency: 2.4 GHz Unlicensed ISM band
- Communication Protocol: BLE physical layer with SOLUM proprietary protocol
- Battery operated low power consumption
- NFC (13.56MHz): Felica ® NFC Forum Type 3
- 7 color LEDs
- Up to 7 page display screens
- RoHS compliant

## 1.2 Typical Applications

- Retail industry with electronic displays, platforms, solutions and services
- Intelligently communicating, managing, and optimizing price and product informations
- Warehouse & factory picking labels

### 1.3 Appearance



Figure 2. NEWTON S-Label

# 2 Specification

# 2.1 Product Specification

Item	Description
Label Sizes	4.2": 98.1 x 83.8 x 14.5mm / 3.8 x 3.2 x 0.5in
Display Sizes	4.2": 400 x 300 Pixel (120dpi) / 84.8 x 63.6mm / 3.3 x 2.5in
Label Weight	4.2": 83.0g / 2.9oz
Battery	CR2450 2pcs: 4.2",
Housing Bezel Color	White or Black (custom color option available)
Functional Buttons	2 Buttons
LED	7 colors (Red, Green, Blue, Yellow, Cyan, Magenta, White)
Usable Pages	7pages: 4.2"
Communication	2.4 GHz Unlicensed ISM band BLE physical layer with SOLUM proprietary protocol
Communication Distance	Radius 30m / 98ft
Operating Temperature	Normal Temperature Labels BWR: 0℃ ~ 40℃ / 32°F~104°F (@45%~70% RH) BWY: 0℃ ~ 30℃ / 32°F~86°F (@45%~70% RH)
Storage Temperature	All Labels: 0℃~40℃ / 32°F~104°F (@45%~70% RH)

# 2.2 Radio (RF) Specification

Item	Parameter	Specification			Unit	Condition	
item		Min	Тур	Max	Onit	Condition	
	Tx Power	-3	0	4	dBm		
Tx	[Carrier Frequency Offset and Drift]	-75	0	75	kHz		
	Tx Current		-	8	mA	Total current at max Tx Power	
Rx	Receiver Sensitivity	-85	-	-	dBm	PER < 5%	

# 2.3 NFC Specification

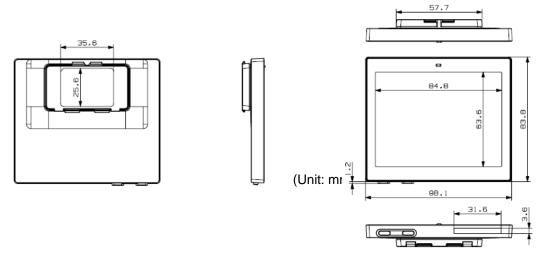
Item	Parameter	Spe	Unit		
iteiii	raiailletei	Min	Тур	Max	Oilit
NFC	Read Distance	-	20	-	mm
		-	0.7	-	in

## 2.4 Mechanical Drawing

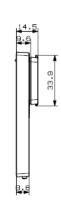
#### **Dimension**

**4.2"**Model














Figure 13. Product and MAC Labels

Product information is indicated on the sticker label of the S-Labels. The information consists of MODEL (model name), MFD (manufacturing date), S/N (serial number), MAC (MAC address), CE certification mark, FCC ID and Manufacturer (SOLUM).

- 1) 3V 0.1A, Model Name: EL-123 **K3**456 (i.e. EL016K3WRA)
  - EL: Label
  - ① ② ③: Label Display size 016=1.6" 029=2.9"
  - (4): Label Case Color
    - W WHITE
    - B BLACK
    - C GRAY
  - (5) Label Display-Color
    - M Mono Label (BW)
    - R Red Color Label (BWR)
    - Y Yellow Color Label (BWY)
  - 6: Label Type (NFC, LED, etc.)

	Freezer Label	Red Col	or Label	Yellow Color Label		
	(BW)	(BWR)		(BWY)		
	WHITE	WHITE	BLACK	WHITE	BLACK	
4.2"		EL042K3WRA	EL042K3BRA	EL042K3WYA	EL042K3BYA	

MFD: (Month).(Date).(Year) i.e. JAN.26.2020 S/N: Serial Number Information (See Section 2.5.1)

## **3** Product Handling Precautions

Provisions should be made to protect against any damage to the product caused by improper handling. The purchaser assumes any responsibility for damage to the product caused by improper handling.

It is highly recommended that the product should be installed within **3 months** from the date of arrival into the logistics hub. The recommended storage environment is **0°C~40°C / 32~104 °F, 45%-70% RH**.

### 3.1 Usage Environment

Take extra cautions when using this RF device in the vicinity of other electronic devices and appliances. Most electronic devices and appliances use electromagnetic waves. Electromagnetic waves emitted by this RF device can affect other electronic devices and appliances.

If using the device in an explosion hazard area, follow all safety regulations, instructions, and signals.

### 3.2 Storage and Use

- Moisture and liquids can damage internal parts and circuit boards if allowed to enter into the device itself.
- Do not place or store the product on a sloped surface. The product may slide and fall off the surface and become damaged.
- Use the product in temperatures ranges of 0°C~40°C/32~104°F(BWR), 0°C~30°C/32~86°F (BWY), or -25°C~0°C/-13~32°F(Freezer). Parts and circuits may be damaged if operated or stored in extreme temperature.
- The display panel needs extra care during handling.
  - Do not apply any impacts on the e-Paper display as it is fragile.
  - Continuous exposure to excessive moisture (over 70% RH) or UV shortens display lifetime.
  - Ghosting image may appear in temperature conditions of less than 15°C/59°F for normal tags and -25°C/ -13°F for freezer tags. (If ΔL\* >2, we call it ghosting phenomenon)
- Avoid areas with strong magnetism or subject to magnetism.
  - Contact between the device and a magnetic object can lead to malfunctions.
- Do not place the product near heat-producing kitchen appliances like a stove or a microwave or in the vicinity of highly pressurized containers.
- External impact to the product, such as from being dropped, can damage the product.
- Twisting and bending the product can damage the exterior casing and the internal components.
- If this product operates abnormally while removing battery or replacing battery, it needs to be discharged by contacting the battery terminals (+) and (-) in the product.
- This product uses the 2.4GHz frequency band for the wireless communication network. Radio communications can be limited or affected by other applications that share the same frequency band, such as WiFi, Bluetooth, Zigbee, etc.
- A prior investigation into the radio environment is strongly required for efficient and smooth installation.
- Frequent communications, updates and screen renewals may reduce battery life time.
- Low temperature environments may reduce battery life.
- FIFO(First In First Out)

### 3.3 Battery Replacement

#### **Audience**

- Authorized personnel with the following knowledge are allowed to replace the battery:

Battery / Electronic assemblies (e.g. circuit board) / Compliance with the instruction

Note: Warranty is voided if battery is replaced by unauthorized personnel. (When batteries require replacement, please contact the authorized personnel)

#### Instructions

- Risk of short circuit if battery is incorrectly installed/stored.
- Check that hands are dry before and at all times during the replacement process.
- Keep batteries away from children and infants.
- Do not heat, charge, bend, drop, short-circuit and/or disassemble battery.
- Do not mix together used and new batteries or different battery types.
  - X Note: Battery rarely has minor stain or leak.

#### Steps

- ① Open the battery cover.
- 2 Take out the batteries.
- 3 Put in the new batteries.
- 4 Check the batteries direction.
- 5 Put back in the battery cover.

## **Battery Directional**

Top: (+) Positive Bottom: (-) Negative

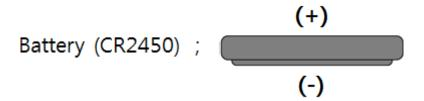


Figure 15. Battery Directional

### 4 Certifications

#### 4.1 Overview

Size	Model	FCC	IC	CE*	TELEC	KC	UKCA
4.2"	EL042H3	0	0	0	0	0	0

<sup>-</sup> Food contact test passed

#### \*CE: RF/EMC/LVD/RoHS2

#### 4.2 FCC

WARNING: This equipment may generate or use radio frequency energy. Changes or modifications to this equipment may cause harmful interference unless the modifications are expressly approved in the instruction manual. The user could lose the authority to operate this equipment if an unauthorized change or modification is made.

This equipment complies with FCC RF radiation exposure limits set forth for an uncontrolled environment.

This equipment should be installed and operated with a minimum distance of 20 centimeters between the radiator and your body. This transmitter must not be co-located or operating in conjunction with any other antenna or transmitter.

This device complies with part 15 of the FCC Rules. Operation is subject to the following two conditions: (1) This device may not cause harmful interference, and (2) this device must accept any interference received, including interference that may cause undesired operation.

NOTE: This equipment has been tested and found to comply with the limits for a Class B digital device, pursuant to part 15 of the FCC Rules. These limits are designed to provide reasonable protection against harmful interference in a residential installation This equipment generates, uses and can radiate radio frequency energy and, if not installed and used in accordance with the instructions, may cause harmful interference to radio communications, However, there is no guarantee that interference will not occur in a particular installation. If this equipment does cause harmful interference to radio or television reception, which can be determined by turning the equipment off and on, the user is encouraged to try to correct the interference by one or more of the following measures:

- Reorient or relocate the receiving antenna.
- Increase the separation between the equipment and receiver.
- Connect the equipment into an outlet on a circuit different from that to which the receiver is connected.
- Consult the dealer or an experienced radio/TV technician for help.

#### 4.3 CE

We hereby declare under our sole responsibility that the electrical product above is in compliance with the essential requirements of the Radio Equipment Directive (2014/53/EU) by application of

EN 60950-1:2006+A11:2009+A1:2010+A12:2011+A2:2013

EN 62479:2010

EN 301 489-1 V2.2.0

EN 301 489-17 V3.2.0

EN 300 328 V2.2.2

and the Directive (2011/65/EU) on the restriction of the use of certain hazardous substances in electrical and electronic equipment by application of EN 62321 Series.

<sup>-</sup> IEC 62471 standard (Photobiological Safety of Lamps and Lamp Systems) compliant

<sup>\*\*</sup>water does not penetrate when left at a depth of about 1m / 3.2ft for 30 minutes. SOLUM is not liable for any flooding under conditions not in accordance with IP67 rating.

## 4.4 IC

This device complies with Industry Canada license-exempt RSS standard(s). Operation is subject to the following two conditions: (1) this device may not cause interference, and (2) this device must accept any interference, including interference that may cause undesired operation of the device.