Figure 8

The EUT-Inside View




Figure 9

The EUT-Inside View



Figure 10

PCB of the EUT-Front View




Figure 11 PCB of the EUT-Back View




Figure 12 PCB of the EUT-Front View Antenna

Figure 13 PCB of the EUT-Back View

bote

0

Product Safety

守博检测




Figure 14

PCB of the EUT-Front View




Figure 15 PCB of the EUT-Back View



Figure 16

PCB of the EUT-Front View




Figure 17 PCB of the EUT-Back View

