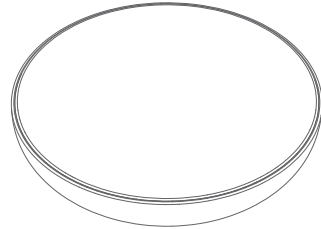


Product Model 产品型号	MC10	Brand 品牌		Job No. 图档编码	
Product Type 产品类	无线充电器说明书	Description 描述	/	Revision 版本号	
Dimension 尺寸	90*65mm	Original Designer 原设计师		Date 日期	2024.03.08
Scale 比例	1:1	Technology 工艺	128g哑粉纸 双面四色印刷	Verifying 审核	

Qi2 Magnetic Wireless Charger User Manual

Thanks for choosing us!

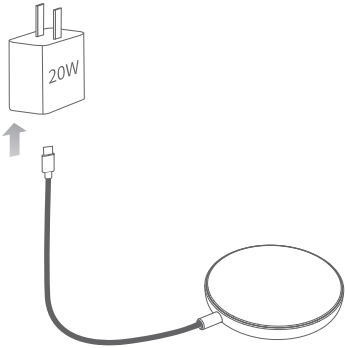
This is a smart phone wireless charger that allows you enjoy the fun of digital products easily.
Please kindly read the user manual before using and keep it for future reference.



Specification

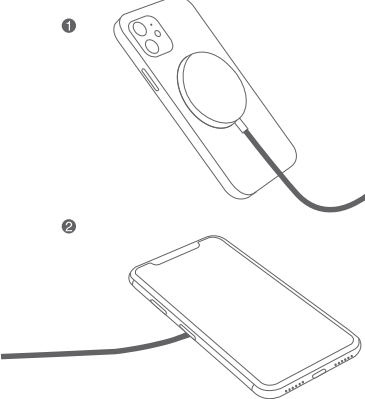
Input: 5V=3A, 9V=2.22A, 12V=1.67A	Charging distance: ≤10mm
Output: 5W/7.5W/15W	Conversion: ≥72%
Frequency: 110-205KHz	NW.: 50g
Dimension: Φ58.6×7.3mm	

Connect to Power Adapter



① Connect the power adapter to socket.
② Connect adapter to the Type-C interface.
*20W PD wall charger need to buy separately, please use the connector adapter accordding to your wall charger USB output port.

Charging Mode



① Make sure the wireless charger dock connect to the power supply.
② Put the magnetic wireless charging phone one the charger, they will align automatically.
The device also support wireless charging to other nonmagnetic wireless charging function device.

Notes

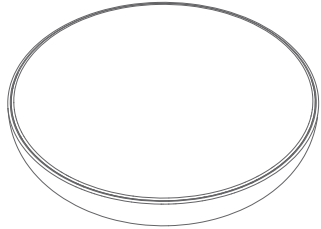
- Do not squeeze or collisions.
- Do not disassemble or throw into fire or water, to avoid causing a short circuit leakage.
- Do not use wireless charger in severely hot, humid or corrosive environments, to avoid circuit damage and occurs leakage phenomon.
- Do not place too close with magnetic stripe or chip card (ID card, bank cards, etc.) to avoid magnetic failure.
- Please keep the distance at least 20cm between implantable medical devices (pacemakers, implantable cochlear, etc.) and the wireless charger, to avoid potential interference with the medical device.
- To take care of the children, to ensure that they won't play the wireless charger as a toy, to avoid unnecessary accidents.

The involved images are sketch maps, the final product as per the material subjects.
Includes: wireless charger, user's manual.

Qi2磁吸无线充电器 用户手册

感谢您购买本产品!

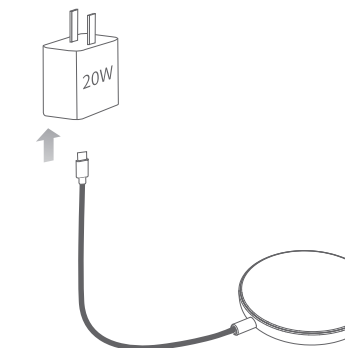
本产品是一款智能手机无线充电器,能让您轻松体验数码产品的无限乐趣。
使用本产品前请认真阅读本手册并妥善保存,以备查阅。



规格参数

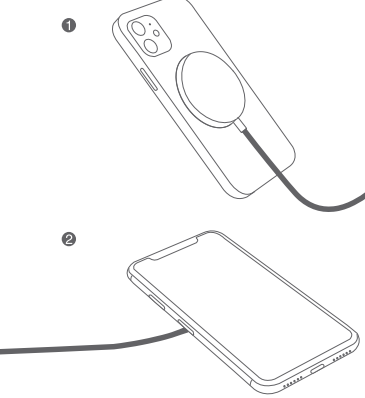
输入电压: 5V=3A, 9V=2.22A, 12V=1.67A	接收距离: ≤10mm
输出频率: 5W/7.5W/15W	电力转换: ≥72%
工作频率: 110-205KHz	产品重量: 50g
规格尺寸: Φ58.6×7.3mm	

连接适配器充电



① 将电源适配器插在插座上。
② Type-C电源线一端连接适配器。
注:20W适配器需另外购买,请根据适配器接口选择是否使用转接头。

手机正确充电方式



① 确认无线充电器连接电源,并处于待机状态。
② 将带有磁吸无线充电功能的手机放置在充电板上,充电板会自动吸附对位。
本产品同时支持对不带磁吸功能的无线充电设备进行充电。

注意事项

- 请勿挤压或碰撞。
- 请勿自行拆卸或投入火中、水中,避免造成短路漏电。
- 请勿在严重高温、潮湿或腐蚀性环境下使用无线充电器,避免损坏电路出现漏电现象
- 请勿与带磁条或者芯片的磁卡(身份证、银行卡等)放置太近避免造成磁卡失效。
- 请保持植入医疗设备(心脏起搏器、植入性耳蜗等)与无线充电器之间的距离至少为20cm,以避免对医疗设备造成潜在干扰。
- 应看管好儿童,以确保他们不将无线充电器当成玩具来玩,以避免不必要的意外。

说明书涉及图片均为示意图,最终产品以实物为准。
内含:无线充电器、产品说明书。

FCC Warning

This device complies with part 15 of the FCC Rules. Operation is subject to the following two conditions:

(1) This device may not cause harmful interference, and (2) this device must accept any interference received, including interference that may cause undesired operation.

Any Changes or modifications not expressly approved by the party responsible for compliance could void the user's authority to operate the equipment.

Note: This equipment has been tested and found to comply with the limits for a Class B digital device, pursuant to part 15 of the FCC Rules. These limits are designed to provide reasonable protection against harmful interference in a residential installation. This equipment generates uses and can radiate radiofrequency energy and, if not installed and used in accordance with the instructions, may cause harmful interference to radio communications. However, there is no guarantee that interference will not occur in a particular installation. If this equipment does cause harmful interference to radio or television reception, which can be determined by turning the equipment off and on, the user is encouraged to try to correct the interference by one or more of the following measures:

- Reorient or relocate the receiving antenna.
- Increase the separation between the equipment and receiver.
- Connect the equipment into an outlet on a circuit different from that to which the receiver is connected.
- Consult the dealer or an experienced radio/TV technician for help.

The FCC certification of this device refers to RF exposure testing performed in typical operating conditions, where a person is no closer than 20 centimeters from the device surface at all times, except for non-repetitive patterns with transient time intervals in the order of a second. Only in the stated conditions, the device is shown to fully comply with the FCC RF Exposure requirements of KDB 447498.