

Product Model 产品型号	FD14	Brand 品牌	中性	Job No. 图档编码	
Product Type 产品类	无线充电器说明书	Description 描述	/	Revision 版本号	
Dimension 尺寸	90*65mm	Original Designer 原设计师		Date 日期	2021.3.11
Scale 比例	1:1	Technology 工艺	128g哑粉纸 双面四色印刷	Verifing 审核	



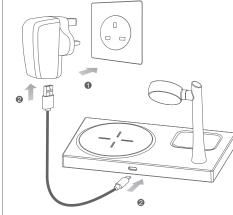
Thanks for choosing us!

This product is a triad wireless charger, support smartphone /Airpods/Apple Watch charging at the same time,
Please kindly read the user manual before using and keep it for



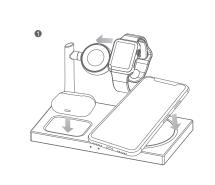
Input: DC5V,2A DC9V,1.67A DC12V,1.5A-2.5A Output(Phone): 5W/7.5W/10W/15W Output(Apple Watch): 5W Frequency: 115~326.5 KHZ

Connect to Power Adapter



- Connect the power adapter to socket.
- Connect adapter to the Type-C interface.
 The white LED light of charger will flash 3times when power on, then enter to standby mode.
- $^{\diamond}\text{QC3.0}$ wall charger need to buy separately, please use the connector adapter accordding to your wall charger USB output port.

Charging Mode



1) Make sure the wireless charger dock connect to the power supply ② The smartphone/Airpods/Apple Watch don't placed on product corresponding charge position,Long bright, light blue, such as when a metal foreign body placed on the pad, indicator light blue lights flashing

FCC WARNING

This device complies with part 15 of the FCC Rules. Operation is subject to the following two conditions: (1) this device may not cause harmful interference, and (2) this device must accept any interference received, including interference that may cause undesired operation.Any changes or modifications not expressly approved by the party responsible for compliance

could void the user's authority to operate the equipment.

NOTE: This equipment has been tested and found to comply with the limits for a Class B digital device, pursuant to Part 15 of the FCC Rules. These limits are designed to provide reasonable protection against harmful interference in a residential installation. This equipment generates, uses and can radiate radio frequency energy and, if not installed and used in accordance with the instructions, may cause harmful interference to radio communications. However, there is no guarantee

Interience to anote Communications. However, there is no guarantee that interference will not occur in a particular installation. If this equipment does cause harmful interference to radio or television reception, which can be determined by turning the equipment off and on, the user is encouraged to try to correct the interference by one or more of the following measures:

- Reorient or relocate the receiving antenna.

- -- Increase the separation between the equipment and receiver.
 -- Connect the equipment into an outlet on a circuit different from that to which the receiver is connected.

-- Consult the dealer or an experienced radio/TV technician for help. To maintain compliance with FCC's RF Exposure guidelines, This equipment should be installed and operated with minimum distance between 20cm the radiator your body: Use only the supplied antenna.

The involved images are sketch maps, the final product as per the material subjects.
Includes: wireless charger, Power cable , user's manual.

3 in 1 **Wireless Charging Station**

感谢您购买本产品!

本产品是一款三合一无线充电器,支持智能手机/Airpods/Apple Watch同时充电,能让您轻松体验数码产品的无限乐趣。 使用本产品前请认真阅读本手册并妥善保存,以备查阅。



规格参数

输入电压: DC5V,2A DC9V,1.67A DC12V,1.5A-2.5A 输出(手机): 5W/7.5W/10W/15W 输出(Apple Watch): 5W 输出Airpods): 5W 工作频率: 110~205KHz

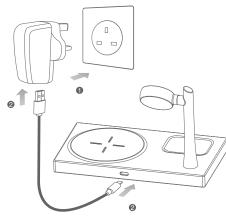
接收距离: ≤10mm 电力转换: ≥72% 产品重量: 315g 规格尺寸: 160×90×92mm

Charging distance: ≤10mm

Dimensions: 160×90×92mm

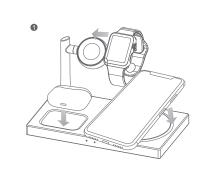
Conversion: ≥72%

连接适配器充电



- ① 将电源适配器插在插座上。 ② Type-C电源线一端连接适配器。
- ③ 充电板通电后指示灯绿色与蓝色交替闪烁后绿色长亮进入待机模式。
- 注:QC3.0适配器需另外购买。

手机正确充电方式



① 确认无线充电器连接电源,并处于待机状态。 ② 将智能手机/Airpods/Apple Watch发别放置在产品对应充电位置上, 指示灯蓝色长亮,,当有金属等异物放置在充电板上,指示灯呈蓝灯闪烁。

- 2、请勿自行拆卸或投入火中、水中,避免造成短路漏电。
- 3、请勿在严重高温、潮湿或腐蚀性环境下使用无线充电器,避免损
- 4、请勿与带磁条或者芯片的磁卡(身份证、银行卡等)放置太近, 避免造成磁卡失效。
- 5、请保持植入医疗设备(心脏起搏器、植入性耳蜗等)与无线充电 器之间的距离至少为20cm,以避免对医疗设备造成潜在干扰。 6、应看管好儿童,以确保他们不将无线充电器当成玩具来玩,以避

说明书涉及图片均为示意图,最终产品以实物为准。 内含: 无线充电器、电源线、产品说明书。