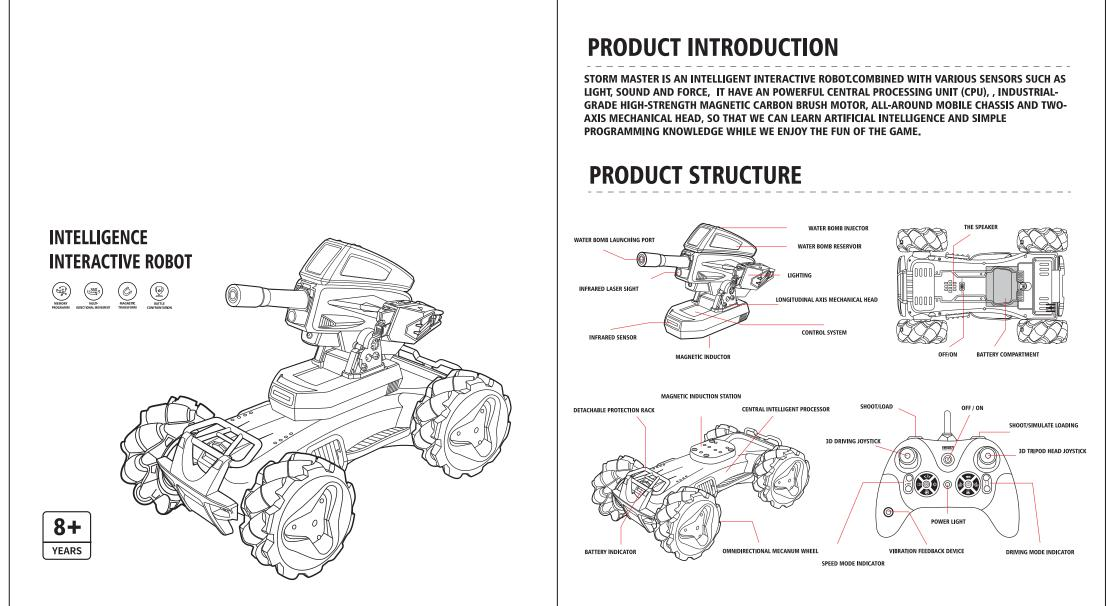
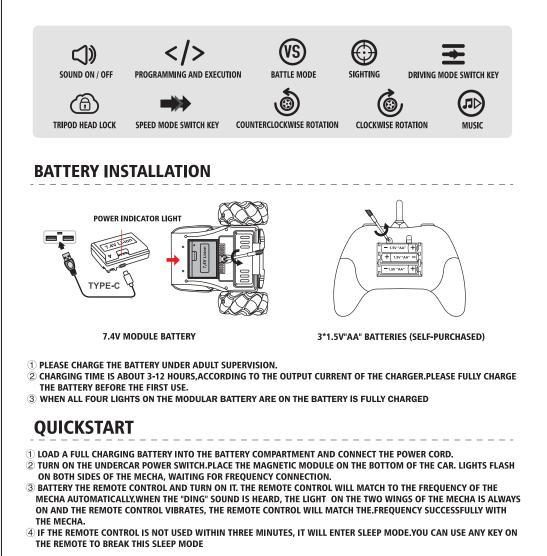
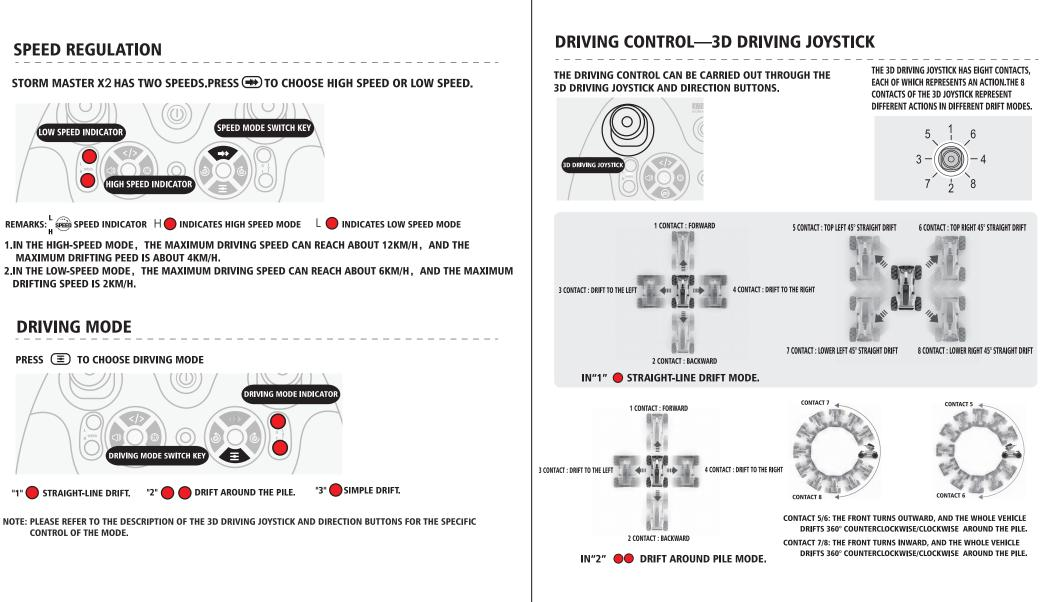
尺寸: 125*146

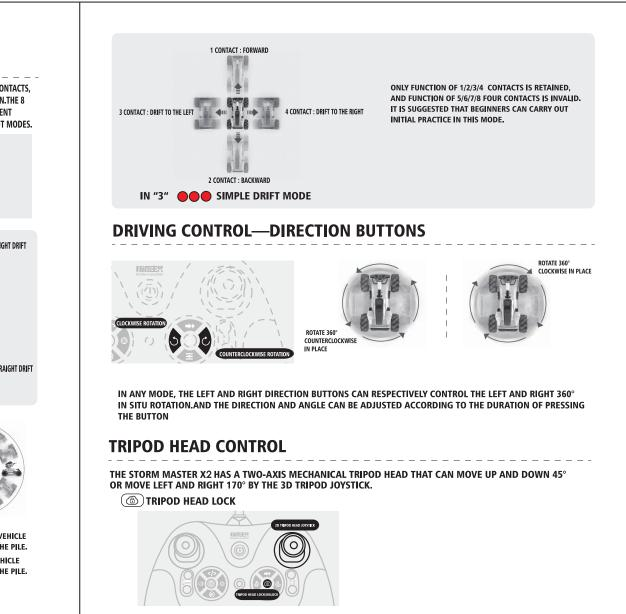
材质:120克铜版纸

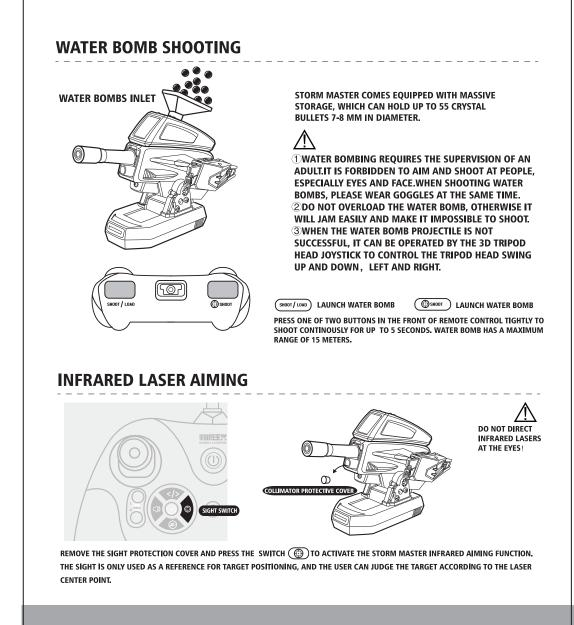
装订方式:骑马钉

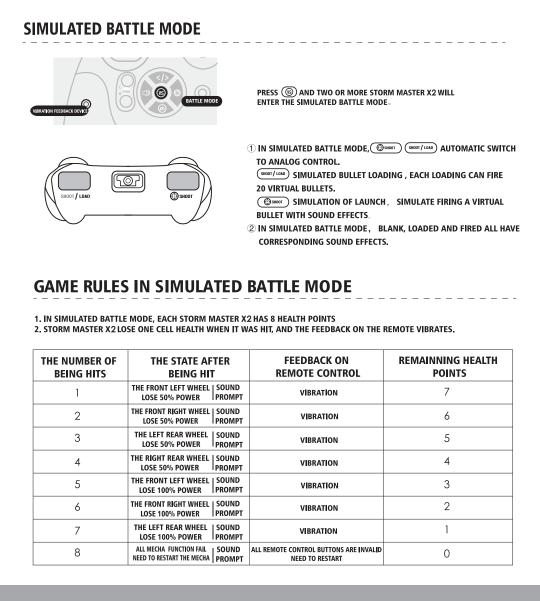


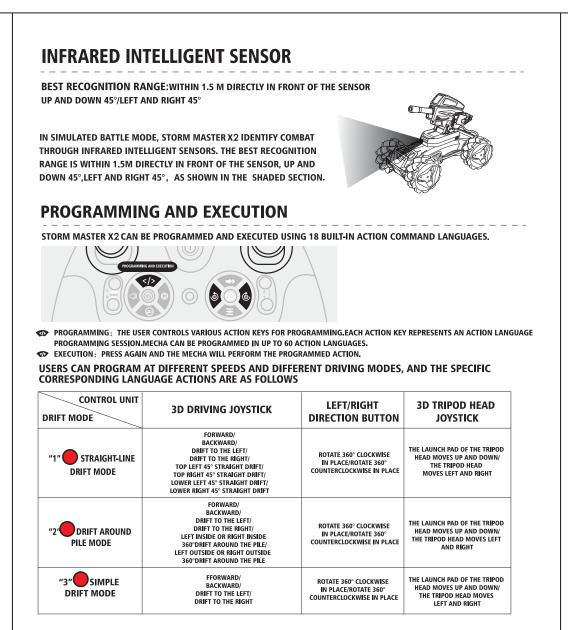


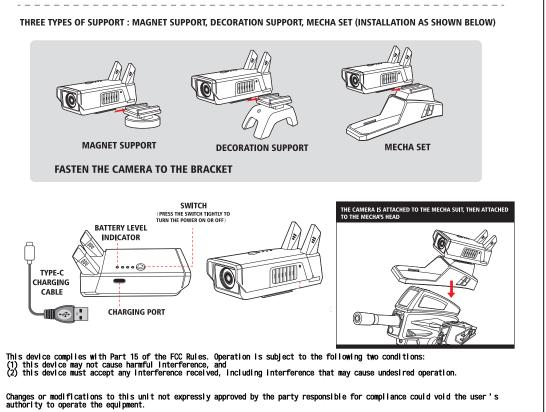


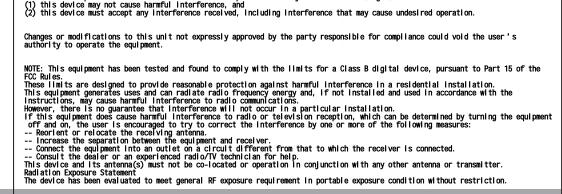


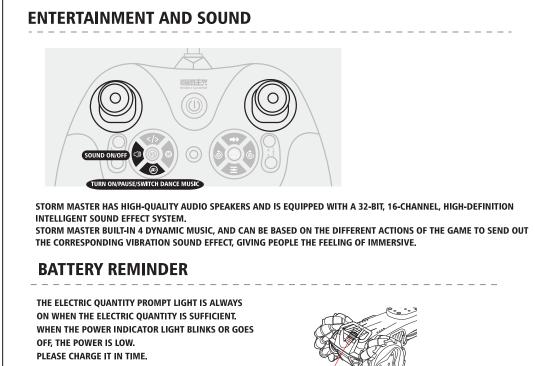




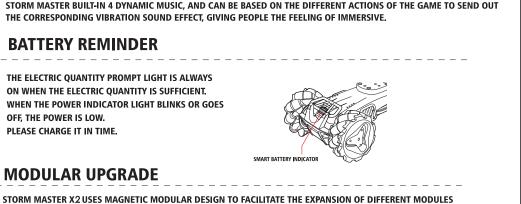








MODULAR UPGRADE



MAINTENANCE PLEASE WIPE STORM MASTER X2 WITH A CLEAN SOFT CLOTH. DO NOT SOAK STORM MASTER X2 IN WATER, OR THE TOY PARTS WILL BE DAMAGED. DO NOT EXPOSE STORM MASTER X2 TO THE SUN OR STORE IN A PLACE WITH TOO HIGH OR TOO LOW TEMPERATURE.

IF THE USER DOES NOT USE IT FOR A LONG TIME, PLEASE TAKE OUT THE BATTERY OF THE CAR BOTTOM AND REMOTE

AND FUNCTIONS.LATER MANUFACTURERS WILL RELEASE NEW EXTENSION KITS TO UPGRADE, SO STAY TUNED.

POSSIBLE SITUATIONS AND SOLUTION POSSIBLE SITUATIONS **NOT MOVE UP** AND DOWN WIPE THE COPPER SHEET OF LEFT AND RIGHT THE BODY AND THE BAD CONTACT FLANK LIGHTS ARE **MAGNETIC MODULE** NOT BRIGHT OF THE MECH. CAN NOT FIRE WATER BOMBS **REPLACE WITH A FULLY BATTERY IS LOW** THE VEHICLE IS NOT CHARGED BATTERY UNDER CONTROL THE WHEEL WAS CAUGHT CLEAN THE WHEELS IN A FOREIGN OBJECT WHEN THE PROJECTILE IS IT CAN BE OPERATED BY THE RELEASED THE WATER ROMR **GIMBAL ROCKER TO CONTROL** JUMPS UP AND DOWN AND A WATER BOMB THE GIMBAL TO MOVE UP JUMPS OUT OF THE WATER AND DOWN, LEFT AND RIGHT BOMB CHAMBER **BATTERY SAFETY INSTRUCTION** A NON-RECHARGEABLE BATTERY CANNOT BE CHARGED. THE BATTERY MUST BE CHARGED BY AN ADULT. DO NOT ALLOW CHILDREN TO CHARGE THE BATTERY BY THEMSELVES. PLEASE DO NOT LEAVE WHILE CHARGING. IF THE BATTERY GETS HOT DURING CHARGING, PLEASE STOP CHARGING IMMEDIATELY. DO NOT MIX OLD AND NEW BATTERIES OR DIFFERENT TYPES OF BATTERIES. PLEASE DO NOT THROW THE BATTERY INTO THE FIRE/WATER TO AVOID ACCIDENTS. WHEN NOT CHARGING, UNPLUG THE CABLE AND DISCONNECT THE POWER SUPPLY. AFTER DRIVING, THE BATTERY TEMPERATURE IS HIGH, IT IS RECOMMENDED TO WAIT 20 MINUTES BEFORE CHARGING THE BATTERY, WHICH CAN EFFECTIVELY PROLONG THE BATTERY LIFE. PLEASE PAY ATTENTION TO BATTERY POLARITY WHEN INSTALLING OR REPLACING BATTERIES. IF THE USER DOES NOT USE IT FOR A LONG TIME, PLEASE TAKE OUT THE BATTERY OF THE CAR BOTTOM AND REMOTE PLEASE INSTALL AND USE THE STORM MASTER X2 CORRECTLY CHOKING HAZARD-Small parts. UNDER THE SUPERVISION OF AN ADULT. THE PRODUCT CONTAINS SMALL PARTS, PLEASE DO NOT INGEST. Not for children under 3 years. PLEASE DEAL WITH PACKING IN ACCORDANCE WITH LOCAL LAWS AND REGULATIONS.

145MM 145MM 145MM 145MM 145MM 145MM

SPEED REGULATION

MAXIMUM DRIFTING PEED IS ABOUT 4KM/H.

PRESS **■** TO CHOOSE DIRVING MODE

1" 🛑 STRAIGHT-LINE DRIFT. "2" 🦲 🦲 DRIFT AROUND THE PILE. "3" 🛑 SIMPLE DRIFT.

CAMERA INSTALLATION AND USE INSTRUCTIONS:

DRIFTING SPEED IS 2KM/H.

DRIVING MODE

CONTROL OF THE MODE