



Appendix IV **EUT Internal Photographs**

Photo 3 Internal of EUT



Photo 4 Internal of EUT








Photo 5 Appearance of PCB





Photo 6 Appearance of PCB



2.4G PCB Antenna



Report No.: TB-FCC144827

Page: 6 of 8

Photo 7 Appearance of PCB

