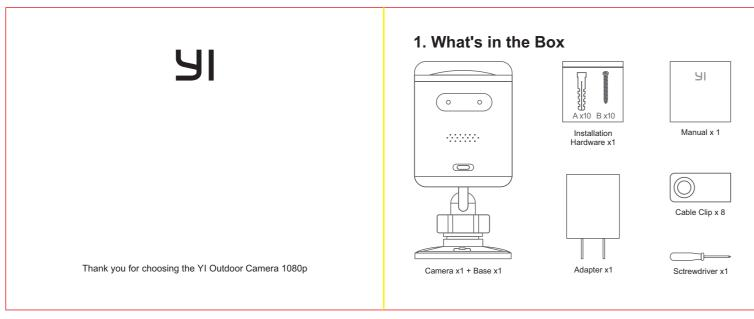


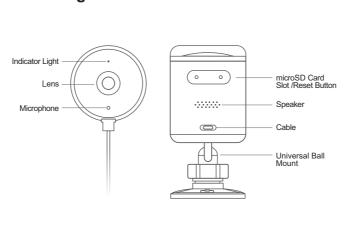
2020-09-11 V1.5

2020-09-11 新建

SIDE-A:



2. Getting to Know Your Camera



3. Pairing Your Camera a. Power on the Camera Place the camera close to the router and make sure Wi-Fi access is available, then connect the cable to the Micro USB port on the back of the camera to power the outlet as shown.

The camera indicator will flash yellow and you will hear the introductory messages " Welcome to YI Home Camera", followed by "Weiting to connect".

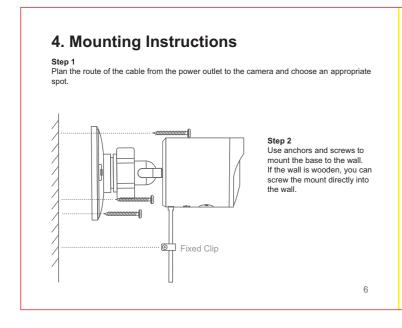


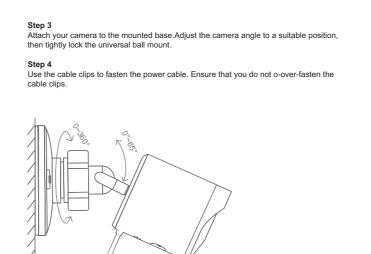


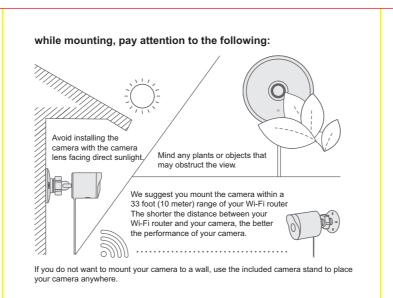
Enter your Wi-Fi network password and tap the "Please choose Wi-Fi" buttonA QR code will appear on your phone's screen. Point theQR code towards the camera lens until you hear the following messages 'QR code scan is successful, connecting to Wi-Fi" and "Wi-Fi is connected". Step 5
Tap the "Next" button. You will hear the message "Pairing is successful, you can start using your camera now" both from the camera and from the app. Assign your desired name to the camera and tap the buttons "Save" and "You may start using your camera now". 2.4Ghz Wi-Fi required Your YI Outdoor Camera AI+ is now ready to use.

Log in to your YI Home account and tap the "+" symbol in the top-right, select the YI Outdoor Security Camera" and then tap the "I heard 'Weiting to connect" button.

SIDE-B







5. Specifications Maximum Resolution: 1920 x 1080

 Lens: Wide-Angle
 Audio: Built-in Mic/Speaker Photographic Enhancement: 3D Digital Noise Reduction
 Alert Modes: Human Detection, Motion Detection Weather Resistant Grade: IP-65 Support Platforms: Android /iOS / PC / MAC
 Wireless Encryption: WEP/WPA/WPA2 USB Cable Length: 3 Meters
 Power Supply: DC 5V/1A

FCC COMPLIANCE STATEMENT:

This device complies with part 15 of the FCC Rules. Operation is subject to the following two conditions: (1) This device may not cause harmful interference, and (2) this device must accept any interference received, including interference that may cause undesired operation. Changes or modifications not expressly approved by the party responsible for compliance could void the user's authority to operate the equipment. The distance between user and products should be no less than 20cm

This equipment has been tested and found to comply with the limits for a Class B digital device, pursuant to part 15 of the FCC Rules. These limits are designed to provide reasonable protection against harmful interference in a residential installation. This equipment generates, uses and can radiate radio frequency energy and, if not installed and used in accordance with the instructions, may cause harmful interference to radio communications. However, there is no guarantee that interference will not occur in a particular installation. If this equipment does cause harmful interference to radio or television reception, which can be determined by turning the equipment off and on, the user is encouraged to try to correct the interference by one or more of the following measures:

—Increase the separation between the equipment and receiver .
—Connect the equipment into an outlet on a circuit different from that to which the receiver is connected.

—Consult the dealer or an experienced radio/ TV technician for help.

IC WARNING

This device contains licence-exempt transmitter(s)/receiver(s) that comply with Innovation, Science and Economic Development Canada's licence-exempt RSS(s). Operation is subject to the following

This device must accept any interference, including interference that may cause undesired operation of the device

ADVERTENCIA IC

Cet appareil contient des émetteurs / récepteurs exemptés de licence conformes aux RSS (RSS) d'Innovation, Sciences et Développement économique Canada.

Le fonctionnement est soumis aux deux conditions suivantes :

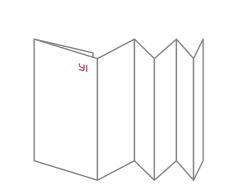
(1) Cet appareil ne doit pas causer d'interférences.


(2) Cet appareil doit accepter toutes les interférences, y compris celles susceptibles de provoquer un fonctionnement indésirable de l'appareil.

La distance entre l'utilisateur et de produits ne devrait pas être inférieure à 20cm

The distance between user and products should be no less than 20cm

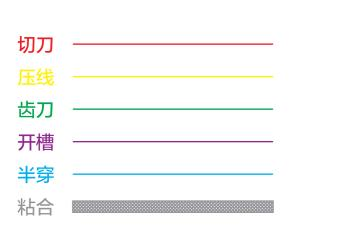
折叠图











审核人员

样品数量 ▶

设计主管 ▶

产品经理 ▶

质量工程 ▶

认证工程 ▶

软件测试 ▶

部门总监 ▶

项目号 ▶ H30GA	项目名称 ▶ 小蚁智能摄像机1080P室外版	印刷颜色 ▶ PANTONE Cool Gray 11C+K	物料材质 ▶ 105g无光铜	料号 ▶ 6099H30A00AR1A / 6099H30A00AR2A	通知人员
设计于 ▶ 王伟	物料名称 ▶ 说明书(美国版)	成品尺寸 ▶ 100*80mm (折叠后)	特种工艺 ▶ 风琴折	图号 ▶ H30A6099AAAP	项目经理 ▶ 采购经理 ▶