System Performance Check-2450MHz

Communication System: UID 0, CW (0); Communication System Band: D2450 (2450.0 MHz);

Frequency: 2450 MHz;

Medium parameters used: f = 2450 MHz; σ = 1.799 S/m; ε_r = 39.9; ρ = 1000 kg/m³

Phantom section: Flat Section

DASY Configuration:

Probe: EX3DV4 - SN7383; ConvF(7.9, 7.9, 7.9); Calibrated: 2020/1/3;

• Sensor-Surface: 3mm (Mechanical Surface Detection), z = 1.0, 31.0

Electronics: DAE3 Sn427; Calibrated: 2020/03/31

Phantom: SAM; Type: QD000P40CD; Serial: 1805

• DASY52 52.8.8(1222); SEMCAD X 14.6.10(7331)

Configuration/D2450V2/Area Scan (6x9x1): Measurement grid: dx=12mm, dy=12mm Maximum value of SAR (measured) = 16.9 W/kg

Configuration/D2450V2/Zoom Scan (7x7x7)/Cube 0: Measurement grid: dx=5mm,

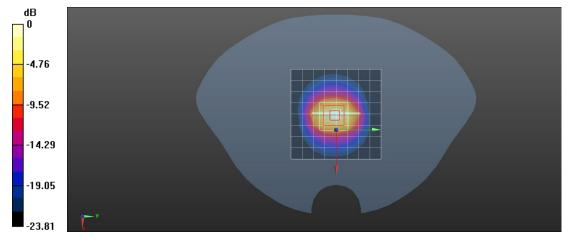
dy=5mm, dz=5mm

Reference Value = 81.29 V/m; Power Drift = 0.04 dB

Peak SAR (extrapolated) = 27.4 W/kg

SAR(1 g) = 12.7 W/kg; SAR(10 g) = 5.79 W/kg

Maximum value of SAR (measured) = 17.0 W/kg



0 dB = 17.0 W/kg = 12.30 dBW/kg

System Performance Check-5250MHz

Communication System: UID 0, CW (0); Communication System Band: D5GHz (5000.0 -

6000.0 MHz); Frequency: 5250 MHz;

Medium parameters used: f = 5250 MHz; σ = 4.73 S/m; ε_r = 36.09; ρ = 1000 kg/m³

Phantom section: Flat Section

DASY Configuration:

Probe: EX3DV4 - SN7383; ConvF(5.76, 5.76, 5.76); Calibrated: 2020/1/3;

Sensor-Surface: 1.4mm (Mechanical Surface Detection), z = 1.0, 25.0

Electronics: DAE3 Sn427; Calibrated: 2020/03/31

Phantom: SAM; Type: QD000P40CD; Serial: 1805

• DASY52 52.8.8(1222); SEMCAD X 14.6.10(7331)

System Performance Check with D5GHzV2 Dipole (graded grid)/d=10mm, Pin=100mW, f=5250 MHz/Area Scan (6x6x1): Measurement grid: dx=10mm, dy=10mm

Maximum value of SAR (measured) = 14.1 W/kg

System Performance Check with D5GHzV2 Dipole (graded grid)/d=10mm, Pin=100mW, f=5250 MHz/Zoom Scan (4x4x1.4mm, graded), dist=1.4mm (8x8x7)/Cube 0: Measurement

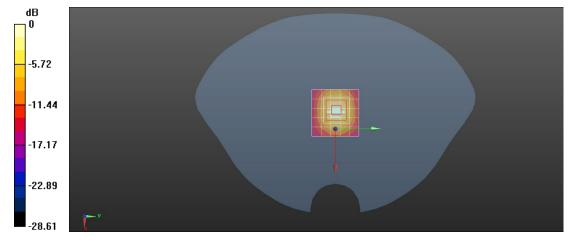
grid: dx=4mm, dy=4mm, dz=1.4mm

Reference Value = 70.51 V/m; Power Drift = 0.11 dB

Peak SAR (extrapolated) = 32.1 W/kg

SAR(1 g) = 8.57 W/kg; SAR(10 g) = 2.44 W/kg

Maximum value of SAR (measured) = 19.1 W/kg



0 dB = 19.1 W/kg = 12.80 dBW/kg

System Performance Check-5600MHz

Communication System: UID 0, CW (0); Communication System Band: D5GHz (5000.0 -

6000.0 MHz); Frequency: 5600 MHz;

Medium parameters used: f = 5600 MHz; σ = 5.068 S/m; ϵ_r = 35.63; ρ = 1000 kg/m³

Phantom section: Flat Section

DASY Configuration:

Probe: EX3DV4 - SN7383; ConvF(5.19, 5.19, 5.19); Calibrated: 2020/1/3;

Sensor-Surface: 1.4mm (Mechanical Surface Detection), z = 1.0, 25.0

Electronics: DAE3 Sn427; Calibrated: 2020/03/31

Phantom: SAM; Type: QD000P40CD; Serial: 1805

DASY52 52.8.8(1222); SEMCAD X 14.6.10(7331)

System Performance Check with D5GHzV2 Dipole (graded grid)/d=10mm, Pin=100mW, f=5600 MHz/Area Scan (6x6x1): Measurement grid: dx=10mm, dy=10mm

Maximum value of SAR (measured) = 16.9 W/kg

System Performance Check with D5GHzV2 Dipole (graded grid)/d=10mm, Pin=100mW, f=5600 MHz/Zoom Scan (4x4x1.4mm, graded), dist=1.4mm (8x8x7)/Cube 0: Measurement

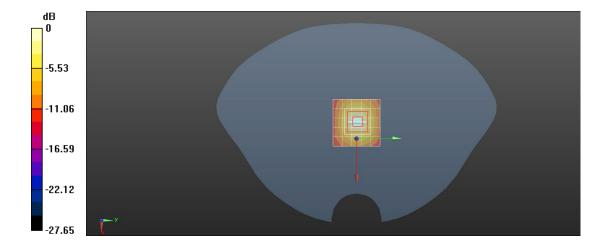
grid: dx=4mm, dy=4mm, dz=1.4mm

Reference Value = 68.29 V/m; Power Drift = -0.05 dB

Peak SAR (extrapolated) = 36.2 W/kg

SAR(1 g) = 8.41 W/kg; SAR(10 g) = 2.38 W/kg

Maximum value of SAR (measured) = 20.8 W/kg



System Performance Check- 5750MHz

Communication System: UID 0, CW (0); Communication System Band: D5GHz (5000.0 -

6000.0 MHz); Frequency: 5750 MHz;

Medium parameters used: f = 5750 MHz; σ = 5.438 S/m; ε_r = 36.329; ρ = 1000 kg/m³

Phantom section: Flat Section

DASY Configuration:

Probe: EX3DV4 - SN7383; ConvF(5.19, 5.19, 5.19); Calibrated: 2020/1/3;

Sensor-Surface: 1.4mm (Mechanical Surface Detection), z = 1.0, 25.0

Electronics: DAE3 Sn427; Calibrated: 2020/03/31

Phantom: SAM; Type: QD000P40CD; Serial: 1805

DASY52 52.8.8(1222); SEMCAD X 14.6.10(7331)

System Performance Check with D5GHzV2 Dipole (graded grid)/d=10mm, Pin=100mW, f=5750 MHz/Area Scan (6x6x1): Measurement grid: dx=10mm, dy=10mm

Maximum value of SAR (measured) = 15.2 W/kg

System Performance Check with D5GHzV2 Dipole (graded grid)/d=10mm, Pin=100mW, f=5750 MHz/Zoom Scan (4x4x1.4mm, graded), dist=1.4mm (8x8x7)/Cube 0: Measurement

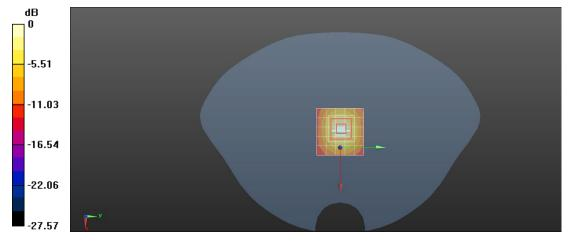
grid: dx=4mm, dy=4mm, dz=1.4mm

Reference Value = 66.14 V/m; Power Drift = 0.15 dB

Peak SAR (extrapolated) = 34.7 W/kg

SAR(1 g) = 8.3 W/kg; SAR(10 g) = 2.41 W/kg

Maximum value of SAR (measured) = 20.0 W/kg



0 dB = 20.0 W/kg = 13.02 dBW/kg