FCC RF Test Report

APPLICANT : Ring LLC

EQUIPMENT : Video Doorbell Pro 2

BRAND NAME : Ring
MODEL NAME : 5AT2S2

FCC ID : 2AEUPBHALP031

STANDARD : FCC Part 15 Subpart C §15.247

CLASSIFICATION : (DTS) Digital Transmission System

The product was received on Sep. 08, 2020 and testing was completed on Nov. 02, 2020. We, Sporton International (Kunshan) Inc., would like to declare that the tested sample has been evaluated in accordance with the test procedures and has been in compliance with the applicable technical standards.

The test results in this report apply exclusively to the tested model / sample. Without written approval of Sporton International (Kunshan) Inc., the test report shall not be reproduced except in full.

Reviewed by: Jason Jia / Supervisor

Jason Jia

Approved by: James Huang / Manager

Sporton International (Kunshan) Inc.

No. 1098, Pengxi North Road, Kunshan Economic Development Zone Jiangsu Province 215300 People's Republic of China

Page Number : 1 of 45
Report Issued Date : Jan. 11, 2021

: Rev. 01

Cert #5145.02

Report No.: FR090815B

Report Template No.: BU5-FR15CBT4.0 Version 2.0

Report Version

TABLE OF CONTENTS

REV	/ISION	I HISTORY	3
SUN	/MAR	Y OF TEST RESULT	4
1	GENE	RAL DESCRIPTION	5
	1.1	Applicant	5
	1.2	Manufacturer	5
	1.3	Product Feature of Equipment Under Test	5
	1.4	Product Specification of Equipment Under Test	5
	1.5	Modification of EUT	5
	1.6	Testing Location	6
	1.7	Test Software	6
	1.8	Applicable Standards	6
2	TEST	CONFIGURATION OF EQUIPMENT UNDER TEST	7
	2.1	Carrier Frequency Channel	7
	2.2	Test Mode	8
	2.3	Connection Diagram of Test System	9
	2.4	Support Unit used in test configuration and system	10
	2.5	EUT Operation Test Setup	10
	2.6	Measurement Results Explanation Example	10
3	TEST	RESULT	11
	3.1	6dB and 99% Bandwidth Measurement	
	3.2	Output Power Measurement	20
	3.3	Power Spectral Density Measurement	21
	3.4	Conducted Band Edges and Spurious Emission Measurement	28
	3.5	Radiated Band Edges and Spurious Emission Measurement	37
	3.6	AC Conducted Emission Measurement	41
	3.7	Antenna Requirements	43
4	LIST	OF MEASURING EQUIPMENT	44
5	UNCE	RTAINTY OF EVALUATION	45
APF	PENDI	X A. CONDUCTED TEST RESULTS	
APF	PENDI	X B. AC CONDUCTED EMISSION TEST RESULT	
APF	PENDI	X C. RADIATED SPURIOUS EMISSION	
APF	PENDI	X D. DUTY CYCLE PLOTS	
APF	PENDI	X E. SETUP PHOTOGRAPHS	

TEL: +86-512-57900158 FAX: +86-512-57900958 FCC ID: 2AEUPBHALP031 Report No.: FR090815B

REVISION HISTORY

REPORT NO.	VERSION	DESCRIPTION	ISSUED DATE
FR090815B	Rev. 01	Initial issue of report	Jan. 11, 2021

TEL: +86-512-57900158 FAX: +86-512-57900958 FCC ID: 2AEUPBHALP031 Page Number : 3 of 45
Report Issued Date : Jan. 11, 2021
Report Version : Rev. 01

Report Template No.: BU5-FR15CBT4.0 Version 2.0

Report No.: FR090815B

SUMMARY OF TEST RESULT

Report Section	FCC Rule	Description	Limit	Result	Remark
3.1	15.247(a)(2)	6dB Bandwidth	≥ 0.5MHz	Pass	-
3.1	-	99% Bandwidth	-	Pass	-
3.2	15.247(b)(3)	Peak Output Power	≤ 30dBm	Pass	-
3.3 15.247(e)		Power Spectral Density	≤ 8dBm/3kHz	Pass	-
3.4 15.247(d)		Conducted Band Edges and Spurious Emission	≤ 20dBc	Pass	-
3.5 15.247(d)		Radiated Band Edges and Spurious Emission	15.209(a) & 15.247(d)	Pass	Under limit 3.31 dB at 47.460 MHz
3.6	15.207	AC Conducted Emission	15.207(a)	Pass	Under limit 22.39 dB at 16.839 MHz
3.7	15.203 & 15.247(b)	Antenna Requirement	N/A	Pass	-

Declaration of Conformity:

The test results with all measurement uncertainty excluded are presented in accordance with the regulation limits or requirements declared by manufacturers.

Comments and Explanations:

The declared of product specification for EUT presented in the report are provided by the manufacturer, and the manufacturer takes all the responsibilities for the accuracy of product specification.

Sporton International (Kunshan) Inc.

TEL: +86-512-57900158 FAX: +86-512-57900958 FCC ID: 2AEUPBHALP031 Page Number : 4 of 45
Report Issued Date : Jan. 11, 2021
Report Version : Rev. 01

Report No.: FR090815B

1 General Description

1.1 Applicant

Ring LLC

1523 26th St, Santa Monica, CA 90404, USA

1.2 Manufacturer

Goertek Inc.

No.268 Dongfang Road High-Tech Industrial Development District, Weifang Shandong, China

Report No.: FR090815B

1.3 Product Feature of Equipment Under Test

Product Feature					
Equipment	Video Doorbell Pro 2				
Brand Name	Ring				
Model Name	5AT2S2				
FCC ID	2AEUPBHALP031				
EUT supports Radios application	WLAN 2.4GHz 802.11b/g/n HT20 WLAN 5GHz 802.11a/n HT20/HT40 WLAN 5GHz 802.11ac VHT20/VHT40/VHT80 Bluetooth BR/EDR/LE LoRa DTS/LoRa FHSS/FSK FHSS Radar				
HW Version	R6				
SW Version	7.1.61				
EUT Stage	Production Unit				

Remark: The above EUT's information was declared by manufacturer. Please refer to the specifications or user's manual for more detailed description.

1.4 Product Specification of Equipment Under Test

Standards-related Product Specification				
Tx/Rx Frequency Range	2402 MHz ~ 2480 MHz			
Number of Channels	40			
Carrier Frequency of Each Channel	40 Channel(37 hopping + 3 advertising channel)			
Maximum Output Power to Antenna	Bluetooth v4.0 LE: 9.51 dBm (0.0089 W)			
Maximum Output Power to Antenna	Bluetooth v5.0 LE: 9.77 dBm (0.0095 W)			
99% Occupied Bandwidth	Bluetooth v4.0 LE: 0.913MHz			
99 % Occupied Bandwidth	Bluetooth v5.0 LE: 2.188MHz			
Antenna Type / Gain	Loop Antenna with gain 1.75 dBi			
Type of Modulation	Bluetooth LE : GFSK			

1.5 Modification of EUT

No modifications are made to the EUT during all test items.

 Sporton International (Kunshan) Inc.
 Page Number
 : 5 of 45

 TEL: +86-512-57900158
 Report Issued Date
 : Jan. 11, 2021

 FAX: +86-512-57900958
 Report Version
 : Rev. 01

FCC ID: 2AEUPBHALP031 Report Template No.: BU5-FR15CBT4.0 Version 2.0

1.6 Testing Location

Sporton International (Kunshan) Inc. is accredited to ISO/IEC 17025:2017 by American Association for Laboratory Accreditation with Certificate Number 5145.02.

Test Firm	Sporton International (Kunshan) Inc.				
	No. 1098, Pengxi North Road, Kunshan Economic Development Zone				
Test Site Location	Jiangsu Province 215300 People's Republic of China				
lest Site Location	TEL: +86-512-57900158				
	FAX: +86-512-57900958				
	Sporton Sito No	ECC Designation No.	FCC Test Firm		
Test Site No.	Sporton Site No.	FCC Designation No.	Registration No.		
Test Site 140.	CO01-KS 03CH06-KS TH01-KS	CN1257	314309		

1.7 Test Software

Item	Site	Manufacture	Name	Version
1.	03CH06-KS	AUDIX	E3	6.2009-8-24al
2.	CO01-KS	AUDIX	E3	6.2009-8-24

1.8 Applicable Standards

According to the specifications of the manufacturer, the EUT must comply with the requirements of the following standards:

- 47 CFR Part 15 Subpart C §15.247
- FCC KDB 558074 D01 15.247 Meas Guidance v05r02
- ANSI C63.10-2013

Remark:

- All test items were verified and recorded according to the standards and without any deviation during the test.
- 2. This EUT has also been tested and complied with the requirements of FCC Part 15, Subpart B, recorded in a separate test report.

Sporton International (Kunshan) Inc.Page NumberTEL: +86-512-57900158Report Issued Da

FAX: +86-512-57900958 FCC ID: 2AEUPBHALP031 Report Issued Date : Jan. 11, 2021 Report Version : Rev. 01

Report Template No.: BU5-FR15CBT4.0 Version 2.0

: 6 of 45

Report No.: FR090815B

2 Test Configuration of Equipment Under Test

2.1 Carrier Frequency Channel

Frequency Band	Channel	Freq. (MHz)	Channel	Freq. (MHz)
	0	2402	21	2444
	1	2404	22	2446
	2	2406	23	2448
	3	2408	24	2450
	4	2410	25	2452
	5	2412	26	2454
	6	2414	27	2456
	7	2416	28	2458
	8	2418	29	2460
	9	2420	30	2462
2400-2483.5 MHz	10	2422	31	2464
	11	2424	32	2466
	12	2426	33	2468
	13	2428	34	2470
	14	2430	35	2472
	15	2432	36	2474
	16	2434	37	2476
	17	2436	38	2478
	18	2438	39	2480
	19	2440	-	-
	20	2442	-	-

TEL: +86-512-57900158 FAX: +86-512-57900958 FCC ID: 2AEUPBHALP031 Page Number : 7 of 45
Report Issued Date : Jan. 11, 2021
Report Version : Rev. 01

Report Template No.: BU5-FR15CBT4.0 Version 2.0

Report No.: FR090815B

2.2 Test Mode

- a. The EUT has been associated with peripherals and configuration operated in a manner tended to maximize its emission characteristics in a typical application. Frequency range investigated: conduction emission (150 kHz to 30 MHz), radiation emission (9 kHz to the 10th harmonic of the highest fundamental frequency or to 40 GHz, whichever is lower). For radiated measurement, pre-scanned in three orthogonal panels, X, Y, Z. The worst cases (Y plane) were recorded in this report.
- b. AC power line Conducted Emission was tested under maximum output power.

The following summary table is showing all test modes to demonstrate in compliance with the standard.

	Summary table of Test Cases				
Test Item	Data Rate / Modulation				
rest item	Bluetooth LE / GFSK				
Conducted	Mode 1: Bluetooth Tx CH00_2402 MHz				
TCs	Mode 2: Bluetooth Tx CH19_2440 MHz				
168	Mode 3: Bluetooth Tx CH39_2480 MHz				
Radiated	Mode 1: Bluetooth Tx CH00_2402 MHz				
TCs	Mode 2: Bluetooth Tx CH19_2440 MHz				
ics	Mode 3: Bluetooth Tx CH39_2480 MHz				
AC					
Conducted	Mode 1: Lora Tx + Bluetooth Link + WLAN Link (2.4G) + Adapter + 24G Radar Tx				
Emission					
Remark: For	Remark: For Radiated Test Cases, The tests were performance with Adapter.				

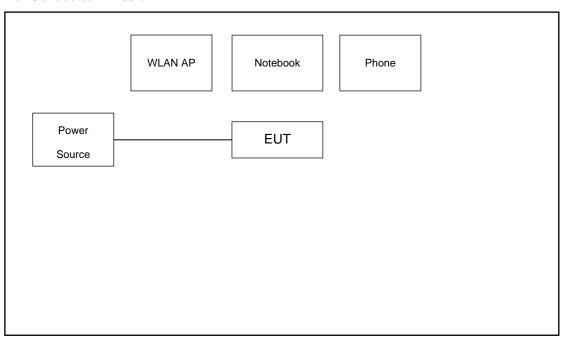
Sporton International (Kunshan) Inc.

TEL: +86-512-57900158 FAX: +86-512-57900958 FCC ID: 2AEUPBHALP031 Page Number : 8 of 45
Report Issued Date : Jan. 11, 2021
Report Version : Rev. 01

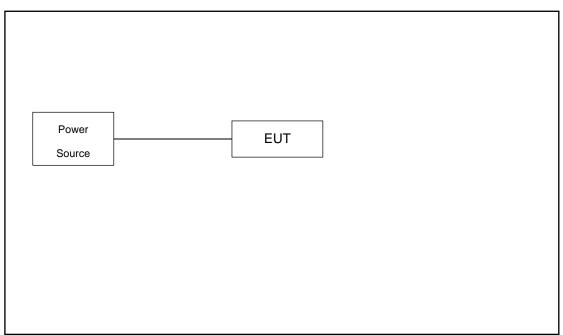
Report No.: FR090815B

2.3 Connection Diagram of Test System

For Conducted Emission:



For Radiated Emission:



TEL: +86-512-57900158 FAX: +86-512-57900958 FCC ID: 2AEUPBHALP031 Page Number : 9 of 45
Report Issued Date : Jan. 11, 2021
Report Version : Rev. 01

Report No.: FR090815B

2.4 Support Unit used in test configuration and system

Item	Equipment	Trade Name	Model Name	FCC ID	Data Cable	Power Cord
1.	Phone	мото	XT1952-1	xxxx	N/A	N/A
2.	WLAN AP	D-link	DIR-655	KA21R655B1	N/A	Unshielded,1.8m
3.	Notebook	Lenovo	G480	QDS-BRCM1050I	N/A	AC I/P: Unshielded, 1.8 m DC O/P: Shielded, 1.8 m
4.	Phone	мото	XT1952-1	XXXX	N/A	N/A

2.5 EUT Operation Test Setup

For BLE function, the engineering test program was provided and enabled to make EUT continuous transmit/receive.

For AC power line conducted emissions, the EUT was set to connect with the WLAN AP under large package sizes transmission.

2.6 Measurement Results Explanation Example

For all conducted test items:

The offset level is set in the spectrum analyzer to compensate the RF cable loss between EUT conducted output port and spectrum analyzer. With the offset compensation, the spectrum analyzer reading level is exactly the EUT RF output level.

Example:

The spectrum analyzer offset is derived from RF cable loss.

Offset = RF cable loss.

Following shows an offset computation example with cable loss 5.5 dB.

 $Offset(dB) = RF \ cable \ loss(dB) \ .$

= 5.5 (dB)

Page Number : 10 of 45 Report Issued Date : Jan. 11, 2021

Report No.: FR090815B

Report Version : Rev. 01

3 Test Result

3.1 6dB and 99% Bandwidth Measurement

3.1.1 Limit of 6dB and 99% Bandwidth

The minimum 6 dB bandwidth shall be at least 500 kHz.

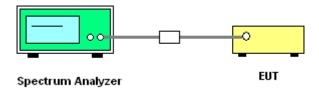
3.1.2 Measuring Instruments

The section 4.0 of List of Measuring Equipment of this test report is used for test.

3.1.3 Test Procedures

- 1. The testing follows ANSI C63.10-2013 clause 11.8
- 2. The RF output of EUT was connected to the spectrum analyzer by RF cable and attenuator. The path loss was compensated to the results for each measurement.
- 3. Set to the maximum power setting and enable the EUT transmit continuously.
- 4. Make the measurement with the spectrum analyzer's resolution bandwidth (RBW) = 100 kHz. Set the Video bandwidth (VBW) = 300 kHz. In order to make an accurate measurement. The 6 dB bandwidth must be greater than 500 kHz.
- 5. For 99% Bandwidth Measurement, the spectrum analyzer's resolution bandwidth (RBW) is set 30kHz and set the Video bandwidth (VBW) = 100kHz.
- 6. Measure and record the results in the test report.

3.1.4 Test Setup



TEL: +86-512-57900158 FAX: +86-512-57900958 FCC ID: 2AEUPBHALP031 Page Number : 11 of 45
Report Issued Date : Jan. 11, 2021
Report Version : Rev. 01

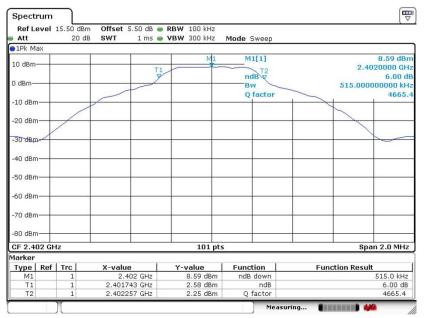
Report No.: FR090815B

3.1.5 Test Result of 6dB Bandwidth

Please refer to Appendix A.

Bluetooth v4.0 LE

6 dB Bandwidth Plot on Channel 00

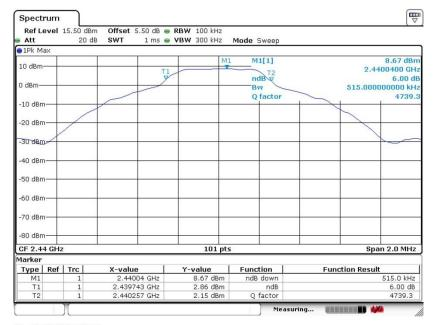


Date: 30.OCT.2020 11:49:52

TEL: +86-512-57900158 FAX: +86-512-57900958 FCC ID: 2AEUPBHALP031 Page Number : 12 of 45
Report Issued Date : Jan. 11, 2021
Report Version : Rev. 01

Report No.: FR090815B

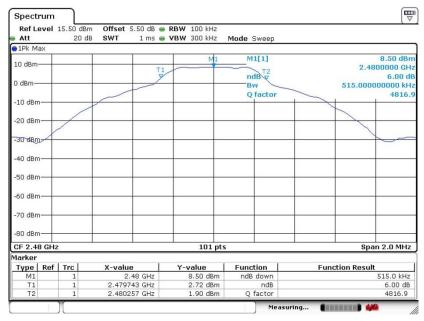
6 dB Bandwidth Plot on Channel 19



Report No.: FR090815B

Date: 30.OCT.2020 11:50:38

6 dB Bandwidth Plot on Channel 39



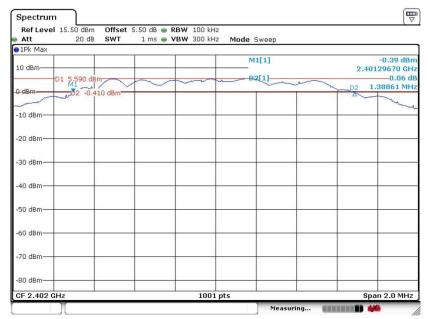
Date: 30.OCT.2020 11:51:08

Sporton International (Kunshan) Inc. Page Number : 13 of 45 TEL: +86-512-57900158 Report Issued Date: Jan. 11, 2021 FAX: +86-512-57900958 : Rev. 01 Report Version

FCC ID: 2AEUPBHALP031 Report Template No.: BU5-FR15CBT4.0 Version 2.0

Bluetooth v5.0 LE

6 dB Bandwidth Plot on Channel 00

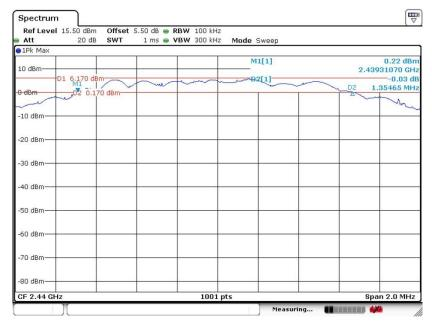


Date: 26.SEP.2020 05:52:21

TEL: +86-512-57900158 FAX: +86-512-57900958 FCC ID: 2AEUPBHALP031 Page Number : 14 of 45
Report Issued Date : Jan. 11, 2021
Report Version : Rev. 01

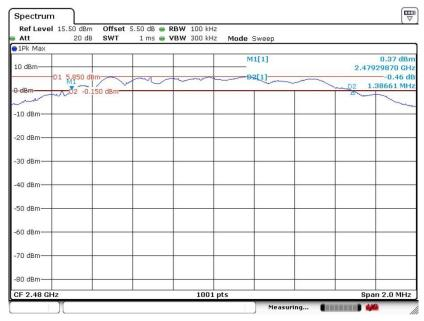
Report No.: FR090815B

6 dB Bandwidth Plot on Channel 19



Date: 26.SEP.2020 05:47:53

6 dB Bandwidth Plot on Channel 39



Date: 26.SEP.2020 05:38:48

Sporton International (Kunshan) Inc.

TEL: +86-512-57900158 FAX: +86-512-57900958 FCC ID: 2AEUPBHALP031 Page Number : 15 of 45
Report Issued Date : Jan. 11, 2021
Report Version : Rev. 01

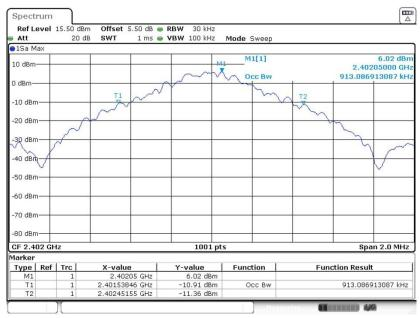
Report No.: FR090815B

3.1.6 Test Result of 99% Occupied Bandwidth

Please refer to Appendix A.

Bluetooth v4.0 LE

99% Bandwidth Plot on Channel 00



Date: 30.OCT.2020 12:19:18

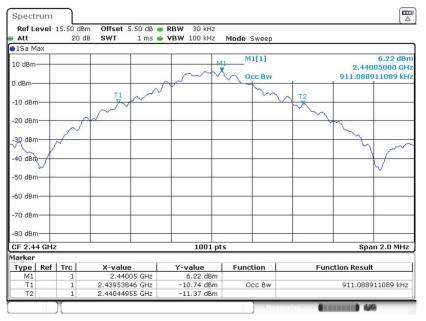
Sporton International (Kunshan) Inc.

TEL: +86-512-57900158 FAX: +86-512-57900958 FCC ID: 2AEUPBHALP031 Page Number : 16 of 45
Report Issued Date : Jan. 11, 2021
Report Version : Rev. 01

Report No.: FR090815B

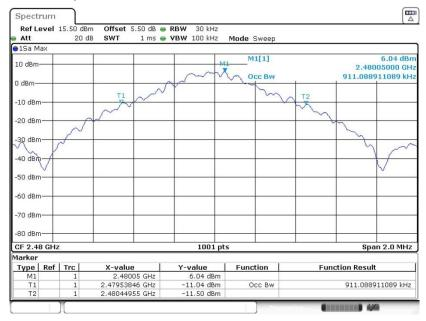
FCC RF Test Report

99% Occupied Bandwidth Plot on Channel 19



Date: 30.OCT.2020 13:26:23

99% Occupied Bandwidth Plot on Channel 39



Date: 30.OCT.2020 13:27:44

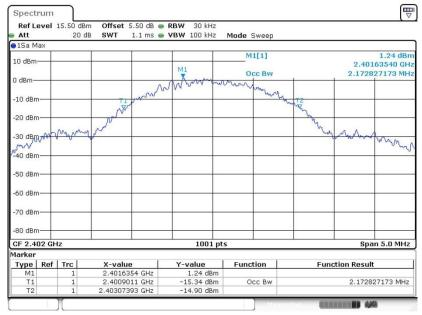
Sporton International (Kunshan) Inc.

TEL: +86-512-57900158 FAX: +86-512-57900958 FCC ID: 2AEUPBHALP031 Page Number : 17 of 45 Report Issued Date: Jan. 11, 2021 : Rev. 01 Report Version

Report No.: FR090815B

Bluetooth v5.0 LE

99% Bandwidth Plot on Channel 00



Date: 26.SEP.2020 05:55:31

TEL: +86-512-57900158 FAX: +86-512-57900958 FCC ID: 2AEUPBHALP031 Page Number : 18 of 45
Report Issued Date : Jan. 11, 2021
Report Version : Rev. 01

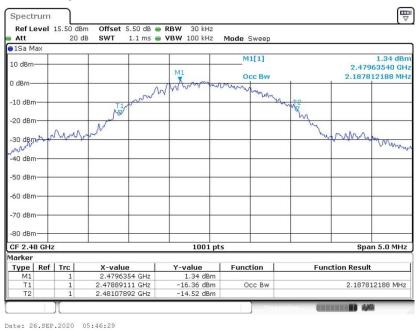
Report No.: FR090815B

99% Occupied Bandwidth Plot on Channel 19



Date: 26.SEP.2020 05:50:07

99% Occupied Bandwidth Plot on Channel 39



Note: The occupied channel bandwidth is maintained within the band of operation for all of the modulations.

Sporton International (Kunshan) Inc.

TEL: +86-512-57900158 FAX: +86-512-57900958 FCC ID: 2AEUPBHALP031 Page Number : 19 of 45
Report Issued Date : Jan. 11, 2021
Report Version : Rev. 01

Report No.: FR090815B

3.2 Output Power Measurement

3.2.1 Limit of Output Power

For systems using digital modulation in the 2400-2483.5MHz, the limit for peak output power is 30dBm. If transmitting antenna of directional gain greater than 6dBi is used, the peak output power from the intentional radiator shall be reduced below the above stated value by the amount in dB that the directional gain of the antenna exceeds 6 dBi. In case of point-to-point operation, the limit has to be reduced by 1dB for every 3dB that the directional gain of the antenna exceeds 6dBi.

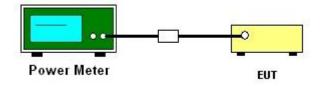
3.2.2 Measuring Instruments

The section 4.0 of List of Measuring Equipment of this test report is used for test.

3.2.3 Test Procedures

- The testing follows the Measurement Procedure of ANSI C63.10-2013 clause 11.9.1.3 PKPM1
 Peak power meter or ANSI C63.10-2013 clause 11.9.2.3.2 Method AVGPM-G method.
- 2. The RF output of EUT was connected to the power meter by RF cable and attenuator. The path loss was compensated to the results for each measurement.
- 3. Set to the maximum power setting and enable the EUT transmit continuously.
- 4. Measure the conducted output power and record the results in the test report.

3.2.4 Test Setup



3.2.5 Test Result of Peak Output Power

Please refer to Appendix A.

3.2.6 Test Result of Average Output Power (Reporting Olny)

Please refer to Appendix A.

FAX: +86-512-57900958 FCC ID: 2AEUPBHALP031 Page Number : 20 of 45
Report Issued Date : Jan. 11, 2021
Report Version : Rev. 01

Report No.: FR090815B

3.3 Power Spectral Density Measurement

3.3.1 Limit of Power Spectral Density

The peak power spectral density shall not be greater than 8dBm in any 3kHz band at any time interval of continuous transmission.

3.3.2 Measuring Instruments

The section 4.0 of List of Measuring Equipment of this test report is used for test.

3.3.3 Test Procedures

- The testing follows Measurement Procedure of ANSI C63.10-2013 clause 11.10.2 Method PKPSD.
- 2. The RF output of EUT was connected to the spectrum analyzer by RF cable and attenuator. The path loss was compensated to the results for each measurement.
- 3. Set to the maximum power setting and enable the EUT transmit continuously.
- 4. Make the measurement with the spectrum analyzer's resolution bandwidth (RBW) = 3 kHz. Video bandwidth VBW = 10 kHz In order to make an accurate measurement, set the span to 1.5 times DTS Channel Bandwidth. (6dB BW)
- 5. Detector = peak, Sweep time = auto couple, Trace mode = max hold, Allow trace to fully stabilize. Use the peak marker function to determine the maximum power level.
- 6. Measure and record the results in the test report.
- 7. The Measured power density (dBm)/ 100kHz is a reference level and used as 20dBc down limit line for Conducted Band Edges and Conducted Spurious Emission.

3.3.4 Test Setup



3.3.5 Test Result of Power Spectral Density

Please refer to Appendix A.

Sporton International (Kunshan) Inc.

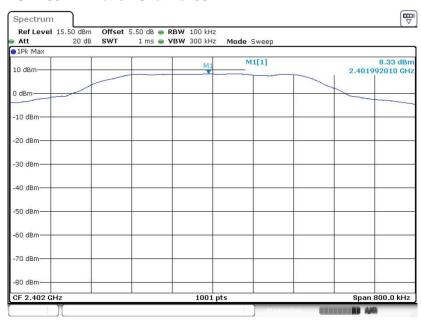
TEL: +86-512-57900158 FAX: +86-512-57900958 FCC ID: 2AEUPBHALP031 Page Number : 21 of 45
Report Issued Date : Jan. 11, 2021
Report Version : Rev. 01

Report No.: FR090815B

3.3.6 Test Result of Power Spectral Density Plots (100kHz)

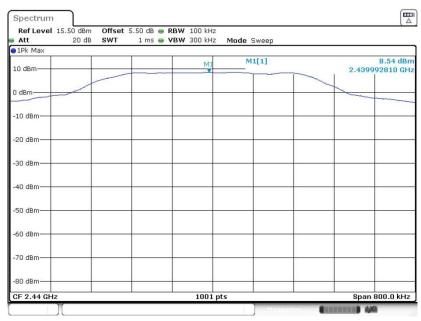
Bluetooth v4.0 LE

PSD 100kHz Plot on Channel 00



Date: 30.OCT.2020 12:16:56

PSD 100kHz Plot on Channel 19



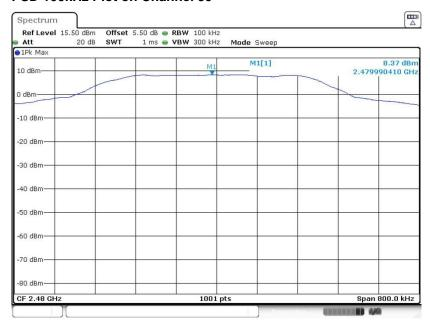
Date: 30.OCT.2020 13:25:30

Sporton International (Kunshan) Inc.

TEL: +86-512-57900158 FAX: +86-512-57900958 FCC ID: 2AEUPBHALP031 Page Number : 22 of 45
Report Issued Date : Jan. 11, 2021
Report Version : Rev. 01

Report No.: FR090815B

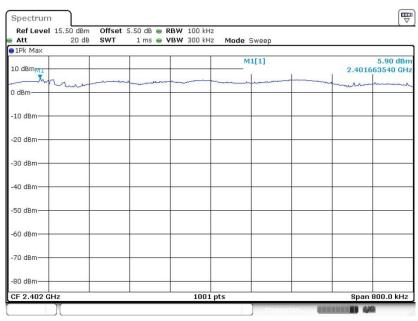
PSD 100kHz Plot on Channel 39



Date: 30.OCT.2020 13:27:05

Bluetooth v5.0 LE

PSD 100kHz Plot on Channel 00



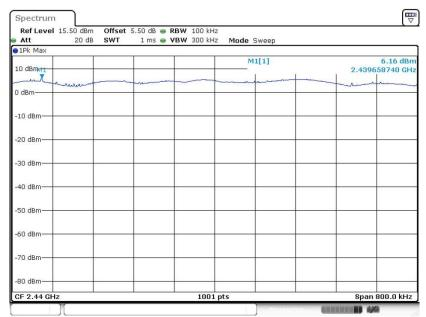
Date: 29.OCT.2020 16:49:48

Sporton International (Kunshan) Inc.

TEL: +86-512-57900158 FAX: +86-512-57900958 FCC ID: 2AEUPBHALP031 Page Number : 23 of 45
Report Issued Date : Jan. 11, 2021
Report Version : Rev. 01

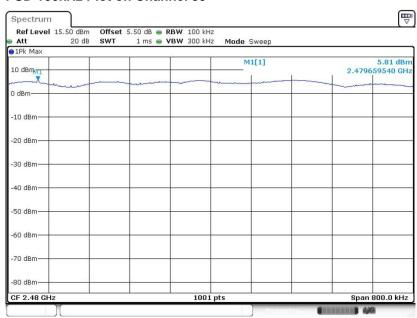
Report No.: FR090815B

PSD 100kHz Plot on Channel 19



Date: 29.OCT.2020 15:52:18

PSD 100kHz Plot on Channel 39



Date: 29.OCT.2020 15:54:22

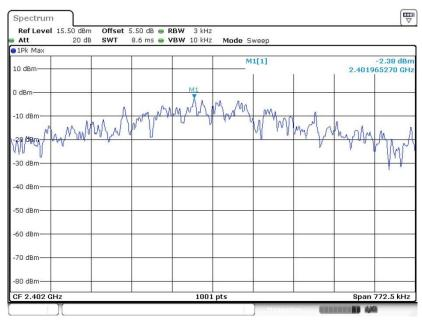
TEL: +86-512-57900158 FAX: +86-512-57900958 FCC ID: 2AEUPBHALP031 Page Number : 24 of 45
Report Issued Date : Jan. 11, 2021
Report Version : Rev. 01

Report No.: FR090815B

3.3.7 Test Result of Power Spectral Density Plots (3kHz)

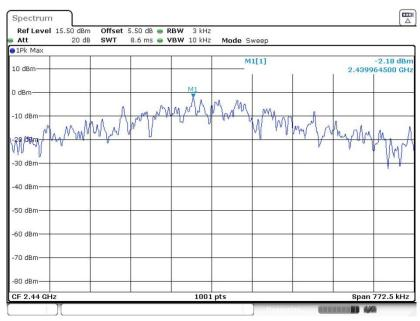
Bluetooth v4.0 LE

PSD 3kHz Plot on Channel 00



Date: 30.OCT.2020 12:16:10

PSD 3kHz Plot on Channel 19



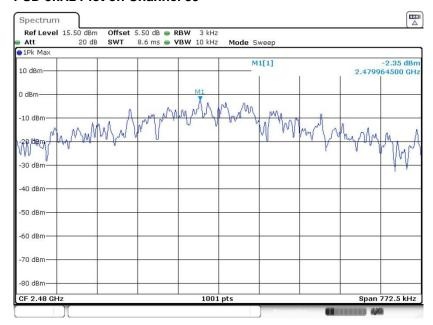
Date: 30.OCT.2020 13:25:07

Sporton International (Kunshan) Inc.

TEL: +86-512-57900158 FAX: +86-512-57900958 FCC ID: 2AEUPBHALP031 Page Number : 25 of 45
Report Issued Date : Jan. 11, 2021
Report Version : Rev. 01

Report No.: FR090815B

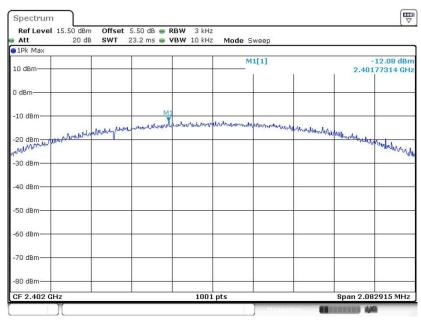
PSD 3kHz Plot on Channel 39



Date: 30.OCT.2020 13:26:53

Bluetooth v5.0 LE

PSD 3kHz Plot on Channel 00



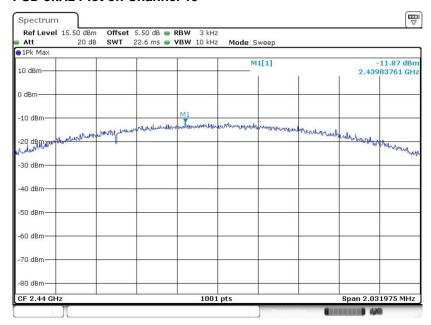
Date: 26.SEP.2020 05:52:46

Sporton International (Kunshan) Inc.

TEL: +86-512-57900158 FAX: +86-512-57900958 FCC ID: 2AEUPBHALP031 Page Number : 26 of 45
Report Issued Date : Jan. 11, 2021
Report Version : Rev. 01

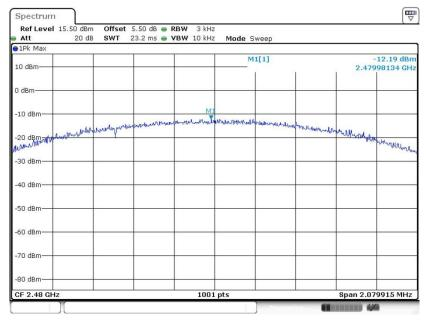
Report No.: FR090815B

PSD 3kHz Plot on Channel 19



Date: 26.SEP.2020 05:48:19

PSD 3kHz Plot on Channel 39



Date: 26.SEP.2020 05:39:18

TEL: +86-512-57900158 FAX: +86-512-57900958 FCC ID: 2AEUPBHALP031 Page Number : 27 of 45
Report Issued Date : Jan. 11, 2021
Report Version : Rev. 01

Report No.: FR090815B

3.4 Conducted Band Edges and Spurious Emission Measurement

3.4.1 Limit of Conducted Band Edges and Spurious Emission

All harmonics/spurious must be at least 20 dB down from the highest emission level within the authorized band.

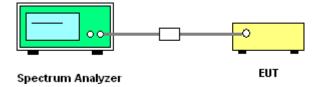
3.4.2 Measuring Instruments

The section 4.0 of List of Measuring Equipment of this test report is used for test.

3.4.3 Test Procedure

- 1. The testing follows ANSI C63.10-2013 clause 11.13
- 2. The RF output of EUT was connected to the spectrum analyzer by RF cable and attenuator. The path loss was compensated to the results for each measurement.
- 3. Set to the maximum power setting and enable the EUT transmit continuously.
- 4. Set RBW = 100 kHz, VBW=300 kHz, Peak Detector. Unwanted Emissions measured in any 100 kHz bandwidth outside of the authorized frequency band shall be attenuated by at least 20 dB relative to the maximum in-band peak PSD level in 100 kHz when maximum peak conducted output power procedure is used. If the transmitter complies with the conducted power limits based on the use of RMS averaging over a time interval, the attenuation required under this paragraph shall be 30 dB instead of 20 dB.
- 5. Measure and record the results in the test report.
- 6. The RF fundamental frequency should be excluded against the limit line in the operating frequency band.

3.4.4 Test Setup



Sporton International (Kunshan) Inc. TEL: +86-512-57900158

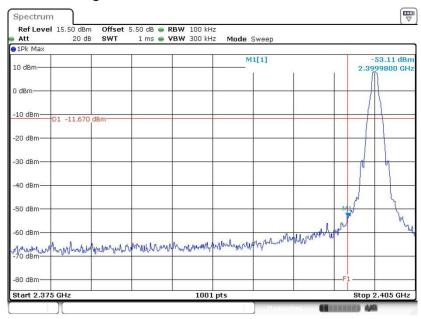
FAX: +86-512-57900958 FCC ID: 2AEUPBHALP031 Page Number : 28 of 45
Report Issued Date : Jan. 11, 2021
Report Version : Rev. 01

Report No.: FR090815B

3.4.5 Test Result of Conducted Band Edges Plots

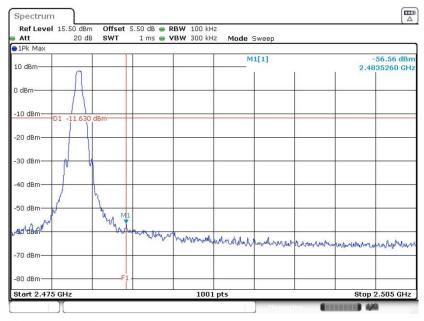
Bluetooth v4.0 LE

Low Band Edge Plot on Channel 00



Date: 30.OCT.2020 12:17:36

High Band Edge Plot on Channel 39



Date: 30.OCT.2020 13:27:15

Sporton International (Kunshan) Inc.

TEL: +86-512-57900158 FAX: +86-512-57900958 FCC ID: 2AEUPBHALP031 Page Number : 29 of 45
Report Issued Date : Jan. 11, 2021
Report Version : Rev. 01

Report No.: FR090815B

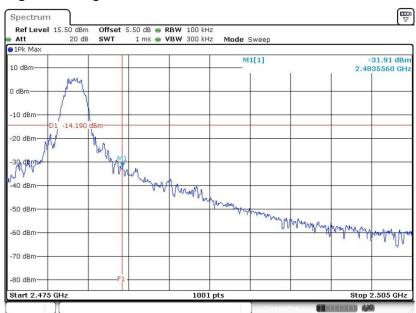
Bluetooth v5.0 LE

Low Band Edge Plot on Channel 00



Date: 29.OCT.2020 16:50:24

High Band Edge Plot on Channel 39



Date: 29.OCT.2020 15:54:40

Sporton International (Kunshan) Inc.

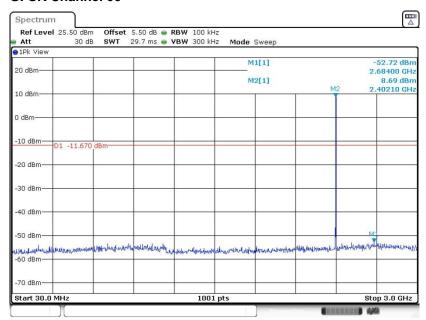
TEL: +86-512-57900158 FAX: +86-512-57900958 FCC ID: 2AEUPBHALP031 Page Number : 30 of 45
Report Issued Date : Jan. 11, 2021
Report Version : Rev. 01

Report No.: FR090815B

3.4.6 Test Result of Conducted Spurious Emission Plots

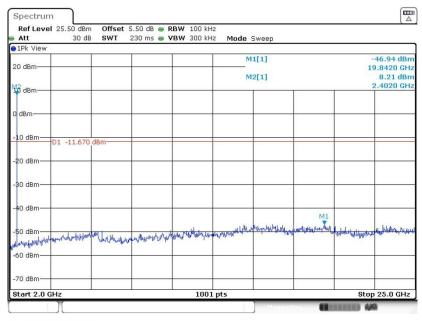
Bluetooth v4.0 LE

Conducted Spurious Emission Plot on Bluetooth LE 1Mbps GFSK Channel 00



Date: 30.OCT.2020 12:18:27

Conducted Spurious Emission Plot on Bluetooth LE 1Mbps GFSK Channel 00



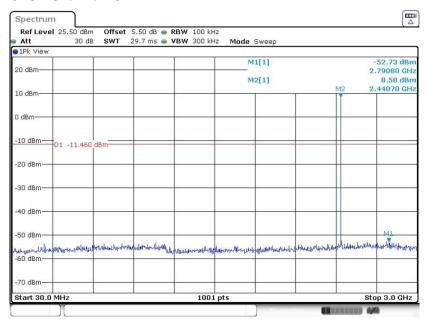
Date: 30.OCT.2020 12:18:35

Sporton International (Kunshan) Inc.

TEL: +86-512-57900158 FAX: +86-512-57900958 FCC ID: 2AEUPBHALP031 Page Number : 31 of 45
Report Issued Date : Jan. 11, 2021
Report Version : Rev. 01

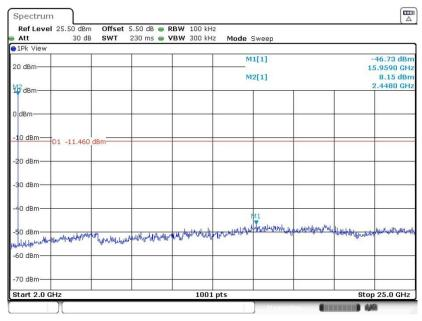
Report No.: FR090815B

Conducted Spurious Emission Plot on Bluetooth LE 1Mbps GFSK Channel 19



Date: 30.OCT.2020 13:26:04

Conducted Spurious Emission Plot on Bluetooth LE 1Mbps GFSK Channel 19



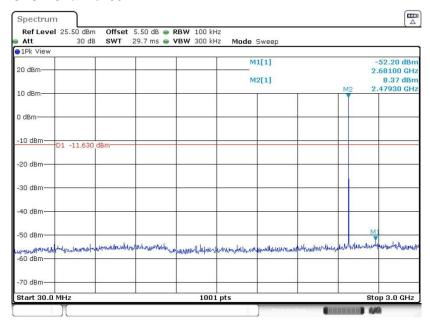
Date: 30.OCT.2020 13:26:12

Sporton International (Kunshan) Inc.

TEL: +86-512-57900158 FAX: +86-512-57900958 FCC ID: 2AEUPBHALP031 Page Number : 32 of 45
Report Issued Date : Jan. 11, 2021
Report Version : Rev. 01

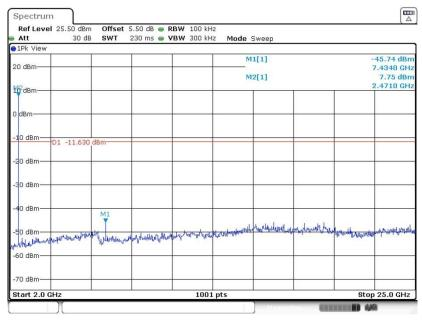
Report No.: FR090815B

Conducted Spurious Emission Plot on Bluetooth LE 1Mbps GFSK Channel 39



Date: 30.OCT.2020 13:27:26

Conducted Spurious Emission Plot on Bluetooth LE 1Mbps GFSK Channel 39



Date: 30.OCT.2020 13:27:34

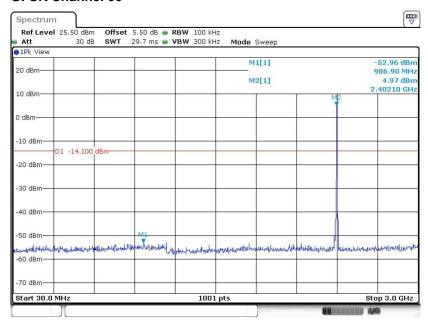
Sporton International (Kunshan) Inc.

TEL: +86-512-57900158 FAX: +86-512-57900958 FCC ID: 2AEUPBHALP031 Page Number : 33 of 45
Report Issued Date : Jan. 11, 2021
Report Version : Rev. 01

Report No.: FR090815B

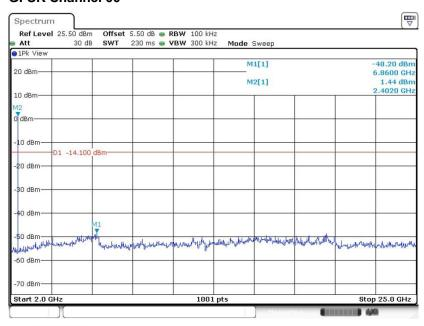
Bluetooth v5.0 LE

Conducted Spurious Emission Plot on Bluetooth LE 1Mbps GFSK Channel 00



Date: 29.OCT.2020 16:50:40

Conducted Spurious Emission Plot on Bluetooth LE 1Mbps GFSK Channel 00



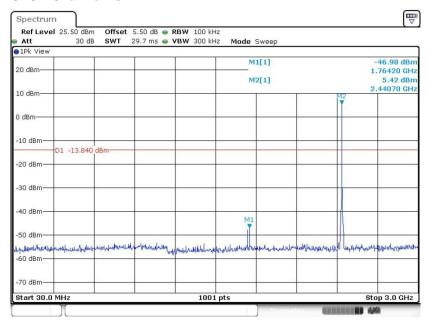
Date: 29.OCT.2020 16:50:48

Sporton International (Kunshan) Inc.

TEL: +86-512-57900158 FAX: +86-512-57900958 FCC ID: 2AEUPBHALP031 Page Number : 34 of 45
Report Issued Date : Jan. 11, 2021
Report Version : Rev. 01

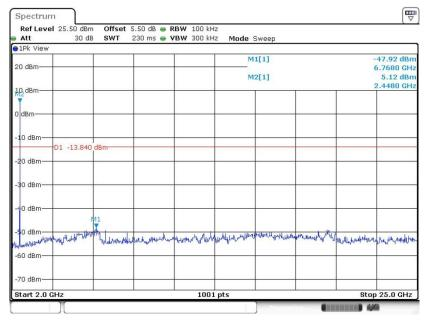
Report No.: FR090815B

Conducted Spurious Emission Plot on Bluetooth LE 1Mbps GFSK Channel 19



Date: 29.OCT.2020 15:52:32

Conducted Spurious Emission Plot on Bluetooth LE 1Mbps GFSK Channel 19



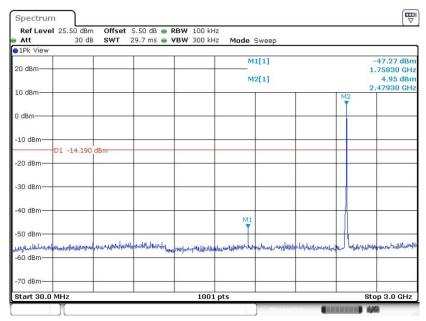
Date: 29.OCT.2020 15:52:40

Sporton International (Kunshan) Inc.

TEL: +86-512-57900158 FAX: +86-512-57900958 FCC ID: 2AEUPBHALP031 Page Number : 35 of 45
Report Issued Date : Jan. 11, 2021
Report Version : Rev. 01

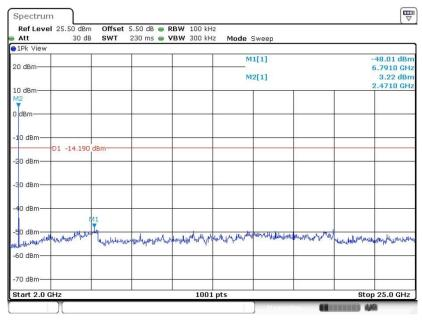
Report No.: FR090815B

Conducted Spurious Emission Plot on Bluetooth LE 1Mbps GFSK Channel 39



Date: 29.OCT.2020 15:56:39

Conducted Spurious Emission Plot on Bluetooth LE 1Mbps GFSK Channel 39



Date: 29.OCT.2020 15:56:47

Sporton International (Kunshan) Inc.

TEL: +86-512-57900158 FAX: +86-512-57900958 FCC ID: 2AEUPBHALP031 Page Number : 36 of 45
Report Issued Date : Jan. 11, 2021
Report Version : Rev. 01

Report No.: FR090815B

3.5 Radiated Band Edges and Spurious Emission Measurement

3.5.1 Limit of Radiated Band Edges and Spurious Emission

In any 100 kHz bandwidth outside the intentional radiator frequency band, all harmonics/spurious must be at least 20 dB below the highest emission level within the authorized band. If the output power of this device was measured by spectrum analyzer, the attenuation under this paragraph shall be 30 dB instead of 20 dB. In addition, radiated emissions which fall in the restricted bands must also comply with the limits as below.

Frequency	Field Strength	Measurement Distance
(MHz)	(microvolts/meter)	(meters)
0.009 - 0.490	2400/F(kHz)	300
0.490 – 1.705	24000/F(kHz)	30
1.705 – 30.0	30	30
30 – 88	100	3
88 – 216	150	3
216 - 960	200	3
Above 960	500	3

3.5.2 Measuring Instruments

The section 4.0 of List of Measuring Equipment of this test report is used for test.

Sporton International (Kunshan) Inc.

TEL: +86-512-57900158 FAX: +86-512-57900958 FCC ID: 2AEUPBHALP031 Page Number : 37 of 45
Report Issued Date : Jan. 11, 2021
Report Version : Rev. 01

Report No.: FR090815B

3.5.3 Test Procedures

- 1. The testing follows ANSI C63.10-2013 clause 11.11 & 11.12
- 2. The EUT was arranged to its worst case and then tune the antenna tower (from 1 m to 4 m) and turntable (from 0 degree to 360 degrees) to find the maximum reading. A pre-amp and a high pass filter are used for the test in order to get better signal level.

Report No.: FR090815B

- The EUT was placed on a turntable with 0.8 meter for frequency below 1GHz and 1.5 meter for frequency above 1GHz respectively above ground.
- 4. The EUT was set 3 meters from the interference receiving antenna, which was mounted on the top of a variable height antenna tower.
- 5. Corrected Reading: Antenna Factor + Cable Loss + Read Level Preamp Factor = Level
- For testing below 1GHz, if the emission level of the EUT in peak mode was 3 dB lower than the limit specified, then peak values of EUT will be reported, otherwise, the emissions will be repeated one by one using the CISPR quasi-peak method and reported.
- 7. For testing above 1GHz, the emission level of the EUT in peak mode was 20dB lower than peak limit (that means the emission level in average mode also complies with the limit in average mode), then peak values of EUT will be reported, otherwise, the emissions will be measured in average mode again and reported.
- 8. Use the following spectrum analyzer settings:
 - (1) Span shall wide enough to fully capture the emission being measured;
 - (2) Set RBW=100 kHz for f < 1 GHz; VBW ≥ RBW; Sweep = auto; Detector function = peak; Trace = max hold;
 - (3) Set RBW = 1 MHz, VBW= 3MHz for $f \ge 1$ GHz for peak measurement. For average measurement:
 - VBW = 10 Hz, when duty cycle is no less than 98 percent.
 - VBW ≥ 1/T, when duty cycle is less than 98 percent where T is the minimum transmission duration over which the transmitter is on and is transmitting at its maximum power control level for the tested mode of operation.

 Sporton International (Kunshan) Inc.
 Page Number
 : 38 of 45

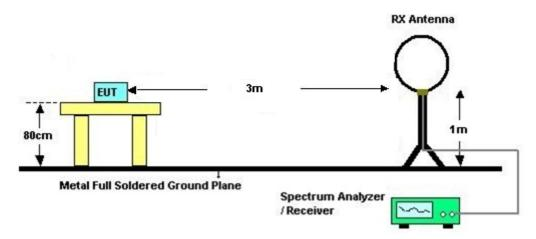
 TEL: +86-512-57900158
 Report Issued Date
 : Jan. 11, 2021

 FAX: +86-512-57900958
 Report Version
 : Rev. 01

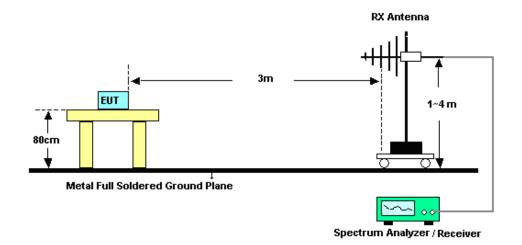
FCC ID: 2AEUPBHALP031 Report Template No.: BU5-FR15CBT4.0 Version 2.0

3.5.4 Test Setup

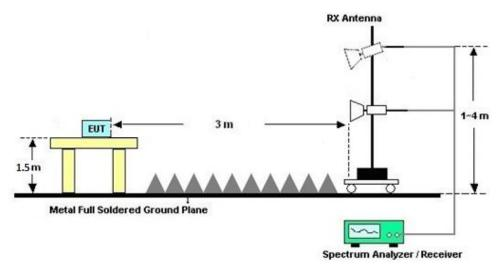
For radiated emissions below 30MHz



For radiated emissions from 30MHz to 1GHz



For radiated emissions above 1GHz



3.5.5 Test Results of Radiated Spurious Emissions (9 kHz ~ 30 MHz)

Sporton International (Kunshan) Inc. TEL: +86-512-57900158

FAX: +86-512-57900958 FCC ID: 2AEUPBHALP031 Page Number : 39 of 45 Report Issued Date : Jan. 11, 2021

Report No.: FR090815B

Report Version : Rev. 01

The low frequency, which started from 9 kHz to 30MHz, was pre-scanned and the result which was 20dB lower than the limit line was not reported.

Report No.: FR090815B

There is a comparison data of both open-field test site and semi-Anechoic chamber, and the result came out very similar.

3.5.6 Test Result of Radiated Spurious at Band Edges

Please refer to Appendix C.

3.5.7 Duty Cycle

Please refer to Appendix D.

3.5.8 Test Result of Radiated Spurious Emission (30MHz ~ 10th Harmonic or 40GHz, whichever is lower)

Please refer to Appendix C.

 Sporton International (Kunshan) Inc.
 Page Number
 : 40 of 45

 TEL: +86-512-57900158
 Report Issued Date
 : Jan. 11, 2021

 FAX: +86-512-57900958
 Report Version
 : Rev. 01

FCC ID: 2AEUPBHALP031 Report Template No.: BU5-FR15CBT4.0 Version 2.0

3.6 AC Conducted Emission Measurement

3.6.1 Limit of AC Conducted Emission

For equipment that is designed to be connected to the public utility (AC) power line, the radio frequency voltage that is conducted back onto the AC power line on any frequency or frequencies within the band 150 kHz to 30 MHz shall not exceed the limits in the following table.

Fraguency of emission (MUz)	Conducted limit (dBμV)				
Frequency of emission (MHz)	Quasi-peak	Average			
0.15-0.5	66 to 56*	56 to 46*			
0.5-5	56	46			
5-30	60	50			

^{*}Decreases with the logarithm of the frequency.

3.6.2 Measuring Instruments

The section 4.0 of List of Measuring Equipment of this test report is used for test.

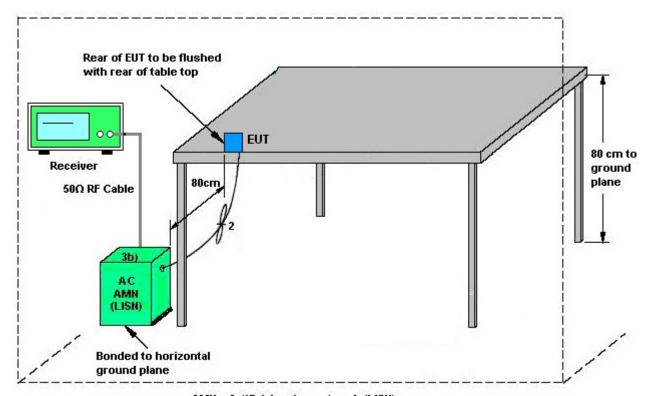
3.6.3 Test Procedures

- 1. The EUT was placed 0.4 meter from the conducting wall of the shielding room was kept at least 80 centimeters from any other grounded conducting surface.
- 2. Connect EUT to the power mains through a line impedance stabilization network (LISN).
- 3. All the support units are connecting to the other LISN.
- 4. The LISN provides 50 ohm coupling impedance for the measuring instrument.
- 5. The FCC states that a 50 ohm, 50 microhenry LISN should be used.
- 6. Both sides of AC line were checked for maximum conducted interference.
- 7. The frequency range from 150 kHz to 30 MHz was searched.
- 8. Set the test-receiver system to Peak Detect Function and specified bandwidth (IF Bandwidth = 9kHz) with Maximum Hold Mode. Then measurement is also conducted by Average Detector and Quasi-Peak Detector Function respectively.

TEL: +86-512-57900158 FAX: +86-512-57900958 FCC ID: 2AEUPBHALP031 Page Number : 41 of 45
Report Issued Date : Jan. 11, 2021
Report Version : Rev. 01

Report No.: FR090815B

3.6.4 Test Setup



AMN = Artificial mains network (LISN)

AE = Associated equipment

EUT = Equipment under test

ISN = Impedance stabilization network

3.6.5 Test Result of AC Conducted Emission

Please refer to Appendix B.

TEL: +86-512-57900158 FAX: +86-512-57900958 FCC ID: 2AEUPBHALP031 Page Number : 42 of 45
Report Issued Date : Jan. 11, 2021
Report Version : Rev. 01

Report No.: FR090815B

3.7 Antenna Requirements

3.7.1 Standard Applicable

If directional gain of transmitting antennas is greater than 6dBi, the power shall be reduced by the same level in dB comparing to gain minus 6dBi. The use of a permanently attached antenna or of an antenna that uses a unique coupling to the intentional radiator shall be considered sufficient to comply with the rule.

3.7.2 Antenna Anti-Replacement Construction

An embedded-in antenna design is used.

3.7.3 Antenna Gain

The antenna peak gain of EUT is less than 6 dBi. Therefore, it is not necessary to reduce maximum peak output power limit.

Sporton International (Kunshan) Inc.

TEL: +86-512-57900158 FAX: +86-512-57900958 FCC ID: 2AEUPBHALP031 Page Number : 43 of 45
Report Issued Date : Jan. 11, 2021
Report Version : Rev. 01

Report No.: FR090815B

4 List of Measuring Equipment

Instrument	Manufacturer	Model No.	Serial No.	Characteristics	Calibration Date	Test Date	Due Date	Remark
Spectrum Analyzer	R&S	FSV40	101040	10Hz~40GHz	Nov. 02, 2019	Sep. 26, 2020~ Oct. 30, 2020	Nov. 01, 2020	Conducted (TH01-KS)
Pulse Power Senor	Anritsu	MA2411B	0917070	300MHz~40GH z	Jan. 15, 2020	Sep. 26, 2020~ Oct. 30, 2020	Jan. 14, 2021	Conducted (TH01-KS)
Power Meter	Anritsu	ML2495A	1005002	50MHz Bandwidth	Jan. 08, 2020	Sep. 26, 2020~ Oct. 30, 2020	Jan. 07, 2021	Conducted (TH01-KS)
EMI Test Receiver	Keysight	N9038A	MY564000 04	3Hz~8.5GHz;M ax 30dBm	Oct. 18, 2019	Sep. 28, 2020	Oct. 17, 2020	Radiation (03CH06-KS)
EXA Spectrum Analyzer	Keysight	N9010A	MY551502 08	10Hz-44GHz	Apr. 14, 2020	Sep. 28, 2020	Apr. 13, 2021	Radiation (03CH06-KS)
Loop Antenna	R&S	HFH2-Z2	100321	9kHz~30MHz	Nov. 10, 2019	Sep. 28, 2020	Nov. 09, 2020	Radiation (03CH06-KS)
Bilog Antenna	TeseQ	CBL6111D	49921	30MHz-1GHz	May 29, 2020	Sep. 28, 2020	May 28, 2021	Radiation (03CH06-KS)
Double Ridge Horn Antenna	ETS-Lindgren	3117	00218652	1GHz~18GHz	Apr. 27, 2020	Sep. 28, 2020	Apr. 26, 2021	Radiation (03CH06-KS)
SHF-EHF Horn	Com-power	AH-840	101115	18GHz~40GHz	Nov. 10, 2019	Sep. 28, 2020	Nov. 09, 2020	Radiation (03CH06-KS)
Amplifier	SONOMA	310N	187289	9KHz ~1GHZ	Apr. 14, 2020	Sep. 28, 2020	Apr. 13, 2021	Radiation (03CH06-KS)
Amplifier	MITEQ	EM18G40GG A	060728	18~40GHz	Jan. 08, 2020	Sep. 28, 2020	Jan. 07, 2021	Radiation (03CH06-KS)
high gain Amplifier	MITEQ	AMF-7D-0010 1800-30-10P	2025788	1Ghz-18Ghz	Jan. 02, 2020	Sep. 28, 2020	Jan. 03, 2021	Radiation (03CH06-KS)
Amplifier	Keysight	83017A	MY532702 03	500MHz~26.5G Hz	Apr. 15, 2020	Sep. 28, 2020	Apr. 14, 2021	Radiation (03CH06-KS)
AC Power Source	Chroma	61601	F1040900 04	N/A	NCR	Sep. 28, 2020	NCR	Radiation (03CH06-KS)
Turn Table	ChamPro	EM 1000-T	060762-T	0~360 degree	NCR	Sep. 28, 2020	NCR	Radiation (03CH06-KS)
Antenna Mast	ChamPro	EM 1000-A	060762-A	1 m~4 m	NCR	Sep. 28, 2020	NCR	Radiation (03CH06-KS)
EMI Receiver	R&S	ESCI7	100768	9kHz~7GHz;	Apr. 14, 2020	Nov. 02, 2020	Apr. 13, 2021	Conduction (CO01-KS)
AC LISN (for auxiliary equipment)	MessTec	AN3016	060103	9kHz~30MHz	Oct. 17, 2020	Nov. 02, 2020	Oct. 16, 2021	Conduction (CO01-KS)
AC LISN	MessTec	AN3016	060105	9kHz~30MHz	Oct. 28, 2020	Nov. 02, 2020	Oct. 27, 2021	Conduction (CO01-KS)
AC Power Source	Chroma	61602	ABP00000 0811	AC 0V~300V, 45Hz~1000Hz	Oct. 17, 2020	Nov. 02, 2020	Oct. 16, 2021	Conduction (CO01-KS)

NCR: No Calibration Required

Sporton International (Kunshan) Inc.

TEL: +86-512-57900158 FAX: +86-512-57900958 FCC ID: 2AEUPBHALP031 Page Number : 44 of 45
Report Issued Date : Jan. 11, 2021
Report Version : Rev. 01

Report No.: FR090815B

5 Uncertainty of Evaluation

The measurement uncertainties shown below were calculated in accordance with the requirements of ANSI 63.10-2013. All the measurement uncertainty value were shown with a coverage K=2 to indicate 95% level of confidence. The measurement data show herein meets or exceeds the CISPR measurement uncertainty values specified in CISPR 16-4-2 and can be compared directly to specified limit to determine compliance.

<u>Uncertainty of Conducted Emission Measurement (150 kHz ~ 30 MHz)</u>

Measuring Uncertainty for a Level of Confidence	2.94dB
of 95% (U = 2Uc(y))	2.3445

Uncertainty of Radiated Emission Measurement (30 MHz ~ 1000 MHz)

Manager and the sector of the	
Measuring Uncertainty for a Level of Confidence	5.0dB
of 95% (U = 2Uc(y))	5.0db

Uncertainty of Radiated Emission Measurement (1000 MHz ~ 18000 MHz)

Measuring Uncertainty for a Level of Confidence	5.0dB
of 95% (U = 2Uc(y))	5.Vab

Uncertainty of Radiated Emission Measurement (18000 MHz ~ 40000 MHz)

Measuring Uncertainty for a Level of Confidence	5.0dB
of 95% (U = 2Uc(y))	3.VUB

Sporton International (Kunshan) Inc.

TEL: +86-512-57900158 FAX: +86-512-57900958 FCC ID: 2AEUPBHALP031 Page Number : 45 of 45
Report Issued Date : Jan. 11, 2021
Report Version : Rev. 01

Report No.: FR090815B

Appendix A. Conducted Test Results

Sporton International (Kunshan) Inc.

TEL: +86-512-57900158 FAX: +86-512-57900958 FCC ID: 2AEUPBHALP031 Page Number : A1 of A1
Report Issued Date : Jan. 11, 2021
Report Version : Rev. 01

Report Number : FR090815B

Bluetooth v4.0 Low Energy

Test Engineer:	Rise liu	Temperature:	21~24	°C
Test Date:	2020/9/26~2020/10/30	Relative Humidity:	45~51	%

TEST RESULTS DATA 6dB and 99% Occupied Bandwidth

Mod.	Data Rate	NTX	CH.	Freq. (MHz)	99% Occupied BW (MHz)	6dB BW (MHz)	6dB BW Limit (MHz)	Pass/Fail
BLE	1Mbps	1	0	2402	0.91	0.52	0.50	Pass
BLE	1Mbps	1	19	2440	0.91	0.52	0.50	Pass
BLE	1Mbps	1	39	2480	0.91	0.52	0.50	Pass

TEST RESULTS DATA

Peak Power Table

Mod.	Data Rate	NTX	CH.	Freq. (MHz)	Peak Conducted Power (dBm)	Conducted Power Limit (dBm)	DG (dBi)	EIRP Power (dBm)	EIRP Power Limit (dBm)	Pass /Fail
BLE	1Mbps	1	0	2402	9.24	30.00	1.75	10.99	36.00	Pass
BLE	1Mbps	1	19	2440	9.51	30.00	1.75	11.26	36.00	Pass
BLE	1Mbps	1	39	2480	9.45	30.00	1.75	11.20	36.00	Pass

TEST RESULTS DATA

Average Power Table

(Reporting Only)

Mod.	Data Rate	N TX	CH.	Freq. (MHz)	Duty Factor (dB)	Average Conducted Power (dBm)
BLE	1Mbps	1	0	2402	0.00	9.08
BLE	1Mbps	1	19	2440	0.00	9.37
BLE	1Mbps	1	39	2480	0.00	9.30

TEST RESULTS DATA

Peak Power Density

Mod.	Data Rate	NTX	CH.	Freq. (MHz)	Peak PSD (dBm /100kHz)	Peak PSD (dBm /3kHz)	DG (dBi)	Peak PSD Limit (dBm /3kHz)	Pass/Fail
BLE	1Mbps	1	0	2402	8.33	-2.38	1.75	8.00	Pass
BLE	1Mbps	1	19	2440	8.54	-2.18	1.75	8.00	Pass
BLE	1Mbps	1	39	2480	8.37	-2.35	1.75	8.00	Pass

Note: PSD (dBm/ 100kHz) is a reference level used for Conducted Band Edges and Conducted Spurious Emission 20dBc limit.

Report Number : FR090815B

Bluetooth v5.0 Low Energy

Test Engineer:	Rise liu	Temperature:	21~24	°C
Test Date:	2020/9/26~2020/10/30	Relative Humidity:	45~51	%

TEST RESULTS DATA 6dB and 99% Occupied Bandwidth

Mod.	Data Rate	NTX	CH.	Freq. (MHz)	99% Occupied BW (MHz)	6dB BW (MHz)	6dB BW Limit (MHz)	Pass/Fail
BLE	2Mbps	1	0	2402	2.17	1.39	0.50	Pass
BLE	2Mbps	1	19	2440	2.15	1.35	0.50	Pass
BLE	2Mbps	1	39	2480	2.19	1.39	0.50	Pass

TEST RESULTS DATA

Peak Power Table

Mod.	Data Rate	NTX	CH.	Freq. (MHz)	Peak Conducted Power (dBm)	Conducted Power Limit (dBm)	DG (dBi)	EIRP Power (dBm)	EIRP Power Limit (dBm)	Pass /Fail
BLE	2Mbps	1	0	2402	9.65	30.00	1.75	11.40	36.00	Pass
BLE	2Mbps	1	19	2440	9.58	30.00	1.75	11.33	36.00	Pass
BLE	2Mbps	1	39	2480	9.77	30.00	1.75	11.52	36.00	Pass

TEST RESULTS DATA

Average Power Table

(Reporting Only)

Mod.	Data Rate	N⊤x	CH.	Freq. (MHz)	Duty Factor (dB)	Average Conducted Power (dBm)
BLE	2Mbps	1	0	2402	2.34	9.24
BLE	2Mbps	1	19	2440	2.34	9.18
BLE	2Mbps	1	39	2480	2.34	9.42

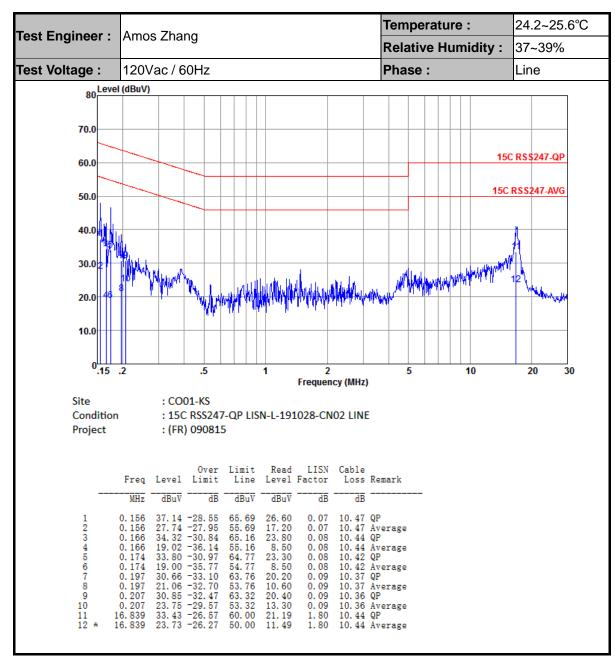
TEST RESULTS DATA

Peak Power Density

Mod.	Data Rate	NTX	CH.	Freq. (MHz)	Peak PSD (dBm /100kHz)	Peak PSD (dBm /3kHz)	DG (dBi)	Peak PSD Limit (dBm /3kHz)	Pass/Fail
BLE	2Mbps	1	0	2402	5.90	-12.08	1.75	8.00	Pass
BLE	2Mbps	1	19	2440	6.16	-11.87	1.75	8.00	Pass
BLE	2Mbps	1	39	2480	5.81	-12.19	1.75	8.00	Pass

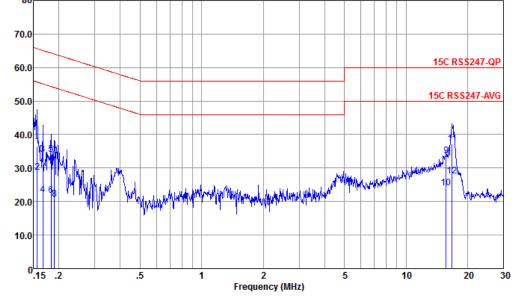
Note: PSD (dBm/ 100kHz) is a reference level used for Conducted Band Edges and Conducted Spurious Emission 20dBc limit.

Appendix B. AC Conducted Emission Test Results



TEL: +86-512-57900158 FAX: +86-512-57900958 FCC ID: 2AEUPBHALP031 Page Number : B1 of B2
Report Issued Date : Jan. 11, 2021
Report Version : Rev. 01

Report No.: FR090815B



Page Number

Report Version

: B2 of B2

: Rev. 01

Report Issued Date: Jan. 11, 2021

Site : CO01-KS

Condition : 15C RSS247-QP LISN-N-191028-CN02 NEUTRAL

Project : (FR) 090815

	Freq	Level	Over Limit	Limit Line	Read Level	LISN Factor	Cable Loss	Remark
	MHz	dBuV	dB	dBuV	dBuV	dB	dB	
1 2 3	0. 156 0. 156 0. 167	28.82	-29. 13 -26. 83 -30. 93	65. 65 55. 65 65. 12	25. 91 18. 21 23. 59	0. 15 0. 15 0. 16	10. 46 10. 46 10. 44	Average
2 3 4 5 6 7	0. 167 0. 183	22. 09 34. 06	-33. 03 -30. 27	55. 12 64. 33	11. 49 23. 50	0. 16 0. 16	10. 44 10. 40	Average QP
6 7 8 9	0. 183 0. 190 0. 190	33.65	-32. 57 -30. 37 -33. 27	54. 33 64. 02 54. 02	11. 20 23. 11 10. 21	0. 16 0. 16 0. 16	10.38	Average QP Average
9 10 11 12 *	15. 718 15. 718 16. 839 16. 839	24. 07 37. 31	-26. 33 -25. 93 -22. 69 -22. 39	60.00 50.00 60.00 50.00	21. 20 11. 60 24. 59 14. 89	2. 06 2. 06 2. 28 2. 28	10.44	Average

Note:

- 1. Level($dB\mu V$) = Read Level($dB\mu V$) + LISN Factor(dB) + Cable Loss(dB)
- 2. Over Limit(dB) = Level(dB μ V) Limit Line(dB μ V)

Appendix C. Radiated Spurious Emission

Bluetooth v4.0 LE

2.4GHz 2400~2483.5MHz

BLE (Band Edge @ 3m)

BLE	Note	Frequency	Level	Over	Limit	Read	Antenna	Path	Preamp	Ant	Table	Peak	Pol.
				Limit	Line	Level	Factor	Loss	Factor	Pos	Pos	Avg.	
		(MHz)	(dBµV/m)	(dB)	(dBµV/m)	(dBµV)	(dB/m)	(dB)	(dB)	(cm)	(deg)	(P/A)	(H/V)
		2375.91	54.18	-19.82	74	48.68	32.1	7.4	34	300	105	Р	Н
		2387.22	43.24	-10.76	54	37.6	32.2	7.43	33.99	300	105	Α	Н
DI E	*	2402	102.69	-	-	97.04	32.2	7.43	33.98	300	105	Р	Н
BLE CH 00	*	2402	102.34	-	-	96.69	32.2	7.43	33.98	300	105	Α	Н
2402MHz		2331.58	54.29	-19.71	74	49.2	31.8	7.31	34.02	118	346	Р	V
2402WH12		2385.79	43.16	-10.84	54	37.52	32.2	7.43	33.99	118	346	Α	V
	*	2402	97.58	-	-	91.93	32.2	7.43	33.98	118	346	Р	V
	*	2402	97.25	-	-	91.6	32.2	7.43	33.98	118	346	Α	V
		2492.62	54.92	-19.08	74	49.32	31.94	7.59	33.93	313	128	Р	Н
		2483.5	44.86	-9.14	54	39.25	31.99	7.56	33.94	313	128	Α	Н
DI E	*	2480	100.37	-	-	94.76	31.99	7.56	33.94	313	128	Р	Н
BLE CH 39	*	2480	100.05	-	-	94.44	31.99	7.56	33.94	313	128	Α	Н
2480MHz		2487.88	54.48	-19.52	74	48.88	31.94	7.59	33.93	147	347	Р	V
2400WH12		2483.5	43.85	-10.15	54	38.24	31.99	7.56	33.94	147	347	Α	V
	*	2480	96.22	-	-	90.61	31.99	7.56	33.94	147	347	Р	V
	*	2480	95.87	-	ı	90.26	31.99	7.56	33.94	147	347	Α	V
Remark		o other spurio I results are F		st Peak	and Averag	je limit lin	e.						

Sporton International (Kunshan) Inc.

TEL: +86-512-57900158 FAX: +86-512-57900958 FCC ID: 2AEUPBHALP031 Page Number : C1 of C8
Report Issued Date : Jan. 11, 2021
Report Version : Rev. 01

2.4GHz 2400~2483.5MHz

BLE (Harmonic @ 3m)

BLE	Note	Frequency	Level	Over	Limit	Read	Antenna	Path	Preamp	Ant	Table	Peak	Pol.
		(MHz)	(dBµV/m)	Limit (dB)	Line (dBµV/m)	Level (dBµV)	Factor (dB/m)	Loss (dB)	Factor (dB)	Pos (cm)		Avg. (P/A)	(H/V)
BLE		4806	43.32	-30.68	74	60.09	35.16	10.65	62.58	300	0	Р	Н
CH 00 2402MHz		4806	45.72	-28.28	74	62.49	35.16	10.65	62.58	300	360	Р	V
		4878	42.82	-31.18	74	59.1	35.17	10.75	62.2	300	0	Р	Н
BLE		7320	43.77	-30.23	74	55.69	36.87	13.35	62.14	300	0	Р	Н
CH 19 2440MHz		4878	46.28	-27.72	74	62.56	35.17	10.75	62.2	300	360	Р	٧
2440WII 12		7320	43.96	-30.04	74	55.88	36.87	13.35	62.14	300	360	Р	٧
D. F.		4962	41.56	-32.44	74	57.53	35.19	10.87	62.03	100	360	Р	Н
BLE CH 39		7440	43.91	-30.09	74	55.68	36.89	13.45	62.11	100	360	Р	Н
2480MHz		4962	41.42	-32.58	74	57.39	35.19	10.87	62.03	100	360	Р	٧
2400101112		7440	43.59	-30.41	74	55.36	36.89	13.45	62.11	100	360	Р	٧

Remark

Sporton International (Kunshan) Inc.

TEL: +86-512-57900158 FAX: +86-512-57900958 FCC ID: 2AEUPBHALP031 Page Number : C2 of C8
Report Issued Date : Jan. 11, 2021
Report Version : Rev. 01

^{1.} No other spurious found.

^{2.} All results are PASS against Peak and Average limit line.

Emission below 1GHz 2.4GHz BLE (LF)

	Note	Frequency	Level	Over	Limit	Read	Antenna	Path	Preamp	Ant	Table	Peak	Pol.
				Limit	Line	Level	Factor	Loss	Factor	Pos	Pos	Avg.	
		(MHz)	(dBµV/m)	(dB)	(dBµV/m)	(dBµV)	(dB/m)	(dB)	(dB)	(cm)	(deg)	(P/A)	(H/V)
		83.35	30.21	-9.79	40	53.26	14.6	1.25	38.9	200	360	Р	Н
		151.25	23.73	-19.77	43.5	43.13	17.48	1.81	38.69	-	-	Р	Н
		181.32	26.02	-17.48	43.5	45.66	16.75	2	38.39	-	-	Р	Н
		269.59	33.34	-12.66	46	49.26	19.71	2.46	38.09	-	-	Р	Τ
0.4011		359.8	26.23	-19.77	46	39.18	21.65	2.85	37.45	-	-	Р	Τ
2.4GHz		460.68	24.07	-21.93	46	33.98	23.79	3.24	36.94	-	-	Р	Τ
BLE -		47.46	36.69	-3.31	40	58.48	16.15	0.76	38.7	100	360	Р	V
LI		80.44	33.06	-6.94	40	56.74	14	1.22	38.9	-	-	Р	V
		139.61	22.86	-20.64	43.5	42.21	17.63	1.74	38.72	-	-	Р	/
		191.99	21.63	-21.87	43.5	41.35	16.49	2.07	38.28	-	-	Р	٧
		265.71	31.98	-14.02	46	48.07	19.65	2.45	38.19	-	-	Р	٧
		298.69	24.72	-21.28	46	39.26	20.18	2.61	37.33	-	-	Р	V

Remark

TEL: +86-512-57900158 FAX: +86-512-57900958 FCC ID: 2AEUPBHALP031 Page Number : C3 of C8
Report Issued Date : Jan. 11, 2021
Report Version : Rev. 01

^{1.} No other spurious found.

^{2.} All results are PASS against limit line.

Bluetooth v5.0 LE

2.4GHz 2400~2483.5MHz

BLE (Band Edge @ 3m)

BLE	Note	Frequency	Level	Over	Limit	Read	Antenna	Path	Preamp	Ant	Table	Peak	Pol.
				Limit	Line	Level	Factor	Loss	Factor	Pos	Pos	Avg.	
		(MHz)	(dBµV/m)	(dB)	(dBµV/m)	(dBµV)	(dB/m)	(dB)	(dB)	(cm)	(deg)	(P/A)	(H/V)
		2372.14	54.61	-19.39	74	49.11	32.1	7.4	34	300	115	Р	Н
		2383.58	43.95	-10.05	54	38.44	32.1	7.4	33.99	300	115	Α	Н
D. F.	*	2402	95.82	-	-	90.17	32.2	7.43	33.98	300	115	Р	Н
BLE CH 00	*	2402	94.19	-	-	88.54	32.2	7.43	33.98	300	115	Α	Н
2402MHz		2372.66	54.26	-19.74	74	48.76	32.1	7.4	34	136	326	Р	٧
2402111112		2383.71	43.9	-10.1	54	38.39	32.1	7.4	33.99	136	326	Α	٧
	*	2402	91.52	-	-	85.87	32.2	7.43	33.98	136	326	Р	٧
	*	2402	89.9	-	-	84.25	32.2	7.43	33.98	136	326	Α	٧
		2492.8	53.96	-20.04	74	48.36	31.94	7.59	33.93	311	128	Р	Н
		2483.5	45.79	-8.21	54	40.18	31.99	7.56	33.94	311	128	Α	Н
	*	2480	93.98	-	-	88.37	31.99	7.56	33.94	311	128	Р	Н
BLE	*	2480	92.47	-	-	86.86	31.99	7.56	33.94	311	128	Α	Н
CH 39 2480MHz		2485.9	54.34	-19.66	74	48.73	31.99	7.56	33.94	147	307	Р	٧
240UNIF12		2483.5	44.85	-9.15	54	39.24	31.99	7.56	33.94	147	307	Α	V
	*	2480	91.27	-	-	85.66	31.99	7.56	33.94	147	307	Р	V
	*	2480	89.74	-	-	84.13	31.99	7.56	33.94	147	307	Α	V

Remark

1. No other spurious found.

2. All results are PASS against Peak and Average limit line.

Sporton International (Kunshan) Inc.

TEL: +86-512-57900158 FAX: +86-512-57900958 FCC ID: 2AEUPBHALP031 Page Number : C4 of C8
Report Issued Date : Jan. 11, 2021
Report Version : Rev. 01

2.4GHz 2400~2483.5MHz

BLE (Harmonic @ 3m)

BLE	Note	Frequency	Level	Over	Limit	Read	Antenna	Path	Preamp	Ant	Table	Peak	Pol.
		(MHz)	(dBµV/m)	Limit (dB)	Line (dBµV/m)	Level (dBµV)	Factor (dB/m)	Loss (dB)	Factor (dB)	Pos (cm)	Pos (deg)	Avg. (P/A)	1
BLE		4806	40.89	-33.11	74	57.66	35.16	10.65	62.58	100	360	Р	Н
CH 00 2402MHz		4806	41.32	-32.68	74	58.09	35.16	10.65	62.58	100	360	Р	V
D. F.		4878	42.33	-31.67	74	58.61	35.17	10.75	62.2	100	0	Р	Η
BLE		7320	43.04	-30.96	74	54.96	36.87	13.35	62.14	100	0	Р	Н
CH 19 2440MHz		4878	41.94	-32.06	74	58.22	35.17	10.75	62.2	100	360	Р	٧
2440WIF12		7320	42.83	-31.17	74	54.75	36.87	13.35	62.14	100	360	Р	٧
		4962	42.43	-31.57	74	58.4	35.19	10.87	62.03	100	360	Р	Н
BLE		7440	44.07	-29.93	74	55.84	36.89	13.45	62.11	100	360	Р	Н
CH 39 2480MHz		4962	41.52	-32.48	74	57.49	35.19	10.87	62.03	100	360	Р	٧
240UNITI2		7440	44	-30	74	55.77	36.89	13.45	62.11	100	360	Р	V

Remark

TEL: +86-512-57900158 FAX: +86-512-57900958 FCC ID: 2AEUPBHALP031 Page Number : C5 of C8
Report Issued Date : Jan. 11, 2021

Report No.: FR090815B

Report Version : Rev. 01

^{1.} No other spurious found.

^{2.} All results are PASS against Peak and Average limit line.

Emission below 1GHz 2.4GHz BLE (LF)

BLE	Note	Frequency	Level	Over	Limit	Read	Antenna	Path	Preamp	Ant	Table	Peak	Pol.
				Limit	Line	Level	Factor	Loss	Factor	Pos	Pos	Avg.	
		(MHz)	(dBµV/m)	(dB)	$(dB\mu V/m)$	(dBµV)	(dB/m)	(dB)	(dB)	(cm)	(deg)	(P/A)	(H/V)
		48.43	27.16	-12.84	40	49.28	15.77	0.78	38.67	-	-	Р	Н
		83.35	30.21	-9.79	40	53.26	14.6	1.25	38.9	200	360	Р	Н
		151.25	22.73	-20.77	43.5	42.13	17.48	1.81	38.69	-	-	Р	Н
		181.32	25.02	-18.48	43.5	44.66	16.75	2	38.39	-	-	Р	Н
0.4011		269.59	33.34	-12.66	46	49.26	19.71	2.46	38.09	-	-	Р	Н
2.4GHz		359.8	26.23	-19.77	46	39.18	21.65	2.85	37.45	-	-	Р	Н
BLE LF		45.8	35.14	-4.86	40	56.26	16.92	0.73	38.77	100	217	Р	٧
		79.47	31.86	-8.14	40	55.61	13.93	1.2	38.88	-	-	Р	٧
		137.67	20.89	-22.61	43.5	40.23	17.65	1.73	38.72	-	-	Р	٧
		204.6	21.36	-22.14	43.5	40.86	16.6	2.14	38.24	-	-	Р	٧
		253.1	28.19	-17.81	46	44.87	19.45	2.39	38.52	-	-	Р	٧
		266.68	29.09	-16.91	46	45.14	19.67	2.45	38.17	-	-	Р	٧
		1		1		1	1		ı	I	I	1	

Remark

TEL: +86-512-57900158 FAX: +86-512-57900958 FCC ID: 2AEUPBHALP031 Page Number : C6 of C8
Report Issued Date : Jan. 11, 2021
Report Version : Rev. 01

^{1.} No other spurious found.

^{2.} All results are PASS against limit line.

Note symbol

*	Fundamental Frequency which can be ignored. However, the level of any				
	unwanted emissions shall not exceed the level of the fundamental frequency.				
!	Test result is over limit line.				
P/A	Peak or Average				
H/V	Horizontal or Vertical				

Sporton International (Kunshan) Inc.

TEL: +86-512-57900158 FAX: +86-512-57900958 FCC ID: 2AEUPBHALP031 Page Number : C7 of C8
Report Issued Date : Jan. 11, 2021
Report Version : Rev. 01

A calculation example for radiated spurious emission is shown as below:

BLE	Note	Frequency	Level	Over	Limit	Read	Antenna	Path	Preamp	Ant	Table	Peak	Pol.
				Limit	Line	Level	Factor	Loss	Factor	Pos	Pos	Avg.	
		(MHz)	(dBµV/m)	(dB)	(dBµV/m)	(dB _µ V)	(dB/m)	(dB)	(dB)	(cm)	(deg)	(P/A)	(H/V)
BLE		2390	55.45	-18.55	74	54.51	32.22	4.58	35.86	103	308	Р	Н
CH 00													
2402MHz		2390	43.54	-10.46	54	42.6	32.22	4.58	35.86	103	308	Α	Н

- 1. Path Loss(dB) = Cable loss(dB) + Filter loss(dB) + Attenuator loss(dB)
- 2. Level($dB\mu V/m$) =

Antenna Factor(dB/m) + Path Loss(dB) + Read Level(dBµV) - Preamp Factor(dB)

3. Over Limit(dB) = Level(dB μ V/m) – Limit Line(dB μ V/m)

For Peak Limit @ 2390MHz:

- 1. Level(dBµV/m)
- = Antenna Factor(dB/m) + Path Loss(dB) + Read Level(dBµV) Preamp Factor(dB)
- $= 32.22(dB/m) + 4.58(dB) + 54.51(dB\mu V) 35.86 (dB)$
- $= 55.45 (dB\mu V/m)$
- 2. Over Limit(dB)
- = Level($dB\mu V/m$) Limit Line($dB\mu V/m$)
- $= 55.45(dB\mu V/m) 74(dB\mu V/m)$
- = -18.55(dB)

For Average Limit @ 2390MHz:

- 1. Level(dBµV/m)
- = Antenna Factor(dB/m) + Path Loss(dB) + Read Level(dBµV) Preamp Factor(dB)
- $= 32.22(dB/m) + 4.58(dB) + 42.6(dB\mu V) 35.86 (dB)$
- $= 43.54 (dB\mu V/m)$
- 2. Over Limit(dB)
- = Level(dBµV/m) Limit Line(dBµV/m)
- $= 43.54(dB\mu V/m) 54(dB\mu V/m)$
- = -10.46(dB)

Both peak and average measured complies with the limit line, so test result is "PASS".

Sporton International (Kunshan) Inc.

TEL: +86-512-57900158 FAX: +86-512-57900958 FCC ID: 2AEUPBHALP031 Page Number : C8 of C8
Report Issued Date : Jan. 11, 2021

Report No.: FR090815B

Report Version : Rev. 01

Appendix D. Duty Cycle Plots

Band	Duty Cycle(%)	T(ms)	1/T(kHz)	VBW Setting	
Bluetooth v4.0 LE	100	-	-	10Hz	
Bluetooth v5.0 LE	58.30	1.094	0.914	1.1KHz	

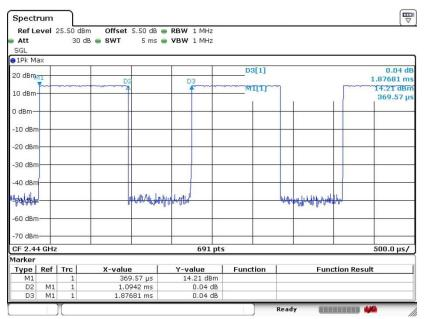
Bluetooth v4.0 LE



0:48

TEL: +86-512-57900158 FAX: +86-512-57900958 FCC ID: 2AEUPBHALP031 Page Number : D1 of D2
Report Issued Date : Jan. 11, 2021
Report Version : Rev. 01

Bluetooth v5.0 LE



TEL: +86-512-57900158 FAX: +86-512-57900958 FCC ID: 2AEUPBHALP031 Page Number : D2 of D2
Report Issued Date : Jan. 11, 2021
Report Version : Rev. 01