

# **Appendix IV EUT Internal Photographs**

### Photo 7 Internal of EUT



**Photo 8 Internal of EUT** 




2.4G Ántenna



#### **Photo 9 Internal of EUT**



Photo 10 Appearance of PCB






## Photo 11 Appearance of PCB



Photo 12 Appearance of PCB






#### Photo 13 Internal of EUT



Photo 14 Appearance of PCB





## Photo 15 Appearance of PCB

