

TOBY

Page: 6 of 11

Appendix IV **EUT Internal Photographs**

Photo 7 Internal of EUT





Photo 8 Appearance of PCB







Page: 7 of 11

Photo 9 Appearance of PCB





Photo 10 Appearance of PCB







Page: 8 of 11

Photo 11 Appearance of PCB




Photo 12 Appearance of PCB





Report No.: TB-FCC160011

Page: 9 of 11

Photo 13 Appearance of Battery

