


# **Appendix IV EUT Internal Photographs**

## Photo 7 Internal of EUT



## Photo 8 Internal of EUT






Report No.: TB-FCC156041 Page: 7 of 13

### Photo 9 Internal of EUT




### Photo 10 Appearance of PCB





Report No.: TB-FCC156041 Page: 8 of 13

#### Photo 11 Appearance of PCB




#### Photo 12 Internal of EUT






Report No.: TB-FCC156041 Page: 9 of 13

## Photo 13 Appearance of PCB



#### Photo 14 Appearance of PCB






Report No.: TB-FCC156041 Page: 10 of 13

# Photo 15 Appearance of PCB



## Photo 16 Appearance of PCB




TB-RF-075-1.0



Report No.: TB-FCC156041 Page: 11 of 13

## Photo 17 Appearance of PCB



# Photo 18 Appearance of PCB

