

Appendix IV **EUT Internal Photographs**

Photo 6 Internal of EUT



Photo 7 Internal of EUT






Photo 8 Internal of EUT

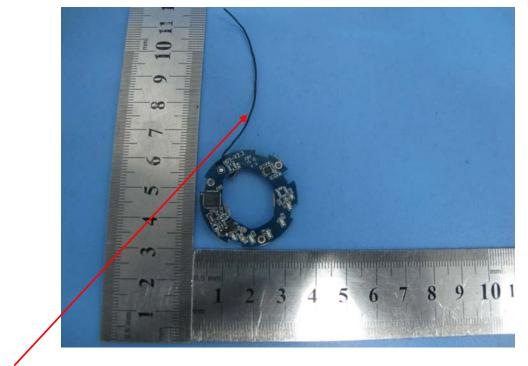


Photo 9 Internal of EUT





Photo 10 Appearance of PCB



2.4G Antenna








Photo 12 Appearance of PCB

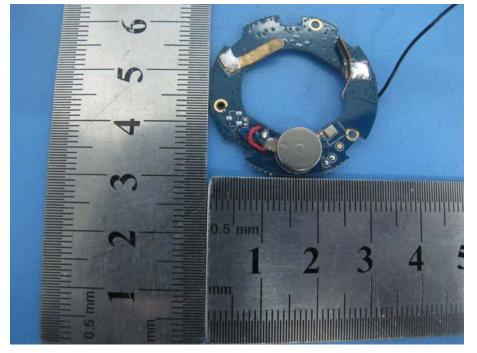


Photo 13 Appearance of Battery

