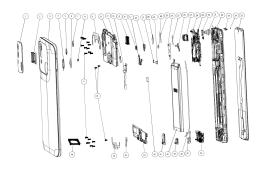
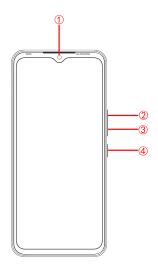
# **Explosion diagram specification**



1	CAM Deco	2	Card Holder
3	Bat cover asm	4	FP Seal Foam Glue
5	R vice CAM Lens	6	FP Radiating Film
7	R MAIN CAM Lens	8	MC Screw Black Glue
9	machine screw black	10	mc screw silver glue
11	UP Frame Seal Mylar	12	UP Frame asm
13	FP BTB Imp frame asm	14	FPC Side Key
15	REC	16	R vice CAM Rubber
17	R Finger	18	R vice CAM frame asm
19	Bat CONN Rubber	20	R MAIN CAM Con Foams
21	LCM FPC CONN Rubber	22	R vice CAM Con Foams
23	F CAM Cop foil	24	MAIN Graphite Film
25	SPK Con fb	26	Front CAM
27	B CAM AF	28	Main PCBA
29	Range sensor Rubber	30	B CAM FF
31	F CAM Rubber Black	32	F hsg asm

33	REC Deco part	34	LT sensor diffuse Film
35	FL(CTP+LCM)	36	PCBA SUB
37	Motor	38	coaxial cable
39	USB Rubber Black	40	Battery
41	Audio Jack Seal Rubber	42	FM con Foams
43	DOWN Frame asm	44	UB PCB CONN Rubber
45	DOWN Frame Seal Mylar	46	SPK

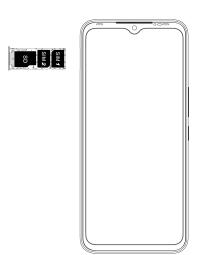
### **Know your phone**



- 1. Front camera
- 2. Volume + key
- 3. Volume key
- 4. Power key

## SIM/SD card installation

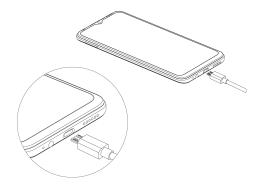
- 1. Power off mobile.
- 2. Refer to the following picture for SIM / SD card installation.



### Charging the phone

You can charge your device using a charger or by connecting it to the computer using a USB cable (comes with the phone).

- 1. Please remind the front and back of the plug.
- Use only TECNO charger and cables. Other chargers or cables may damage the device. This will invalidate your phone warranty.



### **FCC Caution**

#### Labelling requirements.

This device complies with part 15 of the FCC Rules. Operation is subject to the condition that this device does not cause harmful interference.

(1) This device may not cause harmful interference, and (2) this device must accept any interference received, including interference that may cause undesired operation.

#### Information to user.

Any changes or modifications not expressly approved by the party responsible for compliance could void the user's authority to operate the equipment.

#### Information to the user.

Note: This equipment has been tested and found to comply with the limits for a Class B digital device, pursuant to part 15 of the FCC Rules. These limits are designed to provide reasonable protection against harmful interference in a residential installation. This equipment generates uses and can radiate radio frequency energy and, if not installed and used in accordance with the instructions, may cause harmful interference to radio communications. However, there is no guarantee that interference will not occur in a particular installation. If this equipment does cause harmful interference to radio or television reception, which can be determined by turning the equipment off and on, the user is encouraged to try to correct the interference by one or more of the following measures:

- -Reorient or relocate the receiving antenna.
- -Increase the separation between the equipment and receiver.
- -Connect the equipment into an outlet on a circuit different from that to which the receiver is connected.
- -Consult the dealer or an experienced radio/TV technician for help.

#### Specific Absorption Rate (SAR) information:

This mobile phone meets the government's requirements for exposure to radio waves. The guidelines are based on standards that were developed

by independent scientific organizations through periodic and thorough evaluation of scientific studies. The standards include a substantial safety margin designed to assure the safety of all persons regardless of age or health.

health.
FCC RF Exposure Information and Statement The SAR limit of USA (FCC) is
1.6 W/kg averaged over one gram of tissue. Device types: KG6k(FCC
ID:2ADYY-KG6K) has also been tested against this SAR limit. The highest
SAR value reported under this standard during product certification for
use at the ear is 0.89 W/kg and when properly worn on the body is 0.74
W/kg. This device was tested for typical body-worn operations with the
back of the handset kept 10 mm from the body. To maintain compliance
with FCC RF exposure requirements, use accessories that maintain a 10
mm separation distance between the user's body and the back of the
handset. The use of belt clips, holsters and similar accessories should not
contain metallic components in its assembly. The use of accessories that
does not satisfy these requirements may not comply with FCC RF
exposure requirements, and should be avoided.

#### **Body-worn Operation**

This device was tested for typical body-worn operations. To comply with RF exposure requirements, a minimum separation distance of 1.0 cm must be maintained between the user's body and the handset, including the antenna. Third-party belt-clips, holsters, and similar accessories used by this device should not contain any metallic components. Body-worn accessories that do not meet these requirements may not comply with RF exposure requirements and should be avoided. Use only the supplied or an approved antenna.

### TECNO

HiOS runs on Android™. Android is a trademark of Google LLC.