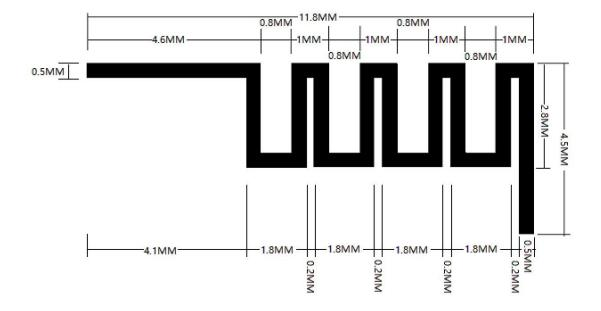
## **Antenna Describe**

## 1. Antenna Describe

Antenna Plate	PCB Antenna
Make Name/Model Name	RRD-069L V1.0
Antenna Gain	0 DBI
Frequency Range	2.400GHZ2.480GHZ
Connector Range	Direct
Location of Mearement(Company Name)	ShenZhen RuiRongDa Electronic Co,LTD

## 2.External View Drawing:

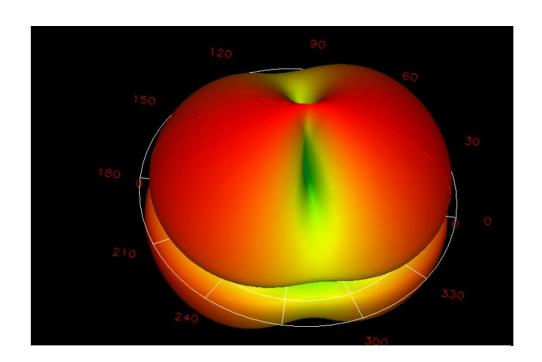
Picture of antenna



## 3. Antenna Radiation Pattern

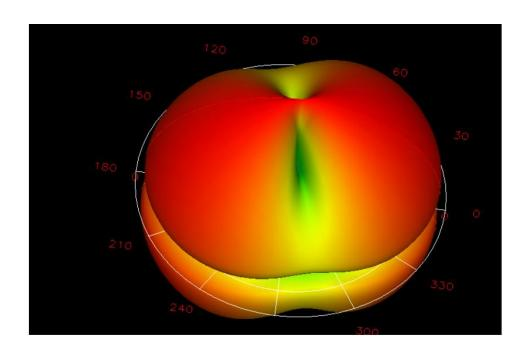
Radiation Pattern @ 2.400GHZ Total Average Gain: -0.475DBI

Phi	0	45	90	135	180	235	270	315
Gain	-0.1	-0.3	-0.8	-0.5	-0. 2	-0.6	-0.8	-0.5



Radiation Pattern @ 2.441GHZ Total Average Gain: -0.275DBI

Phi	0	45	90	135	180	235	270	315
Gain	0	-0.1	-0.3	-0.6	-0. 1	-0. 2	-0.6	-0.4



Radiation Pattern @ 2.480GHZ Total Average Gain: -0.237DBI

Phi	0	45	90	135	180	235	270	315
Gain	0	-0.1	-0.2	-0.5	0	-0.3	-0.6	-0.2

