



DOWNLOAD THE FREE APP





Healbe GoBe™ The Original 100% Automatic Body Manager, made hassle-free with FLOW Technology, is a proud brand of Healbe™ Corporation



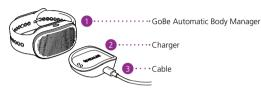
Introduction

Congratulations on purchasing your Healbe GoBe™! You've taken the first step toward a healthier and happier life. Please read this manual carefully before using your GoBe body manager.

General	•••••	4
Registration	••••••	8
Getting Started	•••••	9
App: Menu	•••••	10
App: Dashboard	•••••	10
App: Energy	•••••	10
App: Water	•••••	11
App: Heart	•••••	11
App: Sleep	•••••	11
App: Stress	•••••	11
Site	•••••	12

General

What's included



Healbe GoBe™ is compatible

with iPhones 4s/5/5c/5s, iPad 3/4/air/mini, iPod 5G(iOS 7.0 or later) any Android phones equipped with Bluetooth 4.0 and running Android 4.3 or later. Phones with small screens and tablets are not currently supported. Find more compatible phones on healbe.com.

Battery usage

GoBe has a []. A full charge will last for about three days of average use. When connected to the charger, the display will indicate battery life.

How to wear GoBe

GoBe should fit snugly on your wrist, with the wristband in full contact with your skin. It's important that GoBe fits properly so the sensors that power Healbe FLOW™ Technology can read your body's information.



Make the most of GoBe

One long push turns your GoBe on or off. Before eating, push and hold the button until it vibrates. This increases the accuracy of the automatic calorie intake measurement.

GoBe will remind you if you forget to press the button before a meal.

NOTE: There may be a time lag before GoBe starts to register calorie intake, as your body digests different foods at different rates



6

7

Flow technology





IMPEDANCE SENSOR measures fluid level in tissues



ACCEL FROMETER measures body

movement and activity

Only FLOW Technology measures calorie intake through your skin-by reading the alucose in your cells.

Unlike apps and wearable devices that require you to manually log the calories you consume, only GoBe gives you automatic calorie management with FLOW Technology, the patented innovation that combines information from three sensors with an advanced algorithm, giving you a complete picture of your body's state of internal balance.

GoBe display notifications



GOBE · Power is on

: Device is working properly TIME

: Current time E-IN/E-OUT

: Calories consumed and burned

PULSE : Your current heart rate : Percentage of battery life remaining POWER %

LOW BATTERY : Battery is low

: Searching and connecting to your phone via Bluetooth SW UPDATE : Software update in progress. Try to maintain Bluetooth

and Internet connection during update.

SW UPDATE ON : Updated software installed. Device will restart.

UPDATE ERROR : Couldn't complete software update. Check your internet connection.

NO CONTACT : Device lost contact with your skin. Please adjust

wristband.

SERVICE : Something went wrong.

Contact customer service at (

BYE : Device is powering down.

Registration

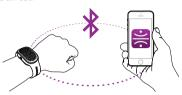


- 1. Your email address is your login.
- 2. Choose a password.
- 3. Confirm your password.



Create a profile to help GoBe provide the most accurate information about your body. Click on each field for tips to help you complete your profile.

Getting Started



GoBe uses Bluetooth 4.0 (BLE) to connect with your phone. Please be sure that your Bluetooth is turned on:

- Turn Bluetooth to "on" under Settings → Bluetooth.
- Open the GoBe app and login. The app will search for Bluetooth devices.
- Choose Healbe GoBe from the list.
- Each GoBe can be paired to up to five devices.

GoBe uses PIN-code authorization to make sure your data is secure. When you pair your GoBe with your phone for the first time, use the PIN 000000 (six zeroes). We recommend changing your PIN by clicking the wristband icon in the GoBe app. You can choose to have your app remember your PIN.

Follow the instructions in the app to download the GoBe software before your first use. The app will notify you when updates to the software are available.

App: Menu

Profile

This is your basic health and personal information. You can edit any field at any time.

Wristband

Click the wristhand icon to see information about your GoBe device, including:

- Wristband fit
- Battery life
- Bluetooth connection
- Software update
- PIN-code change Help

App: Dashboard

This is the main screen of the app. which displays all the whole-body health parameters GoBe measures. All icons show your current status.

For more detailed information. click or swipe the parameter you're interested in



The Energy screen shows calories burned and consumed. The left column is calories consumed, and the right is calories burned. In the graph, the upper section is calories consumed, and the lower section is calories burned.

Swipe the graph to see a time of day. Swipe the table to see data from a different day.

App: Water

Track how much water you drink during the day. Full glasses show the water you've consumed. Empty glasses show how much you still need to drink.

Click on a glass to mark it as full. Swipe the main frame to see data from a different day.



Track length and quality of sleep. The first line shows when you're sleeping. The second line shows REM phases. GoBe also monitors health risks while you're sleeping.

Use the Smart Alarm to wake up feeling refreshed! Just tell GoBe when you have to wake up, and it will wake you during the optimal sleep phase closest to that time.



Monitor your heart rate and blood pressure around the clock.

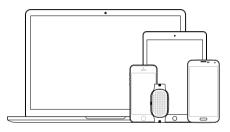
Press the "measurement" button to take a blood pressure measurement. Your result will be added to the table at the end of the page.



Monitor your stress level. GoBe rates your stress on a scale of 1-5, based on blood pressure and other health data

12 13

Website



Access all your data from GoBe at healbe.com. Use the same email and password you use to login to the app. You must register using the app before you can access the web portal.

After logging in, you will be able to see all data that's been sent from your GoBe body manager to your app. Data that hasn't yet been downloaded to the app will not be displayed.

FCC notice to users

Please note that changes or modifications of this product is not expressly approved by the party responsible for compliance could void the user's authority to operate the equipment.

NOTE: This equipment has been tested and found to comply with the limits for a Class B digital device, pursuant to Part 15 of the FCC Rules. These limits are designed to provide reasonable protection against harmful interference in a residential installation. This equipment generates, uses and can radiate radio frequency energy and, if not installed and used in accordance with the instructions, may cause harmful interference to radio communications. However, there is no guarantee that interference will not occur in a particular installation. If this equipment does cause harmful interference to radio or television reception, which can be determined by turning the equipment off and on, the user is encouraged to try to correct the interference by one or more of the following measures:

• Reorient or relocate the receiving antenna.

- Reorient o
- Increase the separation between the equipment and receiver.
- Connect the equipment into an outlet on a circuit different from that to which the receiver is connected.
- Consult the dealer or an experienced radio/TV technician for help.

This device complies with Part 15 of the FCC Rules. Operation is subject to the following two conditions: (1) this device may not cause harmful interference, and (2) this device must accept any interference received, including interference that may cause undesired operation.

Copyright & Trademarks

HEALBE, Corp. 541 Jefferson Avenue, Redwood City, CA 94063, USA

www.healbe.com Patent Number: 2518134

Product, Packaging & Graphic Design by jozeph forakis ... design

© 2014 HEALBE, Corp. All rights reserved. GoBe, FLOW are trademarks of HEALBE. Apple, iPhone are trademarks of Apple Inc, registered in U.S. and other countries. App Store is a service mark of Apple Inc. Android and

