## **DUT and SAR Set-up Photos**

Photograph 1: Overall Dimensions (length and width)




Edge 3


## Photograph 2: Overall Dimensions (depth)




Photograph 3: Front View of the DUT




Photograph 4: Rear View of the DUT




Photograph 5: Client device Dimensions



Photograph 6: Body, Rear, 5 cm






DUT is 26cm from the client device. The client device is 9 cm long giving a total DUT to phantom separation distance of 35 cm.




Photograph 7: Body, Front, 44 cm

Photograph 8: Body, Edge 1, 10 cm



Photograph 9: Body, Edge 1, 10 cm (distance)



Photograph 10: Body, Edge 2, 10 cm



Photograph 11: Body, Edge 2, 10 cm (distance)



Photograph 13: Body, Edge 3, 10 cm



Photograph 14: Body, Edge 3, 10 cm (distance)



Photograph 14: Body, Edge 4, 10 cm

