Company: Athos Inc

Product Name: Athos Hub

Report No.: ATHO11 - H101 Test Setup Photos

PHOTOS - TEST SETUP





Title:ATHO11 - Athos Hub Test Setup PhotosTo:Serial #:Issue Date:06 November 2018Page:2 of 9

1. Test Setup Photographs

1.1.1. Test Setup



Conducted RF

This test report may be reproduced in full only. The document may only be updated by MiCOM Labs personnel. All changes will be noted in the Document History section of the report.



Title:ATHO11 - Athos Hub Test Setup PhotosTo:Serial #:Issue Date:06 November 2018Page:3 of 9

1.1.2. Test Setup - CE - AC Conducted Emissions




H101 Conducted Emissions AC Mains Front View

This test report may be reproduced in full only. The document may only be updated by MiCOM Labs personnel. All changes will be noted in the Document History section of the report.



Title:ATHO11 - Athos Hub Test Setup PhotosTo:Serial #:Issue Date:06 November 2018Page:4 of 9



H101 Conducted Emissions AC Mains Side View

This test report may be reproduced in full only. The document may only be updated by MiCOM Labs personnel. All changes will be noted in the Document History section of the report.



Title:ATHO11 - Athos Hub Test Setup PhotosTo:Serial #:Issue Date:06 November 2018Page:5 of 9

1.1.3. Test Setup - RE#1 - Radiated Emissions - 3m Chamber



ATHO11 Digital Emissions 30-1000MHz Battery


This test report may be reproduced in full only. The document may only be updated by MiCOM Labs personnel. All changes will be noted in the Document History section of the report.



Title: ATHO11 - Athos Hub Test Setup Photos To: Serial #:

Issue Date: 06 November 2018

Page: 6 of 9




ATHO11 Digital Emissions 30-1000MHz PS

This test report may be reproduced in full only. The document may only be updated by MiCOM Labs personnel. All changes will be noted in the Document History section of the report.



Title:ATHO11 - Athos Hub Test Setup PhotosTo:Serial #:Issue Date:06 November 2018Page:7 of 9




ATHO11 Digital Emissions 30-1000MHz PS Back

This test report may be reproduced in full only. The document may only be updated by MiCOM Labs personnel. All changes will be noted in the Document History section of the report.



Title:ATHO11 - Athos Hub Test Setup PhotosTo:Serial #:Issue Date:06 November 2018Page:8 of 9



ATHO11 Transmitter Spurious 1-18 GHz

This test report may be reproduced in full only. The document may only be updated by MiCOM Labs personnel. All changes will be noted in the Document History section of the report.



575 Boulder Court Pleasanton, California 94566, USA Tel: +1 (925) 462 0304 Fax: +1 (925) 462 0306 www.micomlabs.com