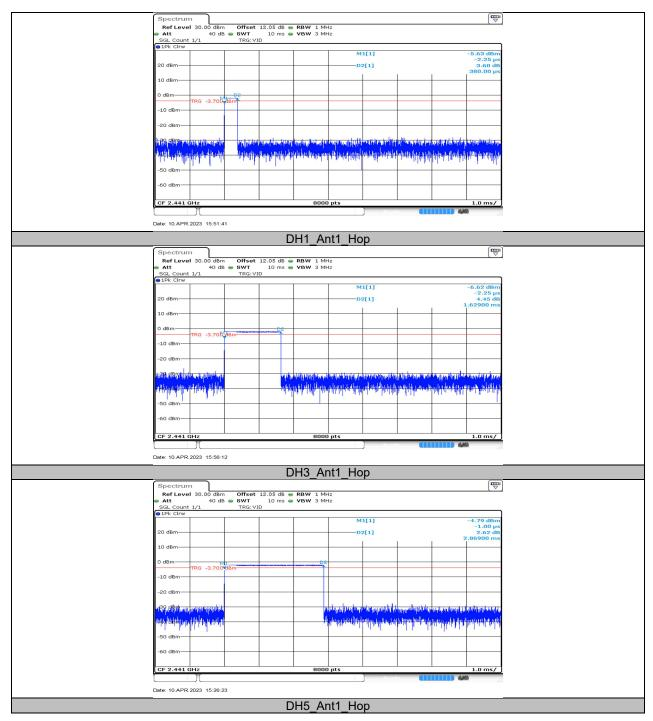
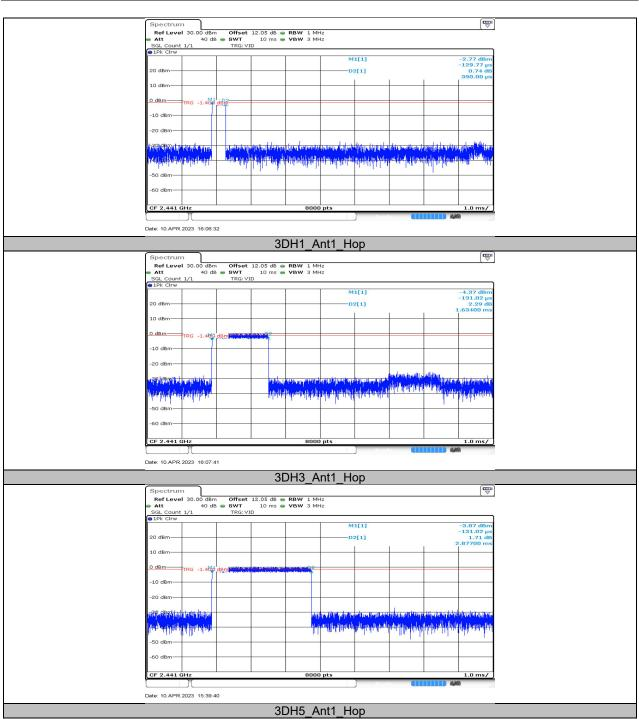


11.5.2. Test Graphs



UL Verification Services (Guangzhou) Co., Ltd, Song Shan Lake Branch This report shall not be reproduced except in full, without the written approval of UL Verification Services (Guangzhou) Co., Ltd, Song Shan Lake Branch.





UL Verification Services (Guangzhou) Co., Ltd, Song Shan Lake Branch FORM NO: 10-SL-F0035 This report shall not be reproduced except in full, without the written approval of UL Verification Services (Guangzhou) Co., Ltd, Song Shan Lake Branch.

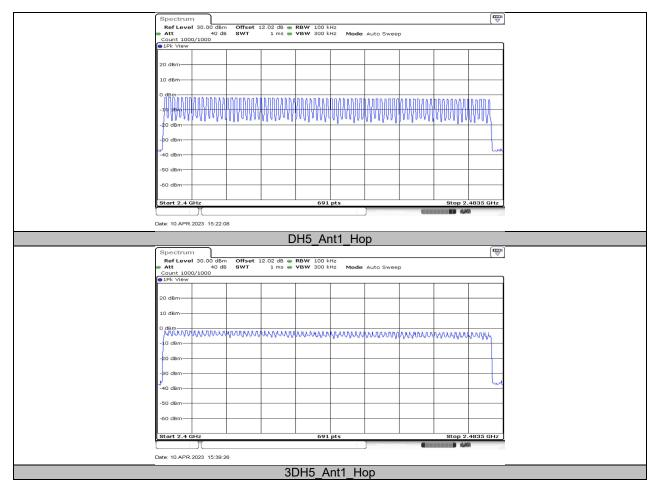


11.6. APPENDIX F: NUMBER OF HOPPING CHANNELS 11.6.1. Test Result

Test Mode	Antenna	Channel	Result[Num]	Limit[Num]	Verdict
DH5	Ant1	Нор	79	≥15	PASS
3DH5	Ant1	Нор	79	≥15	PASS



11.6.2. Test Graphs





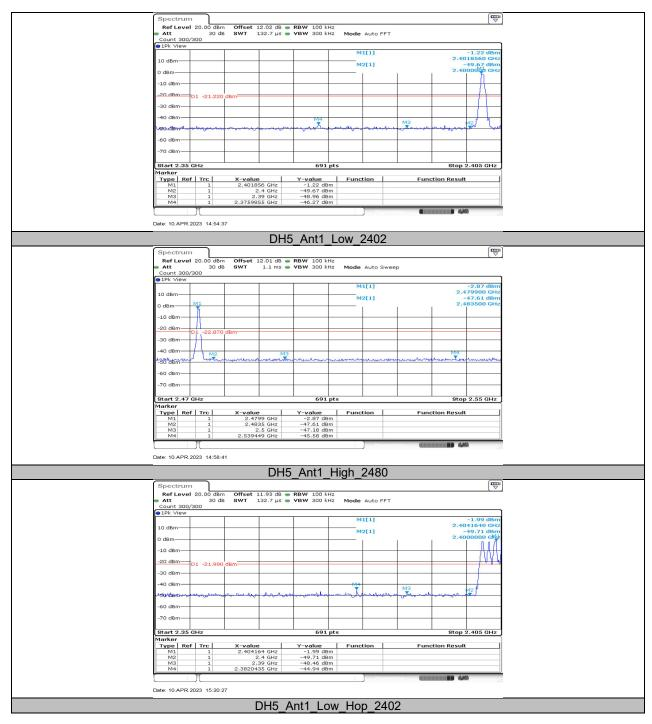
Test Mode	Antenna	ChName	Channel	RefLevel [dBm]	Result [dBm]	Limit [dBm]	Verdict
DH5	Ant1	Low	2402	-1.22	-46.27	≤-21.22	PASS
		High	2480	-2.87	-45.58	≤-22.87	PASS
		Low	Hop_2402	-1.99	-44.94	≤-21.99	PASS
		High	Hop_2480	-2.70	-45.55	≤-22.7	PASS
3DH5	Ant1	Low	2402	-1.25	-46.59	≤-21.25	PASS
		High	2480	-2.90	-45.82	≤-22.9	PASS
		Low	Hop_2402	-4.60	-47.63	≤-24.6	PASS
		High	Hop_2480	-2.68	-45.79	≤-22.68	PASS

11.7. APPENDIX G: BAND EDGE MEASUREMENTS 11.7.1. Test Result

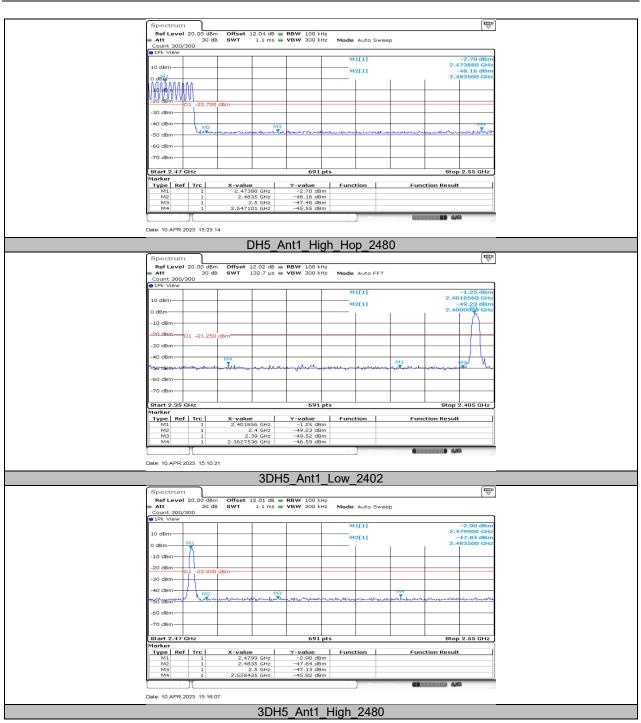
UL Verification Services (Guangzhou) Co., Ltd, Song Shan Lake Branch FORM NO: 10-SL-F0035 This report shall not be reproduced except in full, without the written approval of UL Verification Services (Guangzhou) Co., Ltd, Song Shan Lake Branch.



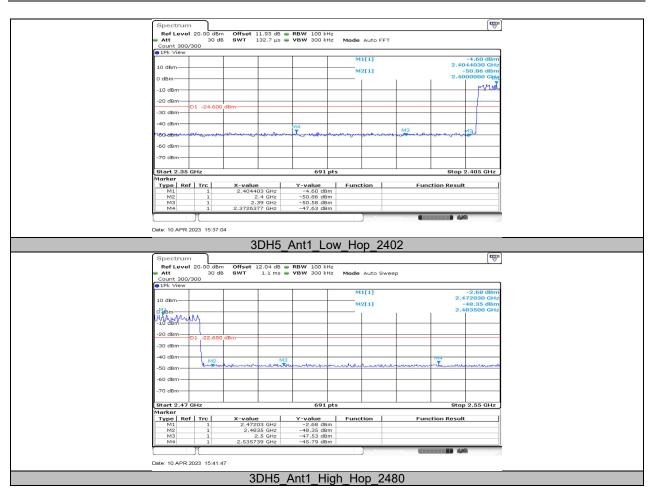
11.7.2. Test Graphs











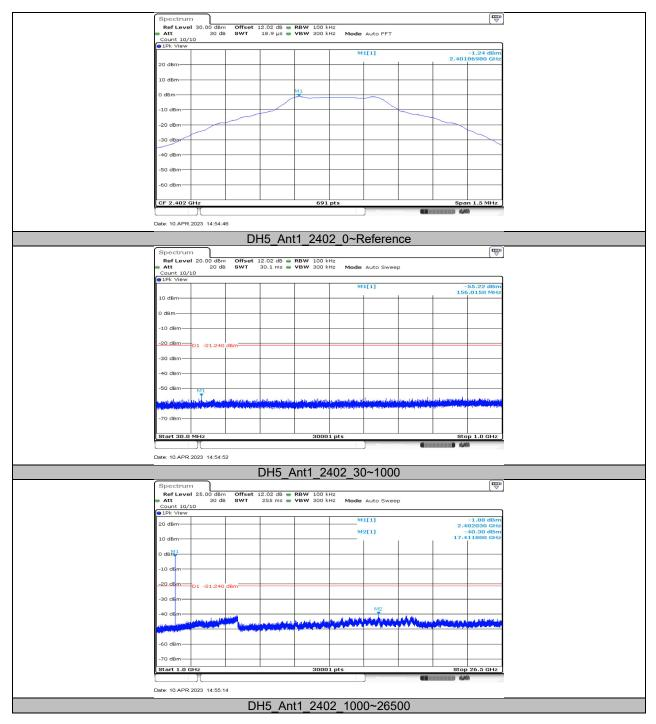


11.8. APPENDIX H: CONDUCTED SPURIOUS EMISSION 11.8.1. Test Result

Test Mode	Antenna	Channel	FreqRange [MHz]	Result [dBm]	Limit [dBm]	Verdict
DH5	Ant1	2402	Reference	-1.24		PASS
			30~1000	-55.22	≤-21.24	PASS
			1000~26500	-40.3	≤-21.24	PASS
		2441	Reference	-2.01		PASS
			30~1000	-55.39	≤-22.01	PASS
			1000~26500	-40.43	≤-22.01	PASS
		2480	Reference	-2.75		PASS
			30~1000	-54.91	≤-22.75	PASS
			1000~26500	-40.25	≤-22.75	PASS
	Ant1	2402	Reference	-1.27		PASS
3DH5			30~1000	-55.7	≤-21.27	PASS
			1000~26500	-40.91	≤-21.27	PASS
		2441	Reference	-2.04		PASS
			30~1000	-51.91	≤-22.04	PASS
			1000~26500	-40.82	≤-22.04	PASS
		2480	Reference	-2.78		PASS
			30~1000	-50.44	≤-22.78	PASS
			1000~26500	-39.41	≤-22.78	PASS



11.8.2. Test Graphs



UL Verification Services (Guangzhou) Co., Ltd, Song Shan Lake Branch FORM NO: 10-SL-F0035 This report shall not be reproduced except in full, without the written approval of UL Verification Services (Guangzhou) Co., Ltd, Song Shan Lake Branch.



