MONOPRICE[®]



BT-300ANC Bluetooth Wireless Over Ear Headphones with Active Noise Cancelling (ANC)

P/N 33834

User's Manual

SAFETY WARNINGS AND GUIDELINES

Please read this entire manual before using this device, paying extra attention to these safety warnings and guidelines. Please keep this manual in a safe place for future reference.

- Do not expose this device to water or moisture of any kind.
- Do not use this device while operating a motor vehicle, heavy equipment, walking in traffic, or any other situation in which situational awareness is a key to safety.
- This device contains a Lithium-ion battery. Dispose of this device only in accordance with local, state, or federal regulations for electronic waste.
- Charge the battery before first use and at least once every three months to keep the battery fresh and capable of holding the full charge.
- Do not allow the battery to fully discharge, as doing so can damage it and reduce its maximum capacity.
- Clean using a soft, dry cloth only. Do not use chemical cleaners, solvents, or detergents. For stubborn deposits, moisten the cloth with warm water.
- This device has no user serviceable parts. Do not attempt to open, service, or modify this device.

INTRODUCTION

Thank you for purchasing these BT-300ANC Active Noise Cancelling (ANC) Bluetooth® Headphones. These headphones have been designed to provide you with great audio quality, while blocking out ambient noises, such as engines and wind. The BT-300ANC can be used in multiple modes: Bluetooth with ANC active, Bluetooth without ANC, a wired connection with ANC active, or a full passive wired connection without ANC to conserve battery life.

FEATURES

- Over-the-ear design with Active Noise Cancelling (ANC) circuitry
- Bluetooth® radio with support for the A2DP, AVRCP, HFP, and HSP profiles
- Includes the aptX[™] audio codec
- Built-in 300mAh Lithium-ion battery
- Up to 19 hours of audio playback with ANC disabled or up to 12 hours with ANC active
- 40mm drivers with neodymium magnets
- 105dB sensitivity
- Audible low battery indicator

CUSTOMER SERVICE

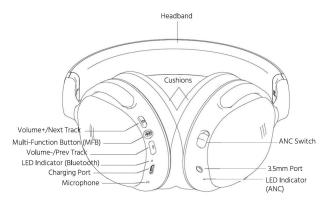
The Monoprice Customer Service department is dedicated to ensuring that your ordering, purchasing, and delivery experience is second to none. If you have any problem with your order, please give us an opportunity to make it right. You can contact a Monoprice Customer Service representative through the Live Chat link on our website www.monoprice.com or via email at support@monoprice.com. Check the website for support times and links.

PACKAGE CONTENTS

Please take an inventory of the package contents to ensure you have all the items listed below. If anything is missing or damaged, please contact Monoprice Customer Service for a replacement.

- 1x BT-300ANC Active Noise Cancelling (ANC) Bluetooth® Headphones
- 1x USB-C Charging Cable
- 1x 3.5mm Audio Cable
- 1x Carrying Case
- 1x User's Manual

PRODUCT OVERVIEW



BATTERY CHARGING

Charge the battery before first use and at least once every three months to keep the battery fresh and capable of holding a full charge. Do not allow the battery to fully discharge, as doing so can damage it and reduce its maximum capacity.

To charge the battery in the headphones, first ensure that the headphones are powered off. Next, plug one end of the included **USB-C Charging Cable** into the **Charging Port** on the headphones, then plug the other end into a USB power source, such as a computer or USB wall charger. The **LED Indicator (Bluetooth)** will illuminate red, indicating that charging is taking place. When charging is complete, the indicator will turn blue.

Note that if the headphones are powered on and the ANC Switch is in the ON position, the LED Indicator (ANC) will illuminate green.

When the battery level is low, a **Battery Low** prompt can be heard in the headphones. The prompt will repeat every 5 minutes.

BLUETOOTH PAIRING

Perform the following steps to pair the headphones with your Bluetooth® device.

 With the headphones powered off, press and hold the Multi-Function Button (MFB) for 3 seconds to power them on. The LED Indicator (Bluetooth) will alternately flash red and blue, indicating that the headphones are in Bluetooth pairing mode.

If instead of alternately flashing red and blue, the **LED Indicator (Bluetooth)** flashes blue every 3 seconds, the headphones are already paired with another device. Turn the headphones off by pressing and holding the **Multi-Function Button (MFB)** for 5 seconds. Turn off or disable Bluetooth on the other device, then power the headphones on again.

- 2. Open the Bluetooth settings on your device and scan for nearby Bluetooth devices.
- Locate and select the MP33834 entry. If prompted for a passcode, enter 0000 (four zeroes). The LED Indicator (Bluetooth) will stop flashing red and blue and will instead flash blue every 3 seconds, indicating it is paired and connected with your device.

OPERATION

Power

- Press and hold the Multi-Function Button (MFB) for 3 seconds to power the headphones ON.
- Press and hold the Multi-Function Button (MFB) for 5 seconds to power the headphones OFF.

Audio Playback

If the headphones are paired with a Bluetooth[®] enabled device with support for the A2DP and AVRCP profiles, you can control the device using the controls on the headphones. Use the following headphone buttons to perform the indicated functions on your paired device.

- With audio playback stopped or paused, momentarily press the Multi-Function Button (MFB) to start or resume playback.
- While audio is playing, momentarily press the Multi-Function Button (MFB) to pause playback.
- Momentarily press the Volume+/Next Track button to increase the volume level.
 When the maximum volume level is reached, the headphones will emit a beeping sound.
- Momentarily press the Volume-/Prev Track button to decrease the volume level. When the minimum volume level is reached, the headphones will emit a beeping sound.
- Press and hold the Volume+/Next Track button to skip ahead to the next track.
- Press and hold the Volume-/Prev Track button to skip back to the beginning of the current track. If already at the beginning of the track, it will skip back to the beginning of the previous track.

Phone Calls

If the headphones are paired with a Bluetooth[®] enabled phone with support for the HFP and HSP profiles, you can use the headphones to handle calls. Use the following headphone buttons to perform the indicated functions on your paired phone.

- If you receive a call while using the headphones, audio playback will automatically
 pause. Momentarily press the Multi-Function Button (MFB) to answer the call.
- If you want to reject an incoming call, press and hold the Multi-Function Button (MFB) button for about 1 second, until you hear the audio indication. Audio playback will automatically resume.
- While a call is in progress, momentarily press the Volume+/Next Track button to increase the volume level. When the maximum volume level is reached, the headphones will emit a beeping sound.
- While a call is in progress, momentarily press the Volume-/Prev Track button to decrease the volume level. When the minimum volume level is reached, the headphones will emit a beeping sound.
- When you are finished with a call, momentarily press the Multi-Function Button (MFB) to terminate the call. Audio playback will automatically resume.
- If you wish to redial the last number called, double press the Multi-Function Button (MFB).

Active Noise Cancelling (ANC)

- The headphones must be powered on for the Active Noise Cancelling (ANC) feature to function.
- The Active Noise Cancelling (ANC) feature can be used with a both Bluetooth[®] and wired connections.
- To enable the Active Noise Cancelling (ANC) feature, slide the ANC Switch to the ON position. The LED Indicator (ANC) will illuminate.
- To turn off the Active Noise Cancelling (ANC) feature, slide the ANC Switch to the OFF position. The LED Indicator (ANC) will turn off.

TROUBLESHOOTING

Q1: The headphones will not power on.

A1: Charge the battery.

Q2: The battery will not charge.

A2: Confirm that the USB power source is active. Check the cable connections. Try replacing the USB-C cable with a known good one.

Q3: The headphones will not pair with the Bluetooth® device.

A3: Ensure that Bluetooth is enabled on your device. Move the device closer to the headphones during the pairing process. The headphones are already paired with another device.

Q4: The headphones will not maintain a connection with the paired Bluetooth device.

A4: Verify that both devices are powered ON. Ensure that Bluetooth is enabled on your device. Move the device closer to the headphones.

Q5: The connection range is very short and/or the sound is distorted or garbled.

A5: Verify that there are no other devices using the 2.4GHz frequency band. Ensure no obstructions block the signal.

Q6: No sound is heard during audio playback.

A6: Confirm that both devices are powered ON. Verify that the audio source device is equipped with the A2DP profile. Ensure that the volume levels on the audio source device and headphones are not set to the minimum. Verify that the audio source is not paused.

SPECIFICATIONS

Model	33834
Driver Size	40mm with neodymium magnets
Frequency Response	20 Hz ~ 20 kHz
Sensitivity	105dB ±3dB (1kHz @ 1mW)
Bluetooth [®] Pairing Name	MP33834
Supported Bluetooth Profiles	A2DP, AVRCP, HFP, HSP
Bluetooth Range	Up to 32 feet (10 meters)
Audio Codec	aptX™
Battery Capacity	300mAh
Charging Time	About 3 hours
Audio Playback Time (with ANC)	Up to 12 hours
Audio Playback Time (without ANC)	Up to 19 hours
Weight	7.9 oz. (225g)

TECHNICAL SUPPORT

Monoprice is pleased to provide free, live, online technical support to assist you with any questions you may have about installation, setup, troubleshooting, or product recommendations. If you ever need assistance with your new product, please come online to talk to one of our friendly and knowledgeable Tech Support Associates. Technical support is available through the online chat button on our website **www.monoprice.com** or through email by sending a message to **tech@monoprice.com**. Check the website for support times and links.

REGULATORY COMPLIANCE

Notice for FCC

F©

This device complies with Part 15 of the FCC rules. Operation is subject to the following two conditions: (1) this device may not cause harmful interference, and (2) this device must accept any interference received, including interference that may cause undesired operation.

Modifying the equipment without Monoprice's authorization may result in the equipment no longer complying with FCC requirements for Class B digital devices. In that event, your right to use the equipment may be limited by FCC regulations, and you may be required to correct any interference to radio or television communications at your own expense.

This equipment has been tested and found to comply with the limits for a Class B digital device, pursuant to Part 15 of the FCC Rules. These limits are designed to provide reasonable protection against harmful interference in a residential installation. This equipment generates, uses and can radiate radio frequency energy and, if not installed and used in accordance with the instructions, may cause harmful interference to radio communications. However, there is no guarantee that interference will not occur in a particular installation. If this equipment does cause harmful interference to radio or television reception, which can be determined by turning the equipment off and on, the

user is encouraged to try to correct the interference by one or more of the following measures:

- Reorient or relocate the receiving antenna.
- Increase the separation between the equipment and receiver.
- Connect the equipment into an outlet on a circuit different from that to which the receiver is connected.
- Consult the dealer or an experienced radio/TV technician for help.

Radio Notice for FCC

Caution

This FCC Part 15 radio device operates on a non-interference basis with other devices operating at this frequency. Any changes or modification to said product not expressly approved by Monoprice, including the use of non-approved antennas, could void the user's authority to operate this device.

This device complies with Part 15 of the FCC Rules. Operation is subject to the following two conditions: (1) this device may not cause harmful interference, and (2) this device must accept any interference received, including interference that may cause undesired operation.

Notice for Industry Canada

This Class B digital apparatus complies with Canadian ICES-003.

Cet appareil numérique de la classe B est conforme à la norme NMB-003 du Canada.

Radio Notice for Industry Canada



Caution

This IC RSS-210 radio device operates on a non-interference basis with other devices operating at this frequency. Any changes or modification to said product not expressly approved by Monoprice, including the use of non-approved antennas, could void the user's authority to operate this device.

This device complies with IC RSS-210. Operation is subject to the following two conditions: (1) this device may not cause harmful interference, and (2) this device must accept any interference received, including interference that may cause undesired operation.

EU/UK Compliance

CE RR

Hereby, Monoprice Inc. declares that the radio equipment type Bluetooth Headphones is in compliance with Directives 2014/53/EU, 2011/65/EU with (EU) 2015/863, Radio Equipment Regulations 2017 and Restriction of the Use of Certain Hazardous Substances in Electrical and Electronic Equipment Regulations 2012. The full text of the declaration of Conformity is available at the following internet address: https://www.monoprice.eu/

The information required by EU Radio Equipment Directive/UK Radio Equipment Regulations related to the frequency band(s) and the maximum radio-frequency power transmitted:

Frequency: 2.402 - 2.48 GHz; Max Power: 5 dBm

Disposal and Recycling Information

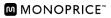


The symbol indicates that this product should be disposed of separately from regular household waste streams. It is your responsibility to dispose of this and other electrical and electronics products via designated collection facilities appointed by the government or local authorities. Correct disposal and recycling will help prevent potential negative consequences to the environment and human health. For more detailed information about the disposal of your unwanted product, please contacts your local authorities, waste disposal service, or the shop where you purchased the product.

Monoprice[™] and all Monoprice logos are trademarks of Monoprice Inc.

The Bluetooth® word mark and logos are registered trademarks of Bluetooth SIG, Inc.

Qualcomm[®] is a trademark of Qualcomm Incorporated, registered in the United States and other countries. aptX[™] is a trademark of Qualcomm Technologies International, Ltd., registered in the United States and other countries. Qualcomm[®] aptX[™] is a product of Qualcomm Technologies International, Ltd.



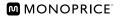
TECHNOLOGY AT PRICES THAT MAKE SENSE

www.monoprice.com

Monoprice, Inc. 1 Pointe Drive, Suite 400 Brea, CA 92821 – USA www.monoprice.com Monoprice GmbH Stresemannstraße 123 10963 Berlin – Germany www.monoprice.eu

Need Help? We're here for you! Contact us: www.monoprice.com/contactus

Product pictures are for reference only. Specifications described herein are subject to change without prior notification. Monoprice[™] and all Monoprice logos are trademarks of Monoprice Inc. Copyright © 2022 Monoprice, Inc. All rights reserved.





BT300ANC Bluetooth® Over-Ear-Kopfhörer mit Active Noise Cancelling (ANC)

P/N 33834

Handbuch

SICHERHEITSHINWEISE UND RICHTLINIEN

Bitte lesen Sie dieses Handbuch vor der Verwendung des Produktes vollständig durch und beachten Sie insbesondere die Sicherheitshinweise und Richtlinien. Bitte bewahren Sie dieses Handbuch zur zukünftige Bezugnahme an einem sicheren Ort auf.

- Das Produkt darf weder Nässe noch Feuchtigkeit ausgesetzt werden.
- Das Produkt nicht während des Betriebs von Kraftfahrzeugen, schweren Maschinen, im Straßenverkehr oder in anderen Situationen verwenden, in denen zur Gewährleistung der Sicherheit Ihre volle Aufmerksamkeit erforderlich ist.
- Dieses Produkt enthält einen Lithium-Ionen-Akku und muss im Einklang mit den örtlich geltenden Richtlinien für Elektro- und Elektronik-Altgeräte (WEEE) vorschriftsmäßig entsorgt werden.
- Für eine lange Lebenszeit und zum fortgesetzten Erhalt einer vollen Aufladung sollte der Akku vor der ersten Verwendung und danach mindestens alle drei Monate vollständig aufgeladen werden.
- Es sollte nicht bis zur vollständigen Entladung gewartet werden, da der Akku dadurch beschädigt und seine maximale Kapazität reduziert werden kann.
- Das Produkt nur mit einem weichen, trockenen Tuch reinigen. Keine chemischen Reinigungsmittel, Lösungsmittel oder Waschmittel verwenden. Hartnäckige Ablagerungen mit einem mit warmem Wasser befeuchteten Tuch entfernen.
- Dieses Produkt enthält keine Teile, die vom Anwender gewartet werden können. Es darf nicht versucht werden, das Produkt zu öffnen, zu warten oder zu verändern.

ALLGEMEINES

Vielen Dank, dass Sie sich für den Kauf dieses BT-300ANC Bluetooth[®]-Kopfhörers mit aktiver Geräuschunterdrückung (Active Noise Cancelling, ANC) entschieden haben. Dieser Kopfhörer wurde für erstklassige Soundqualität entwickelt und blockt Umgebungsgeräusche, wie z. B. Motorgeräusche und Wind. Der BT-300ANC kann in folgenden Betriebsmodi verwendet werden: Bluetooth mit ANC, Bluetooth ohne ANC, kabelgebunden mit ANC oder vollständig passive Kabelverbindung ohne ANC, um den Akku zu schonen.

FUNKTIONEN

- Over-Ear-Kopfhörer mit Active Noise Cancelling (ANC)
- Bluetooth®-Radio, unterstützt die Profile A2DP, AVRCP, HFP und HSP
- Inklusive aptX™ Audio Codec
- Integrierter Lithium-Ionen-Akku, 300 mAh
- Bis zu 19 Stunden Audio-Wiedergabe bei deaktiviertem ANC oder bis zu 12 Stunden bei aktiviertem ANC
- 40-mm-Treiber mit Neodymium-Magneten
- Empfindlichkeit 105 dB
- Signalton für niedrige Akkuladung

KUNDENDIENST

Die Kundendienstabteilung von Monoprice verpflichtet sich, Ihnen ein unübertroffenes Bestell-, Einkaufs- und Liefererlebnis zu bieten. Bei Problemen mit Ihrer Bestellung stehen wir Ihnen jederzeit zur Verfügung und wir werden das Problem zu Ihrer Zufriedenheit beheben. Über den Live Chat-Link auf unserer Website www.monoprice.com können Sie sich mit einem Kundendienstvertreter von Monoprice in Verbindung setzen oder senden Sie eine E-Mail an support@monoprice.com. Supportzeiten und Links finden Sie auf der Website.

PACKUNGSINHALT

Bitte überprüfen Sie die Vollständigkeit der Packung und vergewissern Sie sich, dass die unten aufgeführten Teile enthalten sind. Sollte ein Teil fehlen oder beschädigt sein, wenden Sie sich bitte zwecks Ersatz an den Kundendienst von Monoprice.

1x BT-300ANC Bluetooth®-Kopfhörer mit Active Noise Cancelling (ANC)

1 USB-C-Ladekabe

13,5-mm-Audio Kabel

1 Tragetasche

1 Benutzerhandbuch

PRODUKTÜBERBLICK

