Catalog Number: Date: Project

OVERVIEW

The nLight® AIR rPODL is a wireless, line-powered wall switch that provides a user with local control of a lighting zone. These single gang decorator style devices have soft-click buttons and a green LED indicator for each button. The rPODL wall switches communicate with other nLight AIR devices via radio frequency (RF). A line-powered wall switch can work with any nLight AIR enabled fixture or power pack to provide toggle switch operation with optional multi-pole control. Wall switches with the DX option have the added ability to adjust the level of any nLight AIR controlled dimmable light fixture.

FEATURES

- Communicates with nLight® AIR devices via radio frequency (RF) in the 900MHz spectrum
- Soft-click push-button control
- Remotely configurable/upgradeable
- Custom button engraving at no charge (WH, IV, AL GY units only)
- Single pole or two pole on/off control
- Single or two pole raise/lower control
- Wireless multi location dimming

Warranty

Five-year limited warranty. Complete warranty terms located at: www.acuitybrands.com/CustomerResources/Terms_and_conditions.aspx

Note: Actual performance may differ as a result of end-user environment and application. Specifications subject to change without notice.



This item is an A+ capable component, which has been designed and tested to provide out-of-the-box luminaire compatibility with simple commissioning, when included as part of an A+ Certified™ Solution.

To learn more about A+, visit www.acuitybrands.com/aplus.

nLight, nLight AIR and the Acuity Controls and Acuity Brands logos are trademarks of Acuity Brands. Bluetooth is a trademark of Bluetooth SIG, Inc. used by Acuity Brands under license. Apple and the Apple logo are trademarks of Apple Inc. Android and Google Play are trademarks of Google, Inc. Other trademarks are property of their respective owners.

ORDERING INFORMATION



nLight_®

nLight® AIR rPODL: Line powered Wall Switch





nLight® AIR Platform





Note: nLight® AIR devices are only compatible with other nLight AIR enabled devices; and is not cross compatible with other nLight product lines at this time.

Example: RPODL 2P DX MVOLT WH (
Series	Poles & Scenes		Dimming Control		Voltage		Color		Gen	eration
RPODL	[blank] 2P	Single Pole Two Pole	[blank] DX	On/off Control On/off + Raise/Lower Control	MVOLT 347	120-277 VAC 347 VAC	WH IV AL GY RD BK	White Ivory Light Almond Gray Red Black	G2	Generation 2 Compatibility

SPECIFICATIONS

Dimensions 2.74" H x 1.63" W x 1.78" D (6.96 cm x 4.27 cm x 4.52 cm)

Weight 4.25 oz

Mounting Single Gang Switch Box or Low Voltage Ring Color White, Ivory, Lt. Almond, Gray, Red, Black

Operating Temperature OC to 60C (Indoor Use Only)

Relative Humidity Standard: 20 to 75% non-condensing

Input Power < 1 watt

Radio Frequency Dual Radio: 900Mhz & 2.4GHz
RF Transmit Power 900Mhz: +20dBm; 2.4GHz: Variable
Wireless Standard 900MHz: IEEE 802.15.4-based

2.4GHz: Version 4.0+ of the Bluetooth specification

Security Application Data Encryption: AES-128 bit

Mutual Entity Authentication Message Confidentiality

Message Authentication and Replay Prevention

Limited Anonymity

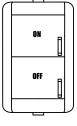
Complies with California Civil Code Title 1.81.26, Security of Connected Devices, approved under Senate Bill No. 327 (2018)

Regulatory Compliance FCC, IC, IFETEL, cULus RoHS Programming Tool Clairity PRO Mobile App

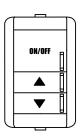
CUSTOM ENGRAVING

- Default button labeling is shown on below.
- Custom lettering for WH, IV, AL, and GY units can be specified and ordered at no charge at: http://www.acuitybrands.com/-/media/Files/Acuity/Products/Controls/nLight/NGRAVE%20110%20pdf.pdf?la=.
- To ensure color uniformity, ordering templates facilitate specifying all buttons on a unit as custom lettered. Replacing single buttons not recommended.
- Buttons may ship separately and require field installation

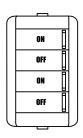
DEFAULT LABELING




rPODL On/Off Control



rPODL DX On/Off +raise/ Lower Control



rPODL 2P Two Pole On/Off Controls



rPODL 2P DX Two Pole On/Off + two raise/lower controls

WIRING

