FCC Part 15.249/ RSS 210 14-0271 Acuity Brands Lighting 2ADCB-DTL01 6715C-DTL01 November 7, 2014 DTL01

TEST CONFIGURATION PHOTOGRAPHS




Figure 8. Intentional Radiated Emission, EUT configuration



Figure 6. Intentional Radiated Emission Test Setup, Front




Figure 7. Intentional Radiated Emission, Back



Figure 1. Radiated Emissions Test Setup, Front




Figure 2. Radiated Emissions Test Setup, 30 MHz to 200 MHz, Back



Figure 3. Radiated Emissions Test Setup, 200 MHz to 1000 MHz, Back



Figure 4. Radiated Emissions Test Setup, 1GHz and Above, Back



Figure 5. Radiated Emissions Test Setup, below 30 MHz, Back



Figure 6. Conducted Emissions Test Setup