


PHOTOGRAPHS OF THE TEST CONFIGURATION


CONDUCTED EMISSION TEST (Mode 1- POE)







CONDUCTED EMISSION TEST (Mode 2- Adapter)









RADIATED EMISSION TEST (Mode 1- POE) – Below 1GHz







RADIATED EMISSION TEST (Mode 1- POE) – Above 1GHz








RADIATED EMISSION TEST (Mode 2- Adapter) – Below 1GHz







RADIATED EMISSION TEST (Mode 2- Adapter) – Above 1GHz

