



PHOTOGRAPHS OF THE TEST CONFIGURATION

CONDUCTED EMISSION TEST (Mode 1- POE)





Report No.: 150820E01 1 of 6



CONDUCTED EMISSION TEST (Mode 2- Adapter)






Report No.: 150820E01 2 of 6



RADIATED EMISSION TEST (Mode 1- POE) – Below 1GHz






Report No.: 150820E01 3 of 6



RADIATED EMISSION TEST (Mode 1- POE) – Above 1GHz







Report No.: 150820E01 4 of 6



RADIATED EMISSION TEST (Mode 2- Adapter) – Below 1GHz






Report No.: 150820E01 5 of 6



RADIATED EMISSION TEST (Mode 2- Adapter) – Above 1GHz





Report No.: 150820E01 6 of 6