



EMC Test Setup Photograph

Test Mode 1 (For Model: M4)

Description: Front View Conducted Emission Test Setup for Power Port



Test Mode 1 (For Model: M4)

Description: Back View Conducted Emission Test Setup for Power Port





Test Mode 2 (For Model: M4)

Description: Front View Conducted Emission Test Setup for Power Port



Test Mode 2 (For Model: M4)

Description: Back View Conducted Emission Test Setup for Power Port





Test Mode 3 (For Model: MI10)

Description: Front View Conducted Emission Test Setup for Power Port



Test Mode 3 (For Model: MI10)


Description: Back View Conducted Emission Test Setup for Power Port






Test Mode 1 (For Model: M4)

Description: Radiated Emission Test Setup (30MHz ~ 1GHz)



Test Mode 1 (For Model: M4)


Description: Radiated Emission Test Setup (1GHz ~ 18GHz)






Test Mode 2 (For Model: M4)

Description: Radiated Emission Test Setup (30MHz ~ 1GHz)



Test Mode 2 (For Model: M4)


Description: Radiated Emission Test Setup (1GHz ~ 18GHz)






Test Mode 3 (For Model: MI10)

Description: Radiated Emission Test Setup (30MHz ~ 1GHz)



Test Mode 3 (For Model: MI10)

Description: Radiated Emission Test Setup (1GHz ~ 18GHz)





RF Test Setup Photograph

Description: Front View Conducted Emission Test Setup for Power Port (For Model: M4)




Description: Back View Conducted Emission Test Setup for Power Port (For Model: M4)











Description: Radiated Emission Test Setup for Above 1GHz (For Model: M4)





Description: Front View Conducted Emission Test Setup for Power Port (For Model: MI10)




Description: Back View Conducted Emission Test Setup for Power Port (For Model: MI10)





Description: Radiated Emission Test Setup for Below 1GHz (For Model: MI10)



Description: Radiated Emission Test Setup for Above 1GHz (For Model: MI10)

