

No. 1 Workshop, M-10, Middle section, Science & Technology Park, Nanshan

District, Shenzhen, Guangdong, China 518057

Telephone: +86 (0) 755 2601 2053 Fax: +86 (0) 755 2671 0594 Report No.: SZEM140400173601

Email: ee.shenzhen@sgs.com Page: 1 of 104

# **FCC REPORT**

**Application No:** SZEM1404001736RF

Applicant: Bullitt Audio Ltd

Manufacturer: LOROM PRECISION INDUSTRY (SHENZHEN) CO., LTD LOROM PRECISION INDUSTRY (SHENZHEN) CO., LTD

**Product Name:** Ted Baker Bluetooth Speaker-Fastnet

Model No.(EUT): TED BAKER FASTNET Bluetooth Speaker Silver / Black Add Model No.: TED BAKER FASTNET Bluetooth Speaker Silver / Tan

TED BAKER FASTNET Bluetooth Speaker Champagne / White TED BAKER FASTNET Bluetooth Speaker Champagne / Nude

FCC ID: 2ACFRTFBTSITA00G0C1

**Standards:** 47 CFR Part 15, Subpart C (2013)

**Date of Receipt:** 2014-04-23

**Date of Test:** 2014-04-24 to 2014-04-25

**Date of Issue:** 2014-05-12

Test Result: PASS \*

\* In the configuration tested, the EUT complied with the standards specified above.

### Authorized Signature:



Jack Zhang EMC Laboratory Manager

The manufacturer should ensure that all products in series production are in conformity with the product sample detailed in this report. If the product in this report is used in any configuration other than that detailed in the report, the manufacturer must ensure the new system complies with all relevant standards. Any mention of SGS International Electrical Approvals or testing done by SGS International Electrical Approvals in connection with, distribution or use of the product described in this report must be approved by SGS International Electrical Approvals in writing.

The report must not be used by the client to claim product certification, approval, or endorsement by NVLAP, NIST, or any agency of the federal government. All test results in this report can be traceable to National or International Standards.



Report No.: SZEM140400173601

Page: 2 of 104

# 2 Version

Revision Record						
Version	Chapter	Date	Modifier	Remark		
00		2014-05-12		Original		

Authorized for issue by:		
Tested By	(Owen Zhou) /Project Engineer	2014-04-25  Date
Prepared By	Hedy Wen	2014-05-12
	(Hedy Wen) /Clerk	Date
Checked By	Emen-Li	2014-05-13
	(Emen Li) /Reviewer	Date

<sup>&</sup>quot;This document is issued by the Company subject to its General Conditions of Service printed overleaf, available on request or accessible at <a href="https://www.sgs.com/terms">www.sgs.com/terms</a> and conditions.htm</a> and, for electronic format documents, subject to Terms and Conditions for Electronic Documents at <a href="https://www.sgs.com/terms">www.sgs.com/terms</a> e-document.htm</a>. Attention is drawn to the limitation of liability, indemnification and jurisdiction issues defined therein. Any holder of this document is advised that information contained hereon reflects the Company's findings at the time of its intervention only and within the limits of Client's instructions, if any. The Company's sole responsibility is to its Client and this document does not exonerate parties to a transaction from exercising all their rights and obligations under the transaction documents. This document cannot be reproduced except in full, without prior written approval of the Company. Any unauthorized alteration, forgery or falsification of the content or appearance of this document is unlawful and offenders may be prosecuted to the fullest extent of the law. Unless otherwise stated the results shown in this test report refer only to the sample(s) tested and such sample(s) are retained for 90 days only."



Report No.: SZEM140400173601

Page: 3 of 104

# 3 Test Summary

Test Item	Test Requirement	Test method	Result
Antenna Requirement	47 CFR Part 15, Subpart C Section 15.203/15.247 (c)	ANSI C63.10 (2009)	PASS
AC Power Line Conducted Emission	47 CFR Part 15, Subpart C Section 15.207	ANSI C63.10 (2009)	PASS
Conducted Peak Output Power	47 CFR Part 15, Subpart C Section 15.247 (b)(1)	ANSI C63.10 (2009)	PASS
20dB Occupied Bandwidth	47 CFR Part 15, Subpart C Section 15.247 (a)(1)	ANSI C63.10 (2009)	PASS
Carrier Frequencies Separation	47 CFR Part 15, Subpart C Section 15.247 (a)(1)	ANSI C63.10 (2009)	PASS
Hopping Channel Number	47 CFR Part 15, Subpart C Section 15.247 (b)	ANSI C63.10 (2009)	PASS
Dwell Time	47 CFR Part 15, Subpart C Section 15.247 (a)(1)	ANSI C63.10 (2009)	PASS
Pseudorandom Frequency Hopping Sequence	47 CFR Part 15, Subpart C Section 15.247(b)(4)&TCB Exclusion List (7 July 2002)	ANSI C63.10 (2009)	PASS
Band-edge for RF Conducted Emissions	47 CFR Part 15, Subpart C Section 15.247(d)	ANSI C63.10 (2009)	PASS
RF Conducted Spurious Emissions	47 CFR Part 15, Subpart C Section 15.247(d)	ANSI C63.10 (2009)	PASS
Radiated Spurious emissions	47 CFR Part 15, Subpart C Section 15.205/15.209	ANSI C63.10 (2009)	PASS
Restricted bands around fundamental frequency (Radiated Emission)	47 CFR Part 15, Subpart C Section 15.205/15.209	ANSI C63.10 (2009)	PASS

Remark:

Model No.: TED BAKER FASTNET Bluetooth Speaker Silver / Black

TED BAKER FASTNET Bluetooth Speaker Silver / Tan

TED BAKER FASTNET Bluetooth Speaker Champagne / White

TED BAKER FASTNET Bluetooth Speaker Champagne / Nude

Only the model TED BAKER FASTNET Bluetooth Speaker Silver / Black was tested, since the electrical circuit design, layout, components used and internal wiring were identical for the above models, with difference being model number and color.



Report No.: SZEM140400173601

Page: 4 of 104

# 4 Contents

			Page
1	CO	OVER PAGE	1
2	VE	RSION	2
		ST SUMMARY	
3			
4	CO	ONTENTS	4
5	GE	ENERAL INFORMATION	5
	5.1	CLIENT INFORMATION	5
	5.2	GENERAL DESCRIPTION OF EUT	
	5.3	TEST ENVIRONMENT	
	5.4	DESCRIPTION OF SUPPORT UNITS	
	5.5	TEST LOCATION	7
	5.6	TEST FACILITY	
	5.7	DEVIATION FROM STANDARDS	
	5.8	ABNORMALITIES FROM STANDARD CONDITIONS	
	5.9	OTHER INFORMATION REQUESTED BY THE CUSTOMER	
	5.10	EQUIPMENT LIST	
6	TE	ST RESULTS AND MEASUREMENT DATA	12
	6.1	ANTENNA REQUIREMENT	12
	6.2	CONDUCTED EMISSIONS	
	6.3	CONDUCTED PEAK OUTPUT POWER	
	6.4	20DB OCCUPY BANDWIDTH	
	6.5	CARRIER FREQUENCIES SEPARATION	
	6.6	HOPPING CHANNEL NUMBER	
	6.7 6.8	DWELL TIME  BAND-EDGE FOR RF CONDUCTED EMISSIONS	
	6.9	Spurious RF Conducted Emissions	
	6.10	PSEUDORANDOM FREQUENCY HOPPING SEQUENCE	
	6.11	RADIATED SPURIOUS EMISSION	
		11.1 Radiated Emission below 1GHz	
		11.2 Transmitter Emission above 1GHz	
		RESTRICTED BANDS AROUND FUNDAMENTAL FREQUENCY	



Report No.: SZEM140400173601

Page: 5 of 104

# 5 General Information

#### 5.1 Client Information

Applicant:	Bullitt Audio Ltd
Address of Applicant:	4 The Aquarium, 1-7 King Street, Reading, RG1 2AN, UK
Manufacturer:	LOROM PRECISION INDUSTRY (SHENZHEN) CO., LTD
Address of Manufacturer:	Fu Hai Da Dao (Boulevard) West, Tong Fu Yu Industrial Park, Xin Ho Village, Fu Yong Town, Bao An District, Shenzhen, Guangdong, China
Factory:	LOROM PRECISION INDUSTRY (SHENZHEN) CO., LTD
Address of Factory:	Fu Hai Da Dao (Boulevard) West, Tong Fu Yu Industrial Park, Xin Ho Village, Fu Yong Town, Bao An District, Shenzhen, Guangdong, China

# 5.2 General Description of EUT

Product Name:	Ted Baker Bluetooth Speaker-Fastnet				
Model No.:	TED BAKER FASTNET Bluetooth Speaker Silver / Black,				
	TED BAKER FASTNET Bluetooth Speaker Silver / Tan				
	TED BAKER FASTNET Bluetooth Speaker Champagne / White				
	TED BAKER FASTNET Bluetooth Speaker Champagne / Nude				
Operation Frequency:	2402MHz~2480MHz				
Bluetooth Version:	V3.0 (With EDR)				
Modulation Technique:	Frequency Hopping Spread Spectrum(FHSS)				
Modulation Type:	GFSK, π/4DQPSK, 8DPSK				
Number of Channel:	79				
Hopping Channel Type:	Adaptive Frequency Hopping systems				
Sample Type:	Portable production				
EUT Function:	Ted Baker Bluetooth Speaker Fastnet				
Test Power Grade:	255,55 (manufacturer declare)				
Test Software of EUT:	CSR BlueSuite (manufacturer declare)				
Antenna Type:	Integral				
Antenna Gain:	-0.67dBi				
Adapter:	Model No.: GQ07-050150-AU				
	Input: AC 100-240V 50/60Hz 0.3A MAX				
	Output: DC 5.0V 1.5A				
Battery:	3.7V 1800mAh (Li-ion Rechargeable Battery)				
Tost Voltago:	AC 120V 60Hz				
Test Voltage:	DC 3.7V battery fully charged				
USB charging cable:	151cm (Shielded with one core)				



Report No.: SZEM140400173601

Page: 6 of 104

Operation Frequency each of channel							
Channel	Frequency	Channel	Frequency	Channel	Frequency	Channel	Frequency
1	2402MHz	21	2422MHz	41	2442MHz	61	2462MHz
2	2403MHz	22	2423MHz	42	2443MHz	62	2463MHz
3	2404MHz	23	2424MHz	43	2444MHz	63	2464MHz
4	2405MHz	24	2425MHz	44	2445MHz	64	2465MHz
5	2406MHz	25	2426MHz	45	2446MHz	65	2466MHz
6	2407MHz	26	2427MHz	46	2447MHz	66	2467MHz
7	2408MHz	27	2428MHz	47	2448MHz	67	2468MHz
8	2409MHz	28	2429MHz	48	2449MHz	68	2469MHz
9	2410MHz	29	2430MHz	49	2450MHz	69	2470MHz
10	2411MHz	30	2431MHz	50	2451MHz	70	2471MHz
11	2412MHz	31	2432MHz	51	2452MHz	71	2472MHz
12	2413MHz	32	2433MHz	52	2453MHz	72	2473MHz
13	2414MHz	33	2434MHz	53	2454MHz	73	2474MHz
14	2415MHz	34	2435MHz	54	2455MHz	74	2475MHz
15	2416MHz	35	2436MHz	55	2456MHz	75	2476MHz
16	2417MHz	36	2437MHz	56	2457MHz	76	2477MHz
17	2418MHz	37	2438MHz	57	2458MHz	77	2478MHz
18	2419MHz	38	2439MHz	58	2459MHz	78	2479MHz
19	2420MHz	39	2440MHz	59	2460MHz	79	2480MHz
20	2421MHz	40	2441MHz	60	2461MHz		

#### Note:

In section 15.31(m), regards to the operating frequency range over 10 MHz, the Lowest frequency, the middle frequency, and the highest frequency of channel were selected to perform the test, and the selected channel see below:

Channel	Frequency	
The Lowest channel	2402MHz	
The Middle channel	2441MHz	
The Highest channel	2480MHz	



Report No.: SZEM140400173601

Page: 7 of 104

### 5.3 Test Environment

Operating Environment:				
Temperature:	21.0 °C			
Humidity:	50 % RH			
Atmospheric Pressure:	1010 mbar			

# 5.4 Description of Support Units

The EUT has been tested independently.

### 5.5 Test Location

All tests were performed at:

SGS-CSTC Standards Technical Services Co., Ltd., Shenzhen Branch E&E Lab,

No. 1 Workshop, M-10, Middle Section, Science & Technology Park, Shenzhen, Guangdong, China. 518057.

Tel: +86 755 2601 2053 Fax: +86 755 2671 0594

No tests were sub-contracted.



Report No.: SZEM140400173601

Page: 8 of 104

# 5.6 Test Facility

The test facility is recognized, certified, or accredited by the following organizations:

#### CNAS (No. CNAS L2929)

CNAS has accredited SGS-CSTC Standards Technical Services Co., Ltd. Shenzhen Branch EMC Lab to ISO/IEC 17025:2005 General Requirements for the Competence of Testing and Calibration Laboratories (CNAS-CL01 Accreditation Criteria for the Competence of Testing and Calibration Laboratories) for the competence in the field of testing.

#### VCCI

The 3m Semi-anechoic chamber, Full-anechoic Chamber and Shielded Room (7.5m x 4.0m x 3.0m) of SGS-CSTC Standards Technical Services Co., Ltd. have been registered in accordance with the Regulations for Voluntary Control Measures with Registration No.: R-2197, G-416, T-1153 and C-2383 respectively.

#### FCC – Registration No.: 556682

SGS-CSTC Standards Technical Services Co., Ltd., Shenzhen EMC Laboratory has been registered and fully described in a report filed with the (FCC) Federal Communications Commission. The acceptance letter from the FCC is maintained in our files. Registration No.: 556682.

### Industry Canada (IC)

Two 3m Semi-anechoic chambers of SGS-CSTC Standards Technical Services Co., Ltd. have been registered by Certification and Engineering Bureau of Industry Canada for radio equipment testing with Registration No.: 4620C-1 & 4620C-2.

# 5.7 Deviation from Standards

None.

#### 5.8 Abnormalities from Standard Conditions

None.

# 5.9 Other Information Requested by the Customer

None.



Report No.: SZEM140400173601

Page: 9 of 104

# 5.10 Equipment List

	Conducted Emission					
Item	Test Equipment	Manufacturer	Model No.	Inventory No.	Cal.Due date (yyyy-mm-dd)	
1	Shielding Room	ZhongYu Electron	GB-88	SEL0042	2014-06-10	
2	LISN	Rohde & Schwarz	ENV216	SEL0152	2014-10-24	
3	LISN	ETS-LINDGREN	3816/2	SEL0021	2014-05-16	
4	8 Line ISN	Fischer Custom Communications Inc.	FCC-TLISN- T8-02	SEL0162	2014-11-10	
5	4 Line ISN	Fischer Custom Communications Inc.	FCC-TLISN- T4-02	SEL0163	2014-11-10	
6	2 Line ISN	Fischer Custom Communications Inc.	FCC-TLISN- T2-02	SEL0164	2014-11-10	
7	EMI Test Receiver	Rohde & Schwarz	ESCI	SEL0022	2014-05-16	
8	Coaxial Cable	SGS	N/A	SEL0025	2014-05-29	
9	DC Power Supply	Zhao Xin	RXN-305D	SEL0117	2014-10-24	
10	Humidity/ Temperature Indicator	Shanhai Qixiang	ZJ1-2B	SEL0103	2014-10-24	
11	Barometer	Chang Chun	DYM3	SEL0088	2014-05-24	



Report No.: SZEM140400173601

Page: 10 of 104

RE in Chamber					
Item	Test Equipment	Manufacturer	Model No.	Inventory No.	Cal.Due date (yyyy-mm-dd)
1	3m Semi-Anechoic Chamber	ETS-LINDGREN	N/A	SEL0017	2014-06-10
2	EMI Test Receiver	Rohde & Schwarz	ESIB26	SEL0023	2014-05-16
3	EMI Test software	AUDIX	E3	SEL0050	N/A
4	BiConiLog Antenna (26-3000MHz)	ETS-LINDGREN	3142C	SEL0015	2014-10-24
5	Double-ridged horn (1-18GHz)	ETS-LINDGREN	3117	SEL0006	2014-10-24
6	Horn Antenna (18-26GHz)	ETS-LINDGREN	3160	SEL0076	2014-10-24
7	Pre-amplifier (0.1-1300MHz)	Agilent Technologies	8447D	SEL0053	2014-05-16
8	Pre-Amplifier (0.1-26.5GHz)	Compliance Directions Systems Inc.	PAP-0126	SEL0168	2014-10-24
9	Coaxial cable	SGS	N/A	SEL0027	2014-05-29
10	Coaxial cable	SGS	N/A	SEL0189	2014-05-29
11	Coaxial cable	SGS	N/A	SEL0121	2014-05-29
12	Coaxial cable	SGS	N/A	SEL0178	2014-05-29
13	Band filter	Amindeon	82346	SEL0094	2014-05-16
14	Barometer	Chang Chun	DYM3	SEL0088	2014-05-24
15	DC Power Supply	Zhao Xin	RXN-305D	SEL0117	2014-10-24
16	Humidity/ Temperature Indicator	Shanhai Qixiang	ZJ1-2B	SEL0103	2014-10-24
17	Signal Generator (10M-27GHz)	Rohde & Schwarz	SMR27	SEL0067	2014-05-16
18	Signal Generator	Rohde & Schwarz	SMY01	SEL0155	2014-10-24
19	Loop Antenna	Beijing Daze	ZN30401	SEL0203	2014-06-04



Report No.: SZEM140400173601

Page: 11 of 104

	RF connected test				
Item	Test Equipment	Manufacturer	Model No.	Inventory No.	Cal.Due date (yyyy-mm-dd)
1	DC Power Supply	Zhao Xin	RXN-305D	SEL0117	2014-10-24
2	Humidity/ Temperature Indicator	HYGRO	ZJ1-2B	SEL0033	2014-10-24
3	Spectrum Analyzer	Rohde & Schwarz	FSP	SEL0154	2014-10-24
4	Coaxial cable	SGS	N/A	SEL0178	2014-05-29
5	Coaxial cable	SGS	N/A	SEL0179	2014-05-29
6	Barometer	ChangChun	DYM3	SEL0088	2014-05-24
7	Signal Generator	Rohde & Schwarz	SML03	SEL0068	2014-05-16
8	Band filter	amideon	82346	SEL0094	2014-05-16
9	POWER METER	R&S	NRVS	SEL0144	2014-10-24
10	Attenuator	Beijin feihang taida	TST-2-6dB	SEL0205	2014-05-16
11	Power Divider(splitter)	Agilent Technologies	11636B	SEL0130	2014-10-24

Note: The calibration interval is one year, all the instruments are valid.



Report No.: SZEM140400173601

Page: 12 of 104

# 6 Test results and Measurement Data

# 6.1 Antenna Requirement

Standard requirement: 47 CFR Part 15C Section 15.203 /247(c)

15.203 requirement:


An intentional radiator shall be designed to ensure that no antenna other than that furnished by the responsible party shall be used with the device. The use of a permanently attached antenna or of an antenna that uses a unique coupling to the intentional radiator, the manufacturer may design the unit so that a broken antenna can be replaced by the user, but the use of a standard antenna jack or electrical connector is prohibited.

15.247(b) (4) requirement:

The conducted output power limit specified in paragraph (b) of this section is based on the use of antennas with directional gains that do not exceed 6 dBi. Except as shown in paragraph (c) of this section, if transmitting antennas of directional gain greater than 6 dBi are used, the conducted output power from the intentional radiator shall be reduced below the stated values in paragraphs (b)(1), (b)(2), and (b)(3) of this section, as appropriate, by the amount in dB that the directional gain of the antenna exceeds 6 dBi.

#### **EUT Antenna:**

The antenna is integrated on the main PCB and no consideration of replacement. The best case gain of the antenna is -0.67dBi.





Report No.: SZEM140400173601

Page: 13 of 104

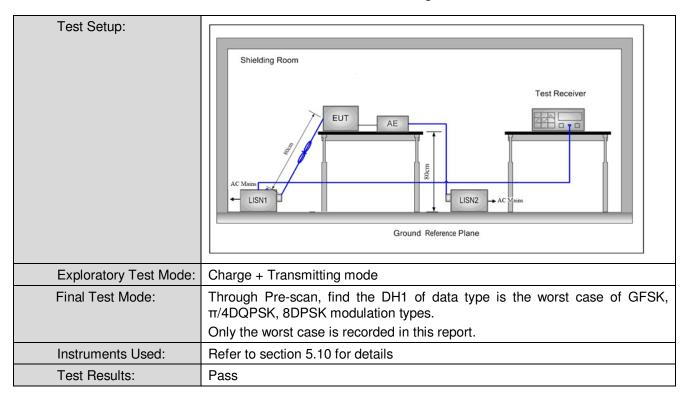
### 6.2 Conducted Emissions

Test Requirement:	47 CFR Part 15C Section 15.207				
Test Method:	ANSI C63.10: 2009				
Test Frequency Range:	150kHz to 30MHz				
Limit:	Limit (dBuV)				
	Frequency range (MHz)	Quasi-peak	Average		
	0.15-0.5	66 to 56*	56 to 46*		
	0.5-5	56	46		
	5-30	60	50		
	* Decreases with the logarithm	n of the frequency.		•	
Test Procedure:	<ol> <li>The mains terminal disturtions</li> <li>room.</li> </ol>	bance voltage test was	s conducted in a ship	elded	
	· ·				



Report No.: SZEM140400173601

Page: 14 of 104





Report No.: SZEM140400173601

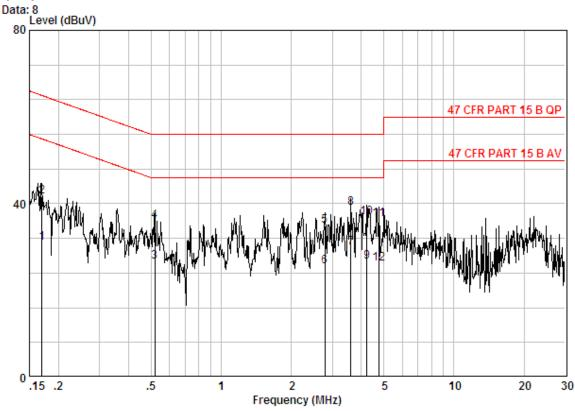
Page: 15 of 104

#### **Measurement Data**

An initial pre-scan was performed on the live and neutral lines with peak detector.

Quasi-Peak and Average measurement were performed at the frequencies with maximized peak emission were detected.





Site : Shielding Room

Condition : 47 CFR PART 15 B QP CE LINE

Job No. : 1736RF Test mode : Charge + TX

			Capie	LISN	Read		Limit	Over	
		Freq	Loss	Factor	Level	Level	Line	Limit	Remark
		MHz	dB	dB	dBuV	dBuV	dBuV	dB	
1		0.16944	0.02	9.70	21.28	31.00	54.99	-23.99	Average
2		0.16944	0.02	9.70	31.94	41.66	64.99	-23.33	QP
3		0.51824	0.01	9.80	16.73	26.54	46.00	-19.46	Average
4		0.51824	0.01	9.80	26.16	35.97	56.00	-20.03	QP
5		2.794	0.02	9.84	25.11	34.96	56.00	-21.04	QP
6		2.794	0.02	9.84	15.72	25.58	46.00	-20.42	Average
7	@	3.603	0.02	9.86	19.88	29.76	46.00	-16.24	Average
8		3.603	0.02	9.86	29.22	39.11	56.00	-16.89	QP
9		4.224	0.01	9.88	16.72	26.62	46.00	-19.38	Average
10		4.224	0.01	9.88	26.85	36.75	56.00	-19.25	QP
11		4.772	0.01	9.89	26.41	36.32	56.00	-19.68	QP
12		4.772	0.01	9.89	16.34	26.24	46.00	-19.76	Average

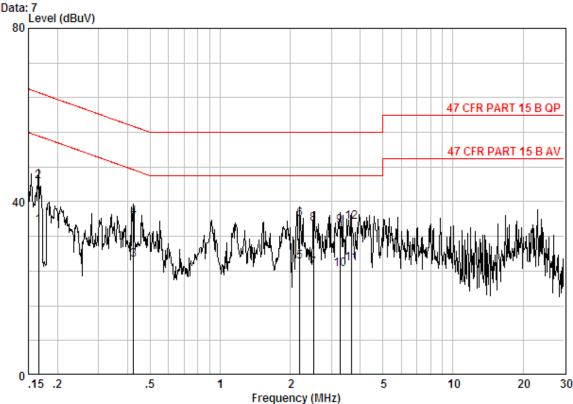




Report No.: SZEM140400173601

Page: 16 of 104

#### Neutral line:



Site : Shielding Room

Condition : 47 CFR PART 15 B QP CE NEUTRAL

Job No. : 1736RF Test mode : Charge + TX

		Cable	LISN	Read		Limit	Over	
	Freq	Loss	Factor	Level	Level	Line	Limit	Remark
	MHz	dB	dB	dBuV	dBuV	dBuV	dB	
1	0.16589	0.02	9.70	24.67	34.39	55.16	-20.78	Average
2	0.16589	0.02	9.70	34.88	44.60	65.16	-20.57	QP
3	0.42373	0.01	9.80	16.72	26.53	47.37	-20.84	Average
4	0.42373	0.01	9.80	26.70	36.51	57.37	-20.87	QP
5	2.201	0.02	9.81	16.28	26.11	46.00	-19.89	Average
6	2.201	0.02	9.81	26.07	35.90	56.00	-20.10	QP
7	2.513	0.02	9.82	14.74	24.58	46.00	-21.42	Average
8	2.513	0.02	9.82	24.95	34.80	56.00	-21.20	QP
9	3.276	0.02	9.85	24.61	34.49	56.00	-21.51	QP
10	3.276	0.02	9.85	14.65	24.52	46.00	-21.48	Average
11	3.661	0.02	9.87	15.82	25.70	46.00	-20.30	Average
12	3.661	0.02	9.87	25.40	35.28	56.00	-20.72	QP

#### Notes:

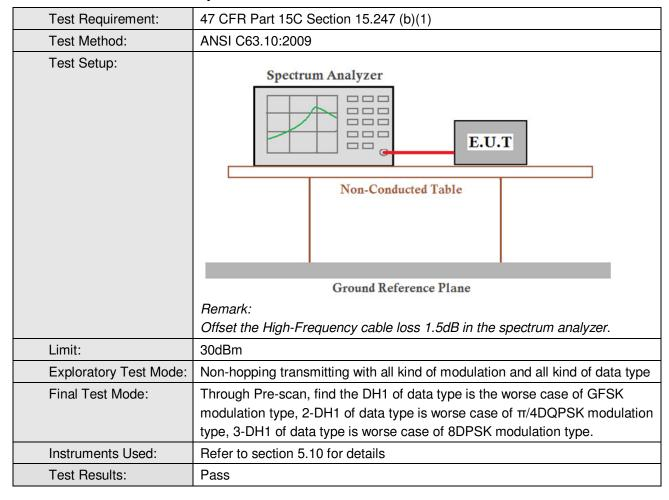
- 1. The following Quasi-Peak and Average measurements were performed on the EUT:
- 2. Final Test Level = Receiver Reading + LISN Factor + Cable Loss.



Report No.: SZEM140400173601

Page: 17 of 104

# 6.3 Conducted Peak Output Power





Report No.: SZEM140400173601

Page: 18 of 104

#### **Measurement Data**

mododiomont Buta						
GFSK mode						
Test channel	Peak Output Power (dBm)	Limit (dBm)	Result			
Lowest	2.65	30.00	Pass			
Middle	2.85	30.00	Pass			
Highest	2.08	30.00	Pass			
	π/4DQPSK m	node				
Test channel	Peak Output Power (dBm)	Limit (dBm)	Result			
Lowest	0.79	30.00	Pass			
Middle	1.16	30.00	Pass			
Highest	Highest 0.44		Pass			
	8DPSK mode					
Test channel	Peak Output Power (dBm)	Limit (dBm)	Result			
Lowest	1.17	30.00	Pass			
Middle	1.57	30.00	Pass			
Highest	0.86	30.00	Pass			

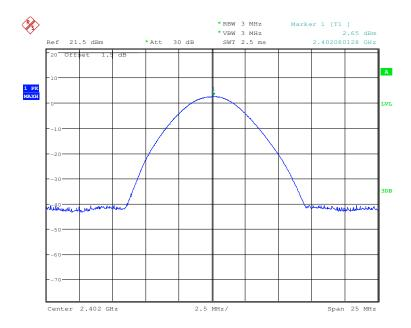


Report No.: SZEM140400173601

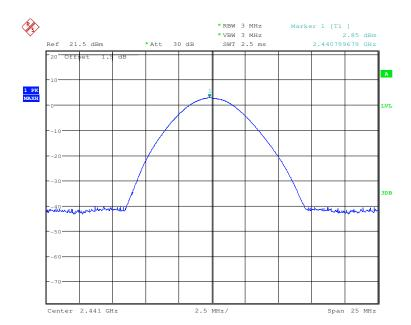
Page: 19 of 104

### Test plot as follows:

Test mode: GFSK Test channel: Lowest



Test mode: GFSK Test channel: Middle

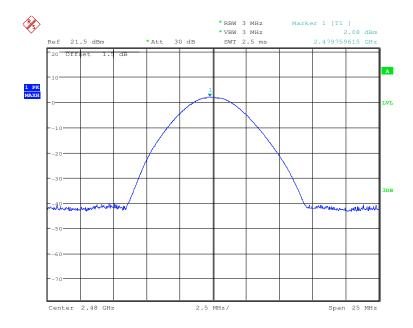




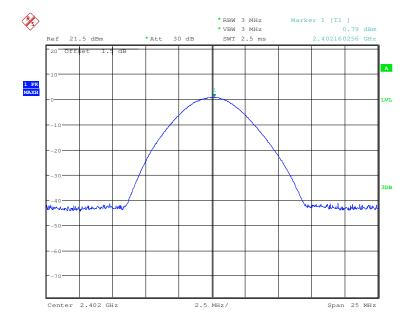
Report No.: SZEM140400173601

Page: 20 of 104

Test mode: GFSK Test channel: Highest





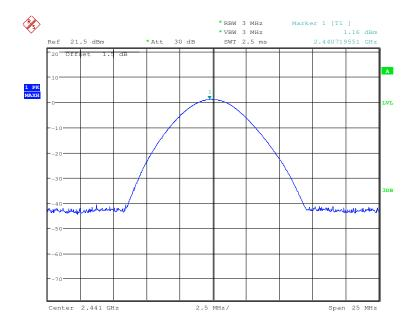




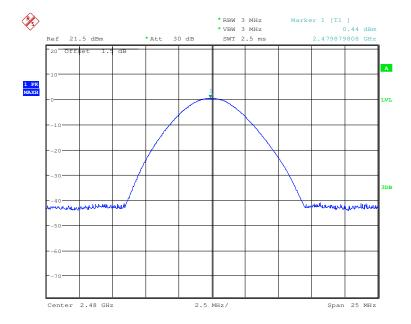
Report No.: SZEM140400173601

Page: 21 of 104

Test mode: π/4DQPSK Test channel: Middle





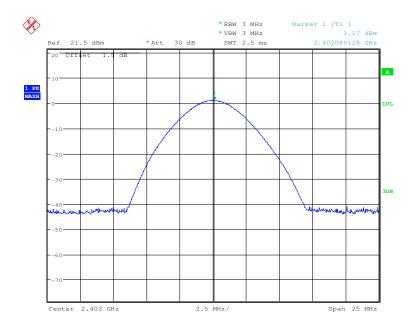




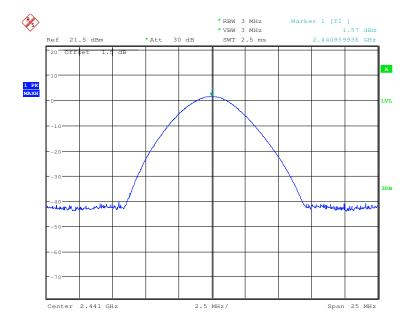
Report No.: SZEM140400173601

Page: 22 of 104

Test mode: 8DPSK Test channel: Lowest





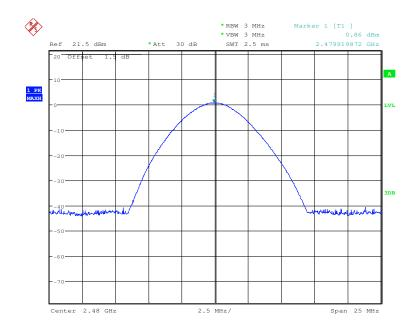




Report No.: SZEM140400173601

Page: 23 of 104

Test mode: 8DPSK Test channel: Highest

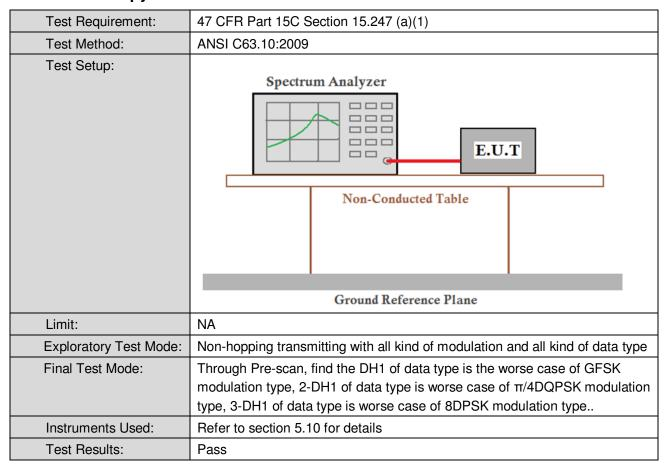




Report No.: SZEM140400173601

Page: 24 of 104

# 6.4 20dB Occupy Bandwidth



#### **Measurement Data**

Tost shannel		20dB Occupy Bandwidth (kHz)			
	Test channel	GFSK	π/4DQPSK	8DPSK	
	Lowest	894.230769231	1221.153846	1211.538462	
	Middle	899.038461539	1225.961538	1216.346154	
	Highest	894.230769231	1225.961538	1235.576923	

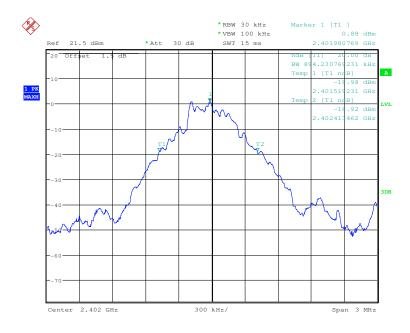


Report No.: SZEM140400173601

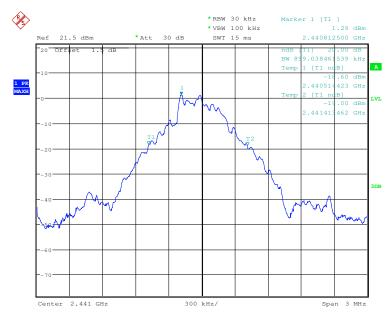
Page: 25 of 104

# Test plot as follows:

Test mode: GFSK Test channel: Lowest



Test mode: GFSK Test channel: Middle



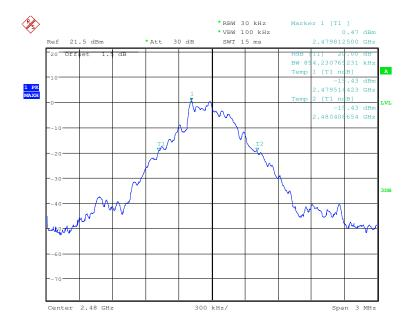




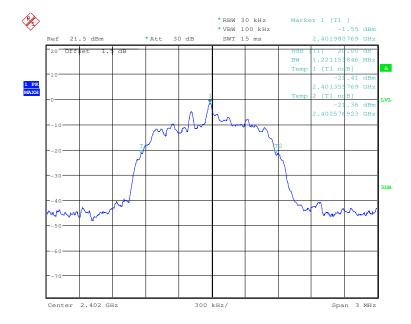
Report No.: SZEM140400173601

Page: 26 of 104

Test mode: GFSK Test channel: Highest





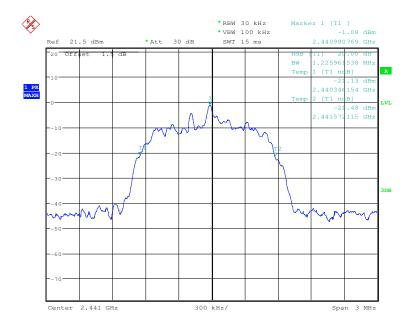




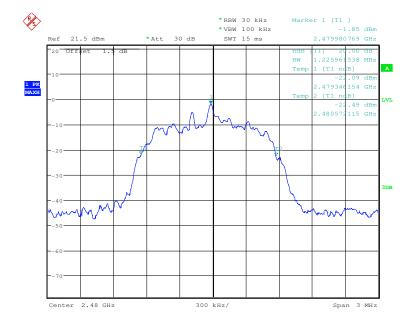
Report No.: SZEM140400173601

Page: 27 of 104

Test mode: π/4DQPSK Test channel: Middle





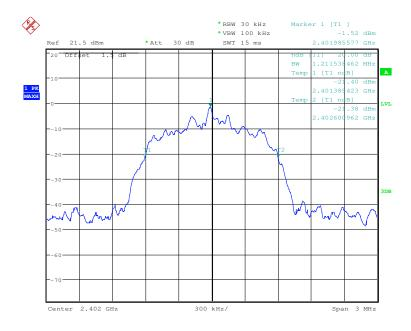




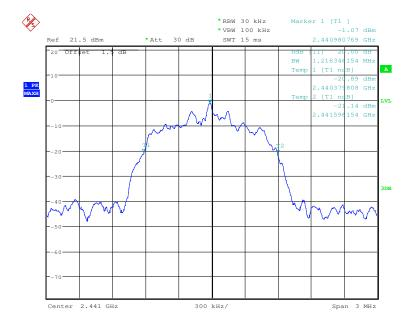
Report No.: SZEM140400173601

Page: 28 of 104

Test mode: 8DPSK Test channel: Lowest





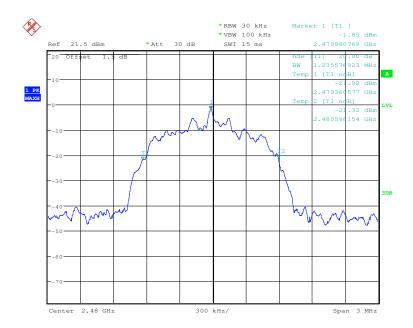




Report No.: SZEM140400173601

Page: 29 of 104

Test mode: 8DPSK Test channel: Highest

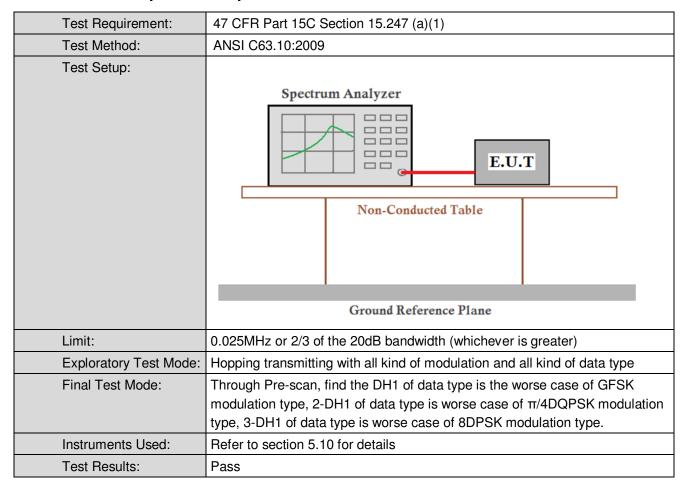




Report No.: SZEM140400173601

Page: 30 of 104

# 6.5 Carrier Frequencies Separation





Report No.: SZEM140400173601

Page: 31 of 104

#### **Measurement Data**

GFSK mode					
Test channel	Carrier Frequencies Separation (kHz)	Limit (kHz)	Result		
Lowest	1002	≥824	Pass		
Middle	1002	≥824	Pass		
Highest	1002	≥824	Pass		
	π/4DQPSK m	ode			
Test channel	Carrier Frequencies Separation (kHz)	Limit (kHz)	Result		
Lowest	1002	≥824	Pass		
Middle	1002	≥824	Pass		
Highest 1002		≥824	Pass		
	8DPSK mod	de			
Test channel	Carrier Frequencies Separation (kHz)	Limit (kHz)	Result		
Lowest	1002	≥824	Pass		
Middle	1002	≥824	Pass		
Highest	1002	≥824	Pass		

Note: According to section 5.4,

Mode	20dB bandwidth (kHz) (worse case)	Limit (kHz) (Carrier Frequencies Separation)
GFSK	899.038461539	599
π/4DQPSK	1225.961538	817
8DPSK	1235.576923	824

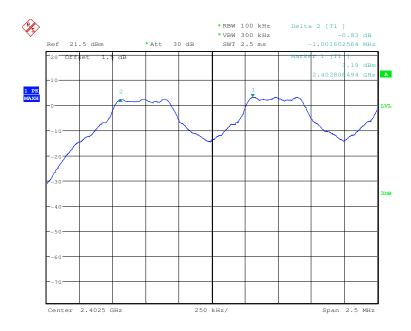


Report No.: SZEM140400173601

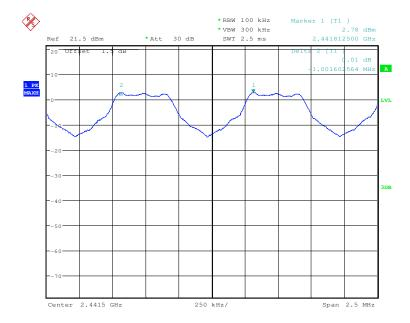
Page: 32 of 104

### Test plot as follows:

Test mode:	GFSK	Test channel:	Lowest
rest mode.	ai oik	rest charmer.	LOWCSI





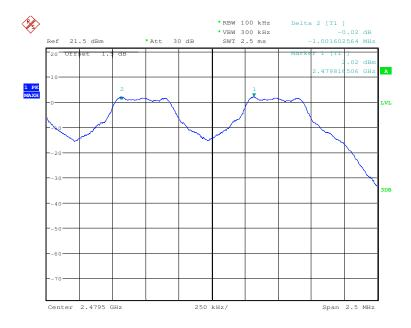




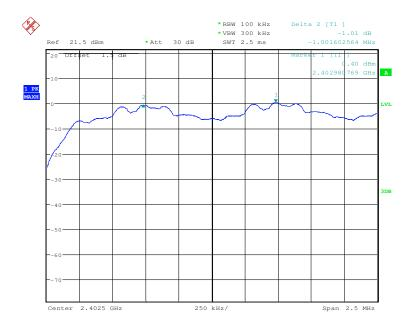
Report No.: SZEM140400173601

Page: 33 of 104

Test mode: GFSK Test channel: Highest







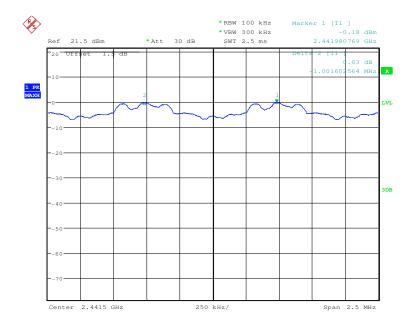
<sup>&</sup>quot;This document is issued by the Company subject to its General Conditions of Service printed overleaf, available on request or accessible at <a href="https://www.sgs.com/terms">www.sgs.com/terms</a> and conditions.htm</a> and, for electronic format documents, subject to Terms and Conditions for Electronic Documents at <a href="https://www.sgs.com/terms">www.sgs.com/terms</a> e-document.htm</a>. Attention is drawn to the limitation of liability, indemnification and jurisdiction issues defined therein. Any holder of this document is advised that information contained hereon reflects the Company's findings at the time of its intervention only and within the limits of Client's instructions, if any. The Company's sole responsibility is to its Client and this document does not exonerate parties to a transaction from exercising all their rights and obligations under the transaction documents. This document cannot be reproduced except in full, without prior written approval of the Company. Any unauthorized alteration, forgery or falsification of the content or appearance of this document is unlawful and offenders may be prosecuted to the fullest extent of the law. Unless otherwise stated the results shown in this test report refer only to the sample(s) tested and such sample(s) are retained for 90 days only."



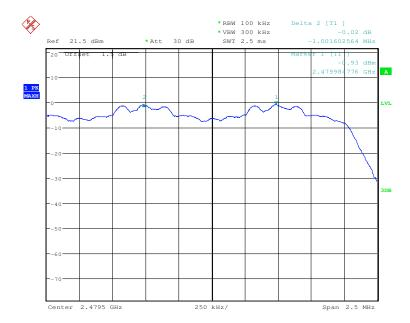
Report No.: SZEM140400173601

Page: 34 of 104

Test mode:  $\pi/4$ DQPSK Test channel: Middle





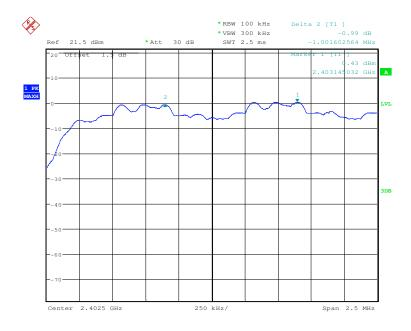




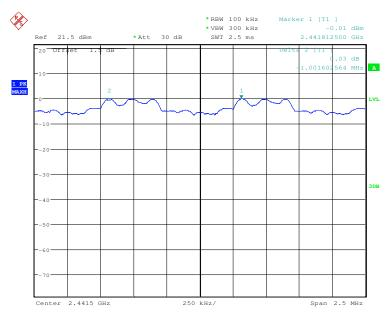
Report No.: SZEM140400173601

Page: 35 of 104

Test mode: 8DPSK Test channel: Lowest



Test mode:	8DPSK	Test channel:	Middle
	05. 0.	1 001 0114111011	·····aa.o



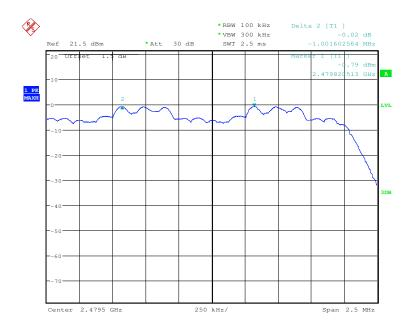




Report No.: SZEM140400173601

Page: 36 of 104

Test mode: 8DPSK Test channel: Highest

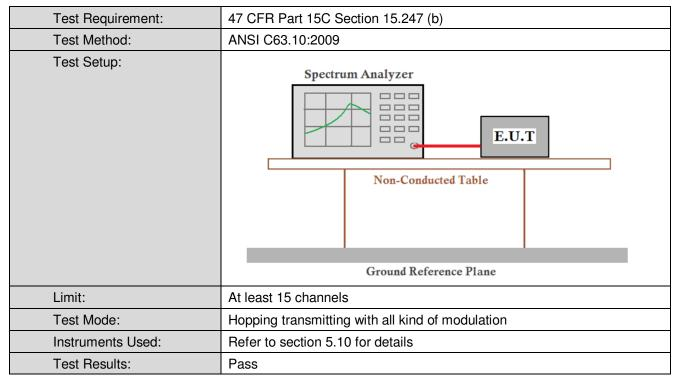




Report No.: SZEM140400173601

Page: 37 of 104

# 6.6 Hopping Channel Number



#### **Measurement Data**

Mode	Hopping channel numbers	Limit
GFSK	79	≥15
π/4DQPSK	79	≥15
8DPSK	79	≥15

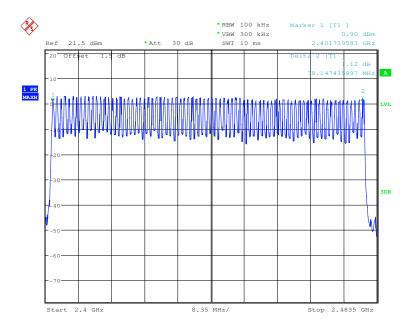


Report No.: SZEM140400173601

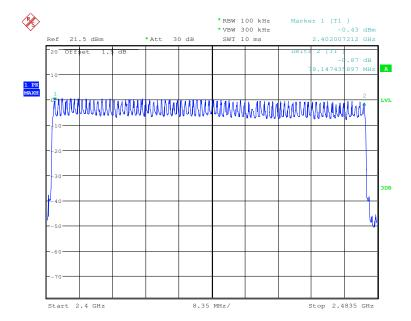
Page: 38 of 104

## Test plot as follows:

Test mode: GFSK



Test mode:  $\pi/4DQPSK$ 

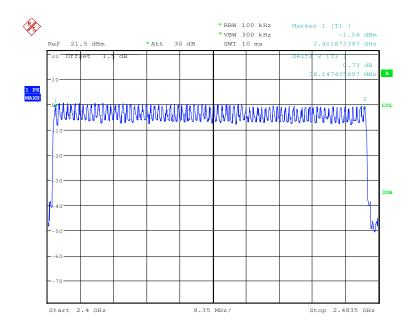




Report No.: SZEM140400173601

Page: 39 of 104

Test mode: 8DPSK

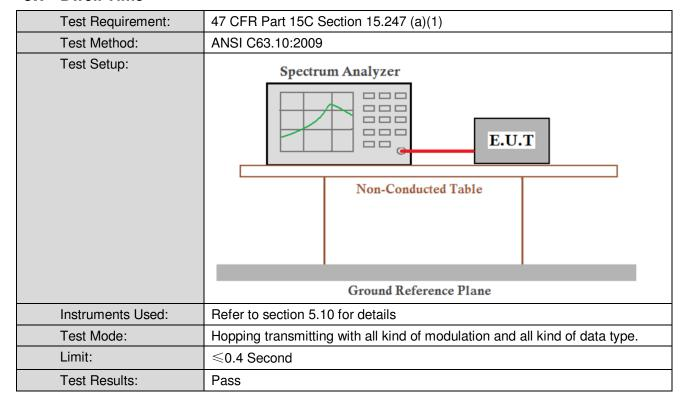




Report No.: SZEM140400173601

Page: 40 of 104

# 6.7 Dwell Time





Report No.: SZEM140400173601

Page: 41 of 104

#### **Measurement Data**

Mode	Packet	Dwell time (second)	Limit (second)
GFSK	DH1	0.12704	≤0.4
	DH3	0.26608	≤0.4
	DH5	0.34956	≤0.4
π/4DQPSK	2-DH1	0.12679	≤0.4
	2-DH3	0.30006	≤0.4
	2-DH5	0.34860	≤0.4
8DPSK	3-DH1	0.13088	≤0.4
	3-DH3	0.24885	≤0.4
	3-DH5	0.32131	≤0.4

#### **Test Result:**

The test period: T= 0.4 Second/Channel x 79 Channel = 31.6s

On (ms)\*total number=dwell time (ms)

The middle channel (2441MHz), as below:

DH1 time slot=0.397(ms)\*total number=127.04(ms)

DH3 time slot=1.663(ms)\* total number =266.08(ms)

DH5 time  $slot=2.913(ms)^*$  total number = 349.56(ms)

2-DH1 time slot=0.409(ms)\*total number=126.79(ms)

2-DH3 time slot=1.667 (ms)\* total number = 300.06(ms)

2-DH5 time slot=2.905(ms)\* total number = 348.60(ms)

3-DH1 time slot=0.409(ms)\*total number=130.88(ms)

3-DH3 time  $slot=1.659(ms)^*$  total number = 248.85(ms)

3-DH5 time slot=2.921(ms)\* total number = 321.31(ms)

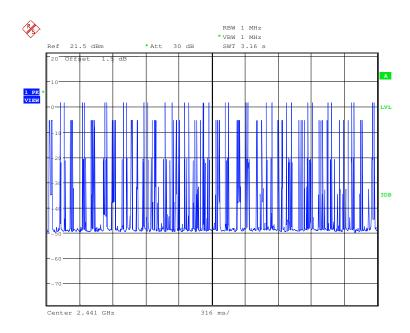


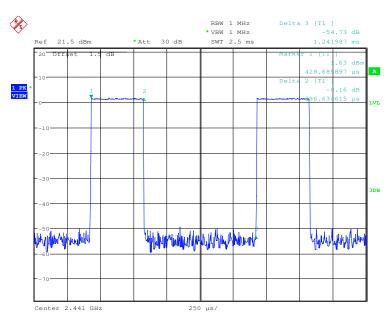
Report No.: SZEM140400173601

Page: 42 of 104

## Test plot as follows:

Test Packet:	DH1



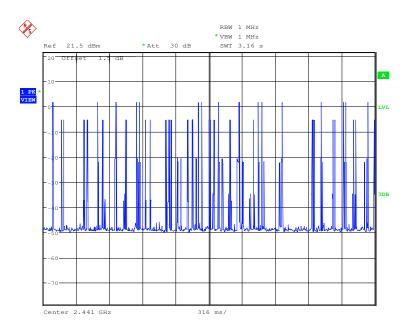


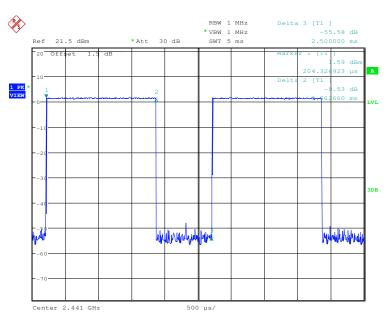


Report No.: SZEM140400173601

Page: 43 of 104

Test Packet: DH3






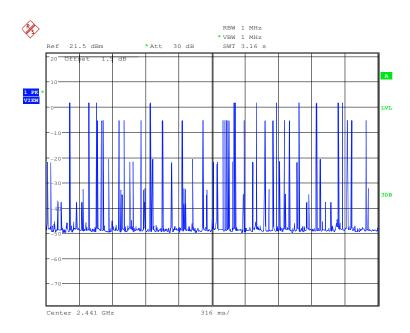
<sup>&</sup>quot;This document is issued by the Company subject to its General Conditions of Service printed overleaf, available on request or accessible at <a href="https://www.sgs.com/terms">www.sgs.com/terms</a> and conditions.htm</a> and, for electronic format documents, subject to Terms and Conditions for Electronic Documents at <a href="https://www.sgs.com/terms">www.sgs.com/terms</a> e-document.htm</a>. Attention is drawn to the limitation of liability, indemnification and jurisdiction issues defined therein. Any holder of this document is advised that information contained hereon reflects the Company's findings at the time of its intervention only and within the limits of Client's instructions, if any. The Company's sole responsibility is to its Client and this document does not exonerate parties to a transaction from exercising all their rights and obligations under the transaction documents. This document cannot be reproduced except in full, without prior written approval of the Company. Any unauthorized alteration, forgery or falsification of the content or appearance of this document is unlawful and offenders may be prosecuted to the fullest extent of the law. Unless otherwise stated the results shown in this test report refer only to the sample(s) tested and such sample(s) are retained for 90 days only."

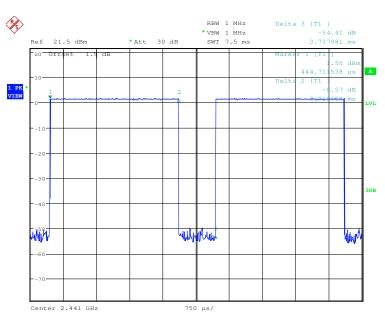


Report No.: SZEM140400173601

Page: 44 of 104







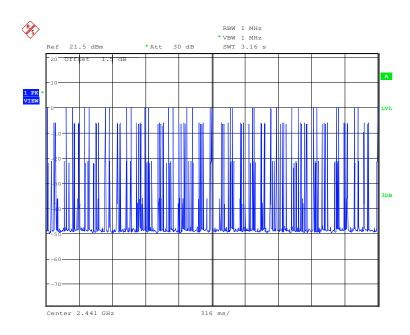
<sup>&</sup>quot;This document is issued by the Company subject to its General Conditions of Service printed overleaf, available on request or accessible at <a href="https://www.sgs.com/terms">www.sgs.com/terms</a> and conditions.htm and, for electronic format documents, subject to Terms and Conditions for Electronic Documents at <a href="https://www.sgs.com/terms.e-document.htm">www.sgs.com/terms.e-document.htm</a>. Attention is drawn to the limitation of liability, indemnification and jurisdiction issues defined therein. Any holder of this document is advised that information contained hereon reflects the Company's findings at the time of its intervention only and within the limits of Client's instructions, if any. The Company's sole responsibility is to its Client and this document does not exonerate parties to a transaction from exercising all their rights and obligations under the transaction documents. This document cannot be reproduced except in full, without prior written approval of the Company. Any unauthorized alteration, forgery or falsification of the content or appearance of this document is unlawful and offenders may be prosecuted to the fullest extent of the law. Unless otherwise stated the results shown in this test report refer only to the sample(s) tested and such sample(s) are retained for 90 days only."

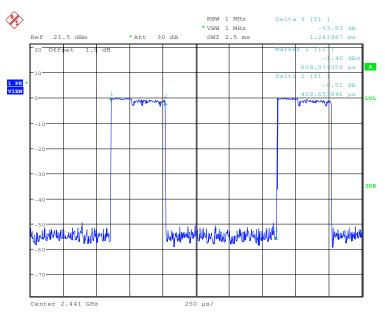


Report No.: SZEM140400173601

Page: 45 of 104

Test Packet: 2-DH1





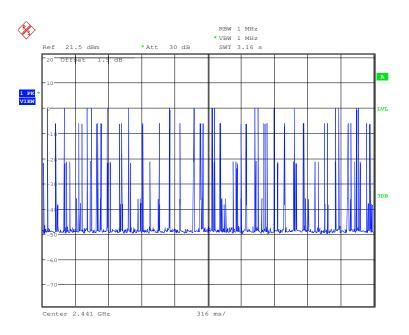


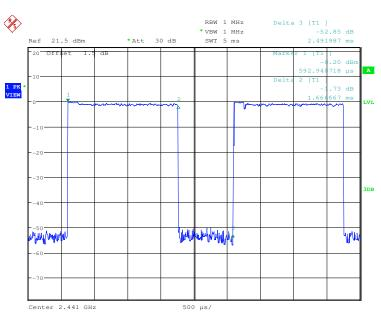


Report No.: SZEM140400173601

Page: 46 of 104







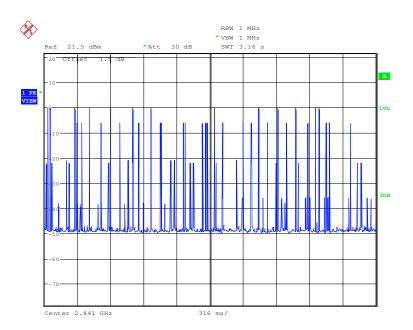
<sup>&</sup>quot;This document is issued by the Company subject to its General Conditions of Service printed overleaf, available on request or accessible at <a href="https://www.sgs.com/terms">www.sgs.com/terms</a> and conditions.htm and, for electronic format documents, subject to Terms and Conditions for Electronic Documents at <a href="https://www.sgs.com/terms.e-document.htm">www.sgs.com/terms.e-document.htm</a>. Attention is drawn to the limitation of liability, indemnification and jurisdiction issues defined therein. Any holder of this document is advised that information contained hereon reflects the Company's findings at the time of its intervention only and within the limits of Client's instructions, if any. The Company's sole responsibility is to its Client and this document does not exonerate parties to a transaction from exercising all their rights and obligations under the transaction documents. This document cannot be reproduced except in full, without prior written approval of the Company. Any unauthorized alteration, forgery or falsification of the content or appearance of this document is unlawful and offenders may be prosecuted to the fullest extent of the law. Unless otherwise stated the results shown in this test report refer only to the sample(s) tested and such sample(s) are retained for 90 days only."

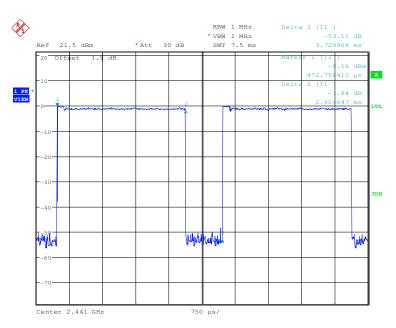


Report No.: SZEM140400173601

Page: 47 of 104

Test Packet: 2-DH5



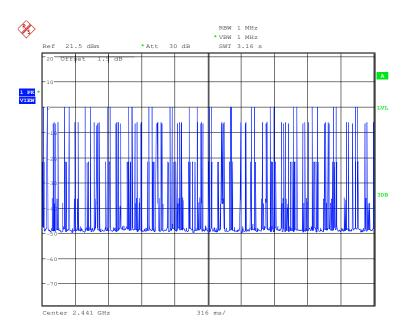


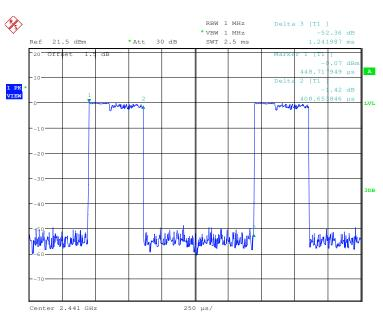


Report No.: SZEM140400173601

Page: 48 of 104







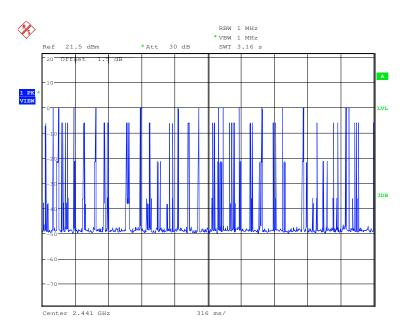
<sup>&</sup>quot;This document is issued by the Company subject to its General Conditions of Service printed overleaf, available on request or accessible at <a href="https://www.sgs.com/terms">www.sgs.com/terms</a> and conditions.htm and, for electronic format documents, subject to Terms and Conditions for Electronic Documents at <a href="https://www.sgs.com/terms.e-document.htm">www.sgs.com/terms.e-document.htm</a>. Attention is drawn to the limitation of liability, indemnification and jurisdiction issues defined therein. Any holder of this document is advised that information contained hereon reflects the Company's findings at the time of its intervention only and within the limits of Client's instructions, if any. The Company's sole responsibility is to its Client and this document does not exonerate parties to a transaction from exercising all their rights and obligations under the transaction documents. This document cannot be reproduced except in full, without prior written approval of the Company. Any unauthorized alteration, forgery or falsification of the content or appearance of this document is unlawful and offenders may be prosecuted to the fullest extent of the law. Unless otherwise stated the results shown in this test report refer only to the sample(s) tested and such sample(s) are retained for 90 days only."

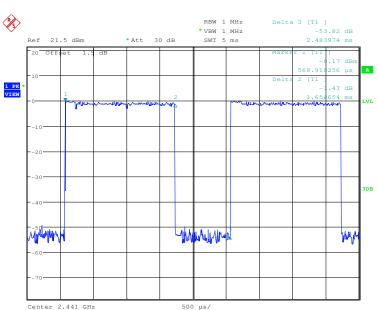


Report No.: SZEM140400173601

Page: 49 of 104

Test Packet: 3-DH3




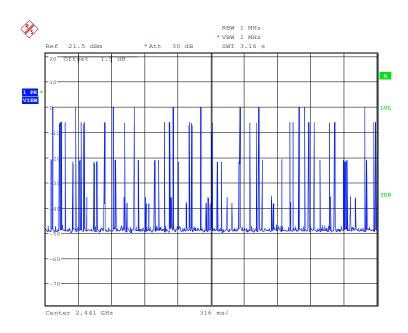


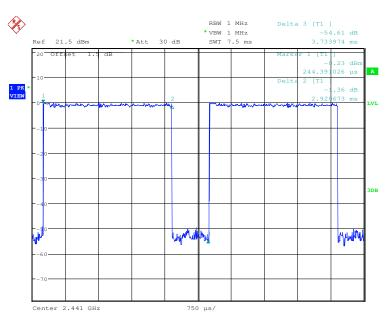


Report No.: SZEM140400173601

Page: 50 of 104







<sup>&</sup>quot;This document is issued by the Company subject to its General Conditions of Service printed overleaf, available on request or accessible at <a href="https://www.sgs.com/terms">www.sgs.com/terms</a> and conditions.htm</a> and, for electronic format documents, subject to Terms and Conditions for Electronic Documents at <a href="https://www.sgs.com/terms">www.sgs.com/terms</a> e-document.htm</a>. Attention is drawn to the limitation of liability, indemnification and jurisdiction issues defined therein. Any holder of this document is advised that information contained hereon reflects the Company's findings at the time of its intervention only and within the limits of Client's instructions, if any. The Company's sole responsibility is to its Client and this document does not exonerate parties to a transaction from exercising all their rights and obligations under the transaction documents. This document cannot be reproduced except in full, without prior written approval of the Company. Any unauthorized alteration, forgery or falsification of the content or appearance of this document is unlawful and offenders may be prosecuted to the fullest extent of the law. Unless otherwise stated the results shown in this test report refer only to the sample(s) tested and such sample(s) are retained for 90 days only."



Report No.: SZEM140400173601

Page: 51 of 104

## 6.8 Band-edge for RF Conducted Emissions

Test Requirement:	47 CFR Part 15C Section 15.247 (d)	
Test Method:	ANSI C63.10:2009	
Test Setup:	Spectrum Analyzer  E.U.T  Non-Conducted Table  Ground Reference Plane  Remark:  Offset the High-Frequency cable loss 1.5dB in the spectrum analyzer.	
Limit:	In any 100 kHz bandwidth outside the frequency band in which the spread spectrum intentional radiator is operating, the radio frequency power that is produced by the intentional radiator shall be at least 20 dB below that in the 100 kHz bandwidth within the band that contains the highest level of the desired power, based on either an RF conducted or a radiated measurement.	
Exploratory Test Mode:	Hopping transmitting with all kind of modulation and all kind of data type	
Final Test Mode:	Through Pre-scan, find the DH1 of data type is the worse case of GFSK modulation type, 2-DH1 of data type is worse case of $\pi/4DQPSK$ modulation type, 3-DH1 of data type is worse case of 8DPSK modulation type.	
Instruments Used:	Refer to section 5.10 for details	
Test Results:	Pass	

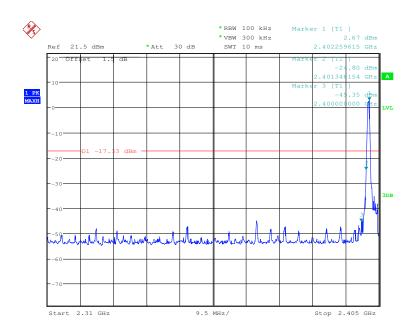


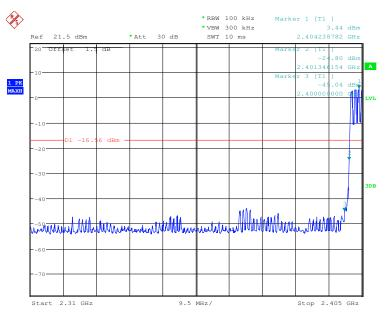
Report No.: SZEM140400173601

Page: 52 of 104

## Test plot as follows:

Test mode: GFSK Test channel: Lowest



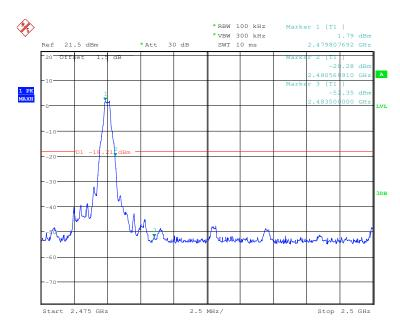


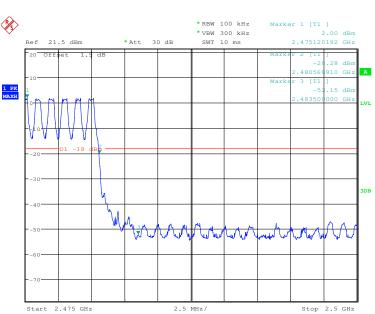


Report No.: SZEM140400173601

Page: 53 of 104

Test mode: GFSK Test channel: Highest



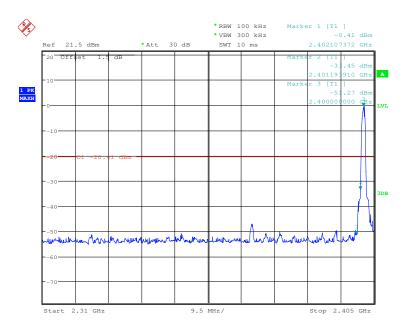


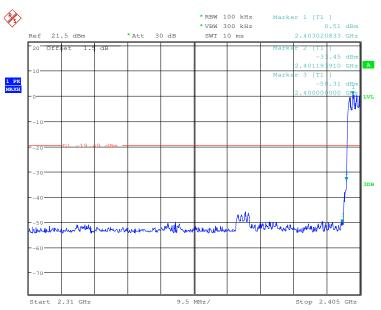


Report No.: SZEM140400173601

Page: 54 of 104

Test mode: π/4DQPSK Test channel: Lowest



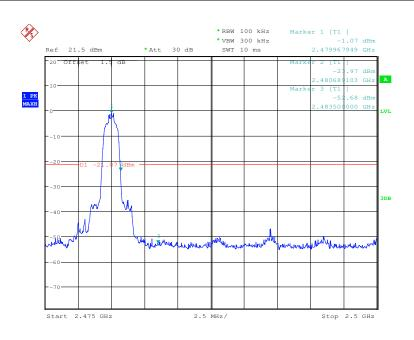


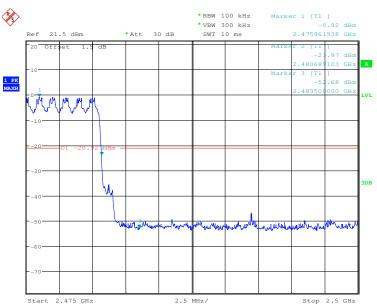


Report No.: SZEM140400173601

Page: 55 of 104

Test mode: π/4DQPSK Test channel: Highest





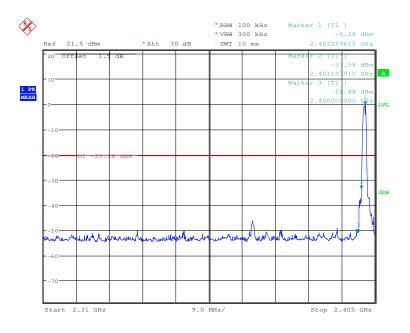


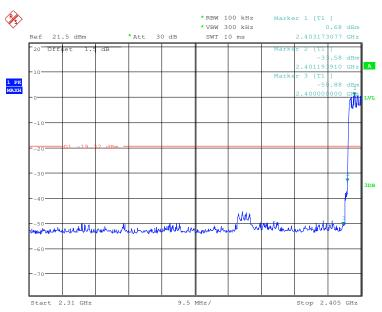


Report No.: SZEM140400173601

Page: 56 of 104

Test mode: 8DPSK Test channel: Lowest



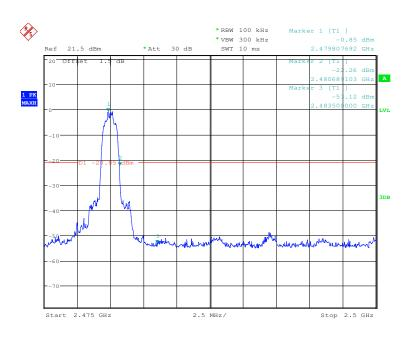


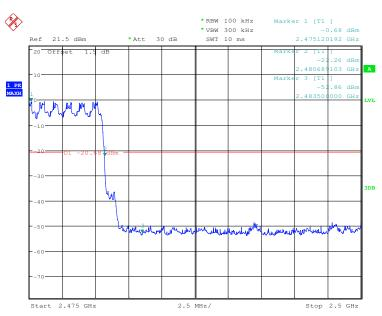


Report No.: SZEM140400173601

Page: 57 of 104

Test mode: 8DPSK Test channel: Highest







Report No.: SZEM140400173601

Page: 58 of 104

# 6.9 Spurious RF Conducted Emissions

Test Requirement:	47 CFR Part 15C Section 15.247 (d)	
Test Method:	ANSI C63.10:2009	
Test Setup:	Spectrum Analyzer  E.U.T  Non-Conducted Table  Ground Reference Plane	
	Remark: Offset the High-Frequency cable loss 1.5dB in the spectrum analyzer.	
Limit:	In any 100 kHz bandwidth outside the frequency band in which the spread spectrum intentional radiator is operating, the radio frequency power that is produced by the intentional radiator shall be at least 20 dB below that in the 100 kHz bandwidth within the band that contains the highest level of the desired power, based on either an RF conducted or a radiated measurement.	
Exploratory Test Mode:	Non-hopping transmitting with all kind of modulation and all kind of data type	
Final Test Mode:	Through Pre-scan, find the DH1 of data type is the worse case of GFSK modulation type, 2-DH1 of data type is worse case of $\pi/4$ DQPSK modulation type, 3-DH1 of data type is worse case of 8DPSK modulation type.	
Instruments Used:	Refer to section 5.10 for details	
Test Results:	Pass	

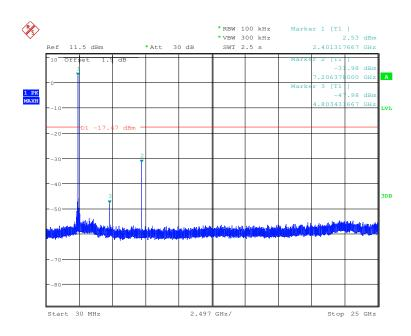


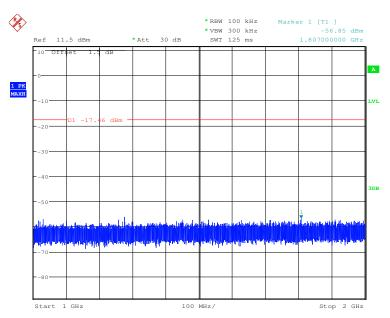
Report No.: SZEM140400173601

Page: 59 of 104

## Test plot as follows:

Test mode: GFSK Test channel: Lowest

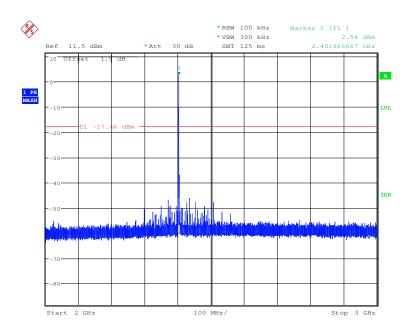


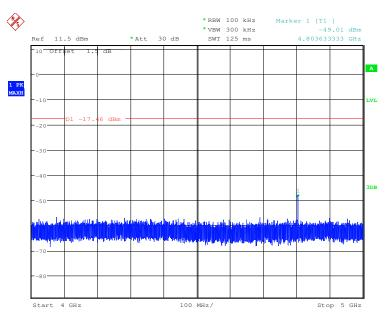




Report No.: SZEM140400173601

Page: 60 of 104



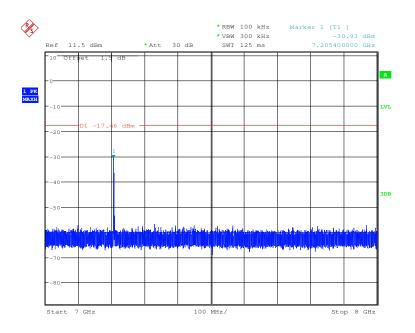


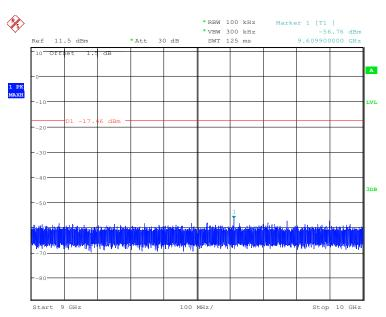
<sup>&</sup>quot;This document is issued by the Company subject to its General Conditions of Service printed overleaf, available on request or accessible at <a href="https://www.sgs.com/terms">www.sgs.com/terms</a> and conditions.htm</a> and, for electronic format documents, subject to Terms and Conditions for Electronic Documents at <a href="https://www.sgs.com/terms">www.sgs.com/terms</a> e-document.htm</a>. Attention is drawn to the limitation of liability, indemnification and jurisdiction issues defined therein. Any holder of this document is advised that information contained hereon reflects the Company's findings at the time of its intervention only and within the limits of Client's instructions, if any. The Company's sole responsibility is to its Client and this document does not exonerate parties to a transaction from exercising all their rights and obligations under the transaction documents. This document cannot be reproduced except in full, without prior written approval of the Company. Any unauthorized alteration, forgery or falsification of the content or appearance of this document is unlawful and offenders may be prosecuted to the fullest extent of the law. Unless otherwise stated the results shown in this test report refer only to the sample(s) tested and such sample(s) are retained for 90 days only."



Report No.: SZEM140400173601

Page: 61 of 104





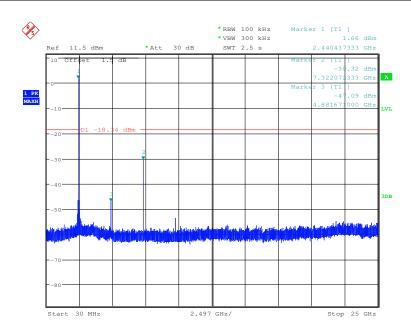
<sup>&</sup>quot;This document is issued by the Company subject to its General Conditions of Service printed overleaf, available on request or accessible at <a href="https://www.sgs.com/terms">www.sgs.com/terms</a> and conditions.htm</a> and, for electronic format documents, subject to Terms and Conditions for Electronic Documents at <a href="https://www.sgs.com/terms">www.sgs.com/terms</a> e-document.htm</a>. Attention is drawn to the limitation of liability, indemnification and jurisdiction issues defined therein. Any holder of this document is advised that information contained hereon reflects the Company's findings at the time of its intervention only and within the limits of Client's instructions, if any. The Company's sole responsibility is to its Client and this document does not exonerate parties to a transaction from exercising all their rights and obligations under the transaction documents. This document cannot be reproduced except in full, without prior written approval of the Company. Any unauthorized alteration, forgery or falsification of the content or appearance of this document is unlawful and offenders may be prosecuted to the fullest extent of the law. Unless otherwise stated the results shown in this test report refer only to the sample(s) tested and such sample(s) are retained for 90 days only."

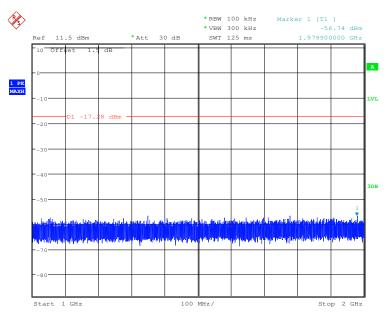


Report No.: SZEM140400173601

Page: 62 of 104

Test mode: GFSK Test channel: Middle

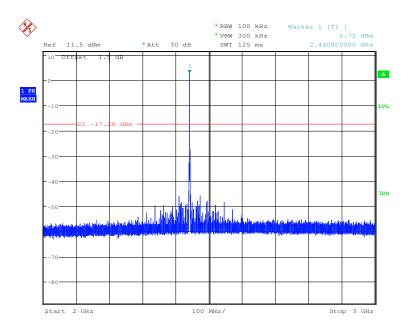


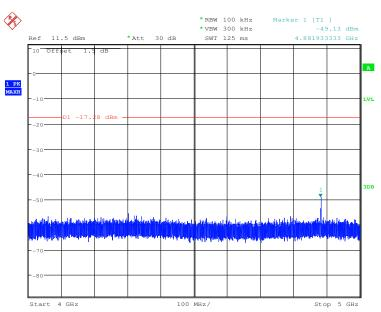




Report No.: SZEM140400173601

Page: 63 of 104

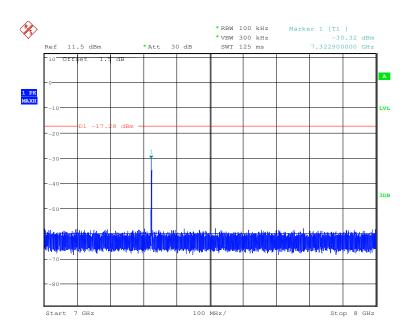


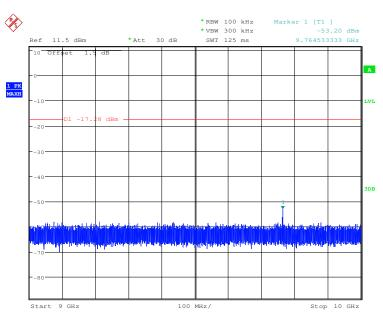




Report No.: SZEM140400173601

Page: 64 of 104



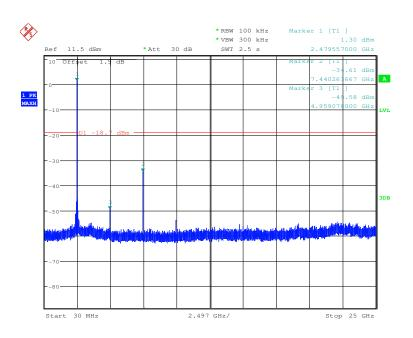


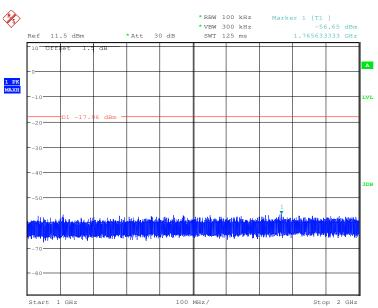


Report No.: SZEM140400173601

Page: 65 of 104

Test mode: GFSK Test channel: Highest



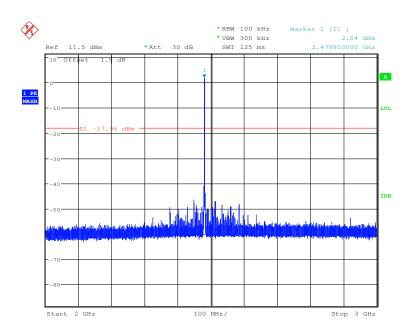


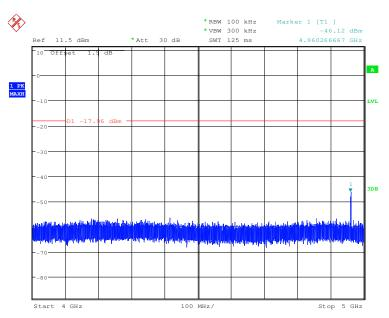




Report No.: SZEM140400173601

Page: 66 of 104



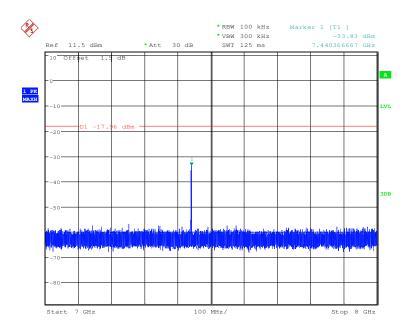


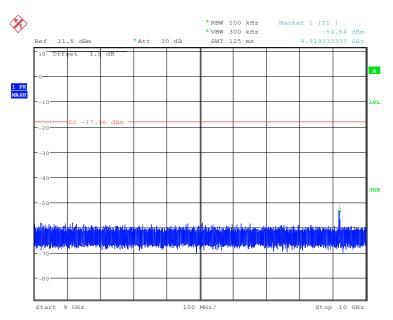
<sup>&</sup>quot;This document is issued by the Company subject to its General Conditions of Service printed overleaf, available on request or accessible at <a href="https://www.sgs.com/terms">www.sgs.com/terms</a> and conditions.htm</a> and, for electronic format documents, subject to Terms and Conditions for Electronic Documents at <a href="https://www.sgs.com/terms">www.sgs.com/terms</a> e-document.htm</a>. Attention is drawn to the limitation of liability, indemnification and jurisdiction issues defined therein. Any holder of this document is advised that information contained hereon reflects the Company's findings at the time of its intervention only and within the limits of Client's instructions, if any. The Company's sole responsibility is to its Client and this document does not exonerate parties to a transaction from exercising all their rights and obligations under the transaction documents. This document cannot be reproduced except in full, without prior written approval of the Company. Any unauthorized alteration, forgery or falsification of the content or appearance of this document is unlawful and offenders may be prosecuted to the fullest extent of the law. Unless otherwise stated the results shown in this test report refer only to the sample(s) tested and such sample(s) are retained for 90 days only."



Report No.: SZEM140400173601

Page: 67 of 104





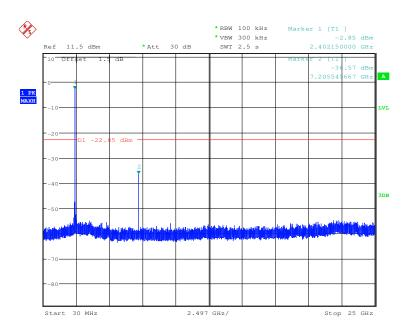
<sup>&</sup>quot;This document is issued by the Company subject to its General Conditions of Service printed overleaf, available on request or accessible at <a href="https://www.sgs.com/terms">www.sgs.com/terms</a> and conditions.htm</a> and, for electronic format documents, subject to Terms and Conditions for Electronic Documents at <a href="https://www.sgs.com/terms">www.sgs.com/terms</a> e-document.htm</a>. Attention is drawn to the limitation of liability, indemnification and jurisdiction issues defined therein. Any holder of this document is advised that information contained hereon reflects the Company's findings at the time of its intervention only and within the limits of Client's instructions, if any. The Company's sole responsibility is to its Client and this document does not exonerate parties to a transaction from exercising all their rights and obligations under the transaction documents. This document cannot be reproduced except in full, without prior written approval of the Company. Any unauthorized alteration, forgery or falsification of the content or appearance of this document is unlawful and offenders may be prosecuted to the fullest extent of the law. Unless otherwise stated the results shown in this test report refer only to the sample(s) tested and such sample(s) are retained for 90 days only."

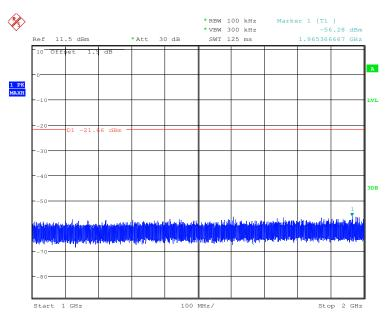


Report No.: SZEM140400173601

Page: 68 of 104

Test mode:  $\pi/4DQPSK$  Test channel: Lowest

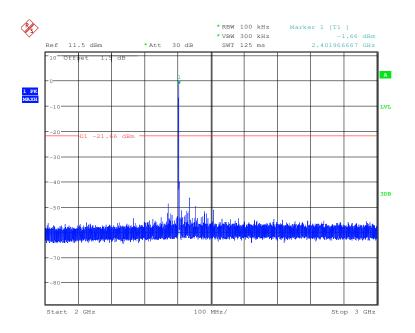


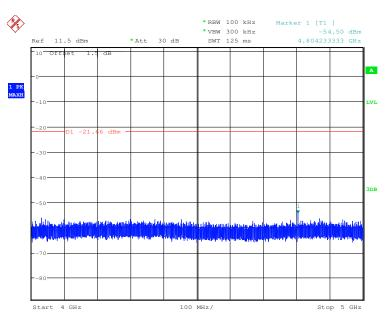




Report No.: SZEM140400173601

Page: 69 of 104



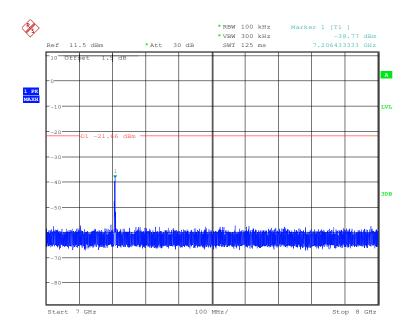


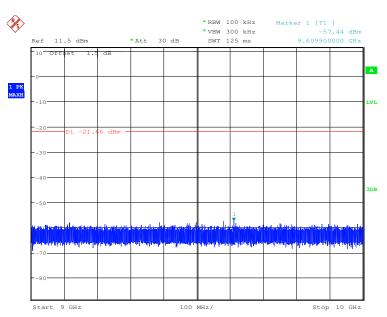
<sup>&</sup>quot;This document is issued by the Company subject to its General Conditions of Service printed overleaf, available on request or accessible at <a href="https://www.sgs.com/terms">www.sgs.com/terms</a> and conditions.htm</a> and, for electronic format documents, subject to Terms and Conditions for Electronic Documents at <a href="https://www.sgs.com/terms">www.sgs.com/terms</a> e-document.htm</a>. Attention is drawn to the limitation of liability, indemnification and jurisdiction issues defined therein. Any holder of this document is advised that information contained hereon reflects the Company's findings at the time of its intervention only and within the limits of Client's instructions, if any. The Company's sole responsibility is to its Client and this document does not exonerate parties to a transaction from exercising all their rights and obligations under the transaction documents. This document cannot be reproduced except in full, without prior written approval of the Company. Any unauthorized alteration, forgery or falsification of the content or appearance of this document is unlawful and offenders may be prosecuted to the fullest extent of the law. Unless otherwise stated the results shown in this test report refer only to the sample(s) tested and such sample(s) are retained for 90 days only."



Report No.: SZEM140400173601

Page: 70 of 104





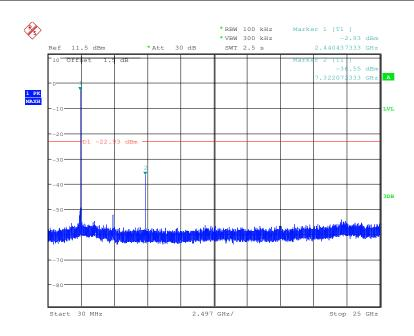
<sup>&</sup>quot;This document is issued by the Company subject to its General Conditions of Service printed overleaf, available on request or accessible at <a href="https://www.sgs.com/terms">www.sgs.com/terms</a> and conditions.htm</a> and, for electronic format documents, subject to Terms and Conditions for Electronic Documents at <a href="https://www.sgs.com/terms">www.sgs.com/terms</a> e-document.htm</a>. Attention is drawn to the limitation of liability, indemnification and jurisdiction issues defined therein. Any holder of this document is advised that information contained hereon reflects the Company's findings at the time of its intervention only and within the limits of Client's instructions, if any. The Company's sole responsibility is to its Client and this document does not exonerate parties to a transaction from exercising all their rights and obligations under the transaction documents. This document cannot be reproduced except in full, without prior written approval of the Company. Any unauthorized alteration, forgery or falsification of the content or appearance of this document is unlawful and offenders may be prosecuted to the fullest extent of the law. Unless otherwise stated the results shown in this test report refer only to the sample(s) tested and such sample(s) are retained for 90 days only."

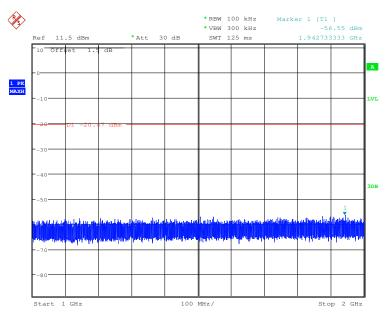


Report No.: SZEM140400173601

Page: 71 of 104

Test mode: π/4DQPSK Test channel: Middle

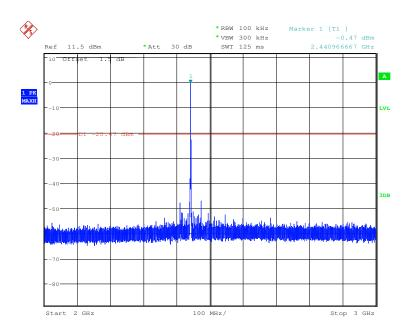


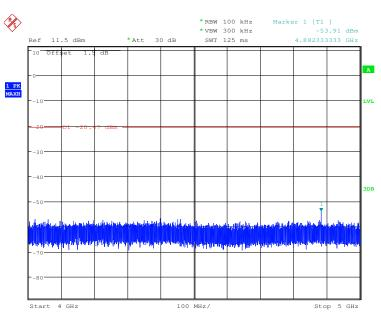




Report No.: SZEM140400173601

Page: 72 of 104



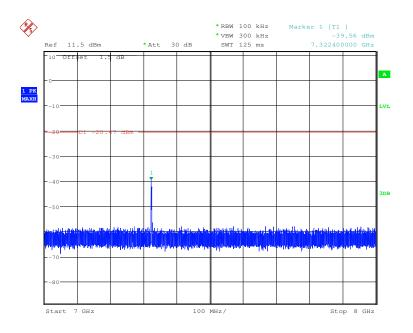


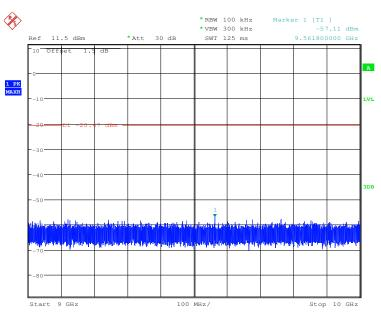
<sup>&</sup>quot;This document is issued by the Company subject to its General Conditions of Service printed overleaf, available on request or accessible at <a href="https://www.sgs.com/terms">www.sgs.com/terms</a> and conditions.htm and, for electronic format documents, subject to Terms and Conditions for Electronic Documents at <a href="https://www.sgs.com/terms.e-document.htm">www.sgs.com/terms.e-document.htm</a>. Attention is drawn to the limitation of liability, indemnification and jurisdiction issues defined therein. Any holder of this document is advised that information contained hereon reflects the Company's findings at the time of its intervention only and within the limits of Client's instructions, if any. The Company's sole responsibility is to its Client and this document does not exonerate parties to a transaction from exercising all their rights and obligations under the transaction documents. This document cannot be reproduced except in full, without prior written approval of the Company. Any unauthorized alteration, forgery or falsification of the content or appearance of this document is unlawful and offenders may be prosecuted to the fullest extent of the law. Unless otherwise stated the results shown in this test report refer only to the sample(s) tested and such sample(s) are retained for 90 days only."



Report No.: SZEM140400173601

Page: 73 of 104





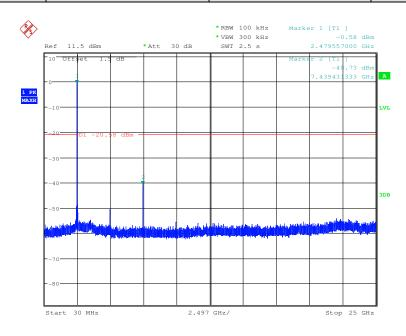
<sup>&</sup>quot;This document is issued by the Company subject to its General Conditions of Service printed overleaf, available on request or accessible at <a href="https://www.sgs.com/terms">www.sgs.com/terms</a> and conditions.htm and, for electronic format documents, subject to Terms and Conditions for Electronic Documents at <a href="https://www.sgs.com/terms.e-document.htm">www.sgs.com/terms.e-document.htm</a>. Attention is drawn to the limitation of liability, indemnification and jurisdiction issues defined therein. Any holder of this document is advised that information contained hereon reflects the Company's findings at the time of its intervention only and within the limits of Client's instructions, if any. The Company's sole responsibility is to its Client and this document does not exonerate parties to a transaction from exercising all their rights and obligations under the transaction documents. This document cannot be reproduced except in full, without prior written approval of the Company. Any unauthorized alteration, forgery or falsification of the content or appearance of this document is unlawful and offenders may be prosecuted to the fullest extent of the law. Unless otherwise stated the results shown in this test report refer only to the sample(s) tested and such sample(s) are retained for 90 days only."

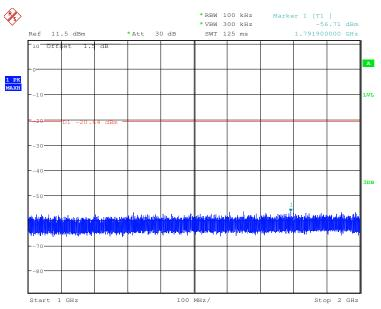


Report No.: SZEM140400173601

Page: 74 of 104

Test mode: π/4DQPSK Test channel: Highest

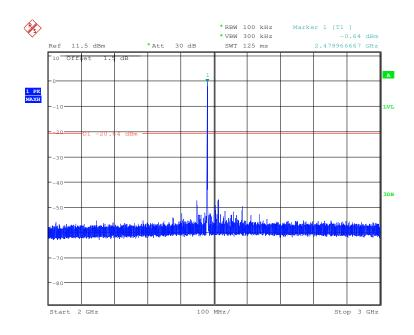


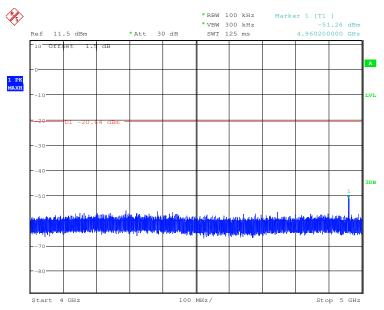




Report No.: SZEM140400173601

Page: 75 of 104



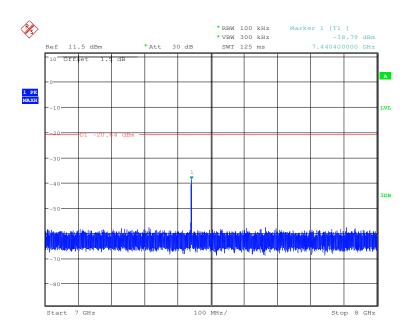


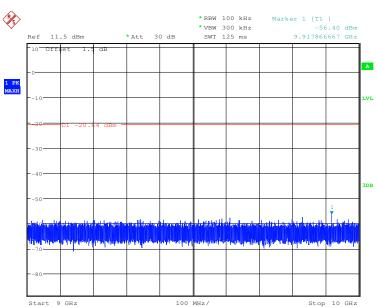




Report No.: SZEM140400173601

Page: 76 of 104



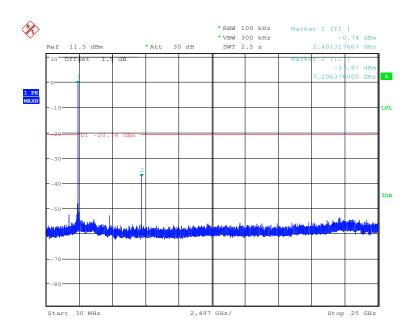


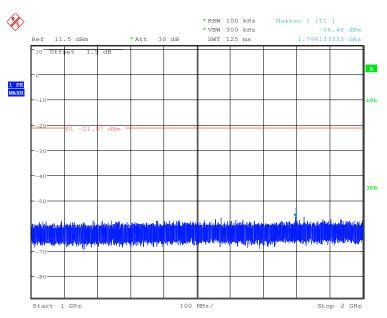


Report No.: SZEM140400173601

Page: 77 of 104

Test mode: 8DPSK Test channel: Lowest

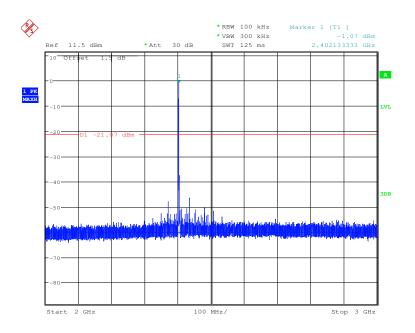


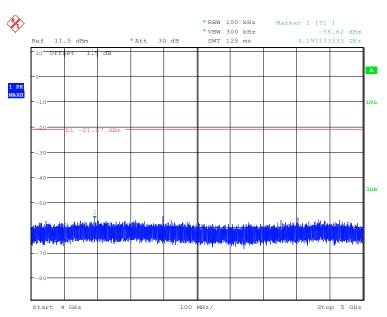




Report No.: SZEM140400173601

Page: 78 of 104



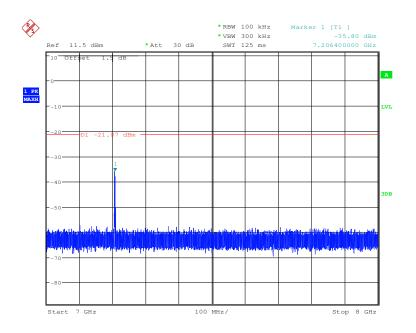


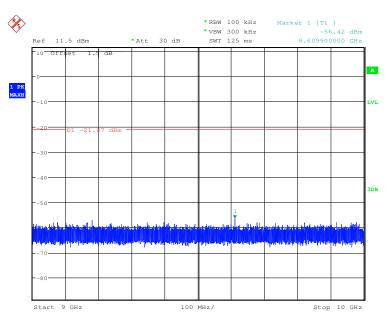
<sup>&</sup>quot;This document is issued by the Company subject to its General Conditions of Service printed overleaf, available on request or accessible at <a href="https://www.sgs.com/terms">www.sgs.com/terms</a> and conditions.htm</a> and, for electronic format documents, subject to Terms and Conditions for Electronic Documents at <a href="https://www.sgs.com/terms">www.sgs.com/terms</a> e-document.htm</a>. Attention is drawn to the limitation of liability, indemnification and jurisdiction issues defined therein. Any holder of this document is advised that information contained hereon reflects the Company's findings at the time of its intervention only and within the limits of Client's instructions, if any. The Company's sole responsibility is to its Client and this document does not exonerate parties to a transaction from exercising all their rights and obligations under the transaction documents. This document cannot be reproduced except in full, without prior written approval of the Company. Any unauthorized alteration, forgery or falsification of the content or appearance of this document is unlawful and offenders may be prosecuted to the fullest extent of the law. Unless otherwise stated the results shown in this test report refer only to the sample(s) tested and such sample(s) are retained for 90 days only."



Report No.: SZEM140400173601

Page: 79 of 104





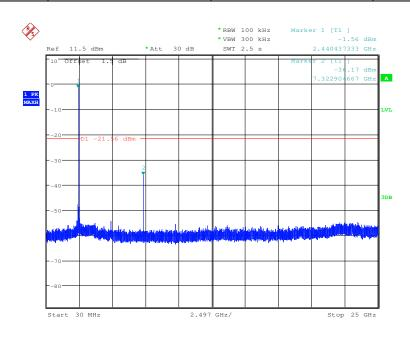
<sup>&</sup>quot;This document is issued by the Company subject to its General Conditions of Service printed overleaf, available on request or accessible at <a href="https://www.sgs.com/terms">www.sgs.com/terms</a> and conditions.htm</a> and, for electronic format documents, subject to Terms and Conditions for Electronic Documents at <a href="https://www.sgs.com/terms">www.sgs.com/terms</a> e-document.htm</a>. Attention is drawn to the limitation of liability, indemnification and jurisdiction issues defined therein. Any holder of this document is advised that information contained hereon reflects the Company's findings at the time of its intervention only and within the limits of Client's instructions, if any. The Company's sole responsibility is to its Client and this document does not exonerate parties to a transaction from exercising all their rights and obligations under the transaction documents. This document cannot be reproduced except in full, without prior written approval of the Company. Any unauthorized alteration, forgery or falsification of the content or appearance of this document is unlawful and offenders may be prosecuted to the fullest extent of the law. Unless otherwise stated the results shown in this test report refer only to the sample(s) tested and such sample(s) are retained for 90 days only."

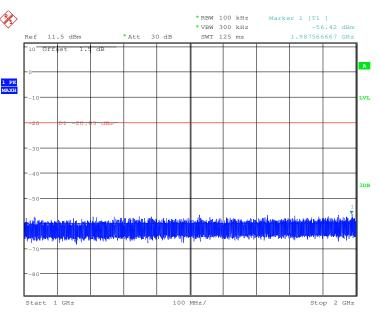


Report No.: SZEM140400173601

Page: 80 of 104

Test mode: 8DPSK Test channel: Middle

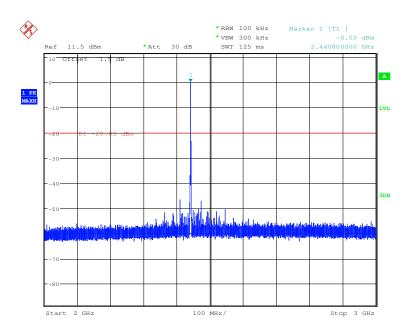


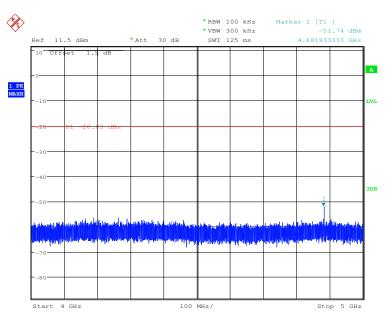




Report No.: SZEM140400173601

Page: 81 of 104



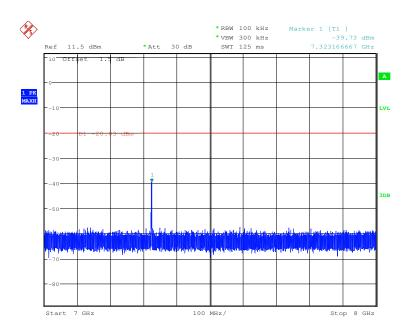


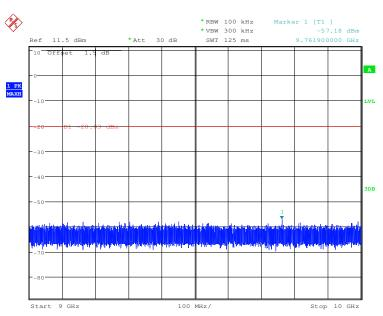
<sup>&</sup>quot;This document is issued by the Company subject to its General Conditions of Service printed overleaf, available on request or accessible at <a href="https://www.sgs.com/terms">www.sgs.com/terms</a> and conditions.htm</a> and, for electronic format documents, subject to Terms and Conditions for Electronic Documents at <a href="https://www.sgs.com/terms">www.sgs.com/terms</a> e-document.htm</a>. Attention is drawn to the limitation of liability, indemnification and jurisdiction issues defined therein. Any holder of this document is advised that information contained hereon reflects the Company's findings at the time of its intervention only and within the limits of Client's instructions, if any. The Company's sole responsibility is to its Client and this document does not exonerate parties to a transaction from exercising all their rights and obligations under the transaction documents. This document cannot be reproduced except in full, without prior written approval of the Company. Any unauthorized alteration, forgery or falsification of the content or appearance of this document is unlawful and offenders may be prosecuted to the fullest extent of the law. Unless otherwise stated the results shown in this test report refer only to the sample(s) tested and such sample(s) are retained for 90 days only."



Report No.: SZEM140400173601

Page: 82 of 104





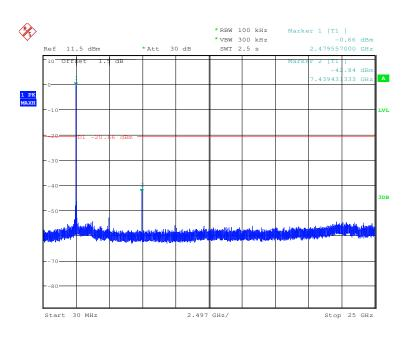
<sup>&</sup>quot;This document is issued by the Company subject to its General Conditions of Service printed overleaf, available on request or accessible at <a href="https://www.sgs.com/terms">www.sgs.com/terms</a> and conditions.htm and, for electronic format documents, subject to Terms and Conditions for Electronic Documents at <a href="https://www.sgs.com/terms.e-document.htm">www.sgs.com/terms.e-document.htm</a>. Attention is drawn to the limitation of liability, indemnification and jurisdiction issues defined therein. Any holder of this document is advised that information contained hereon reflects the Company's findings at the time of its intervention only and within the limits of Client's instructions, if any. The Company's sole responsibility is to its Client and this document does not exonerate parties to a transaction from exercising all their rights and obligations under the transaction documents. This document cannot be reproduced except in full, without prior written approval of the Company. Any unauthorized alteration, forgery or falsification of the content or appearance of this document is unlawful and offenders may be prosecuted to the fullest extent of the law. Unless otherwise stated the results shown in this test report refer only to the sample(s) tested and such sample(s) are retained for 90 days only."

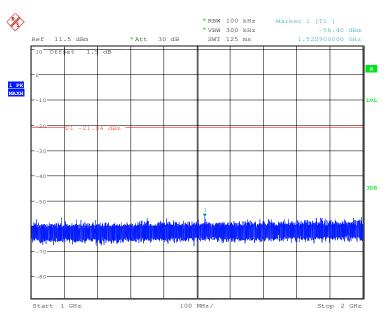


Report No.: SZEM140400173601

Page: 83 of 104

Test mode: 8DPSK Test channel: Highest



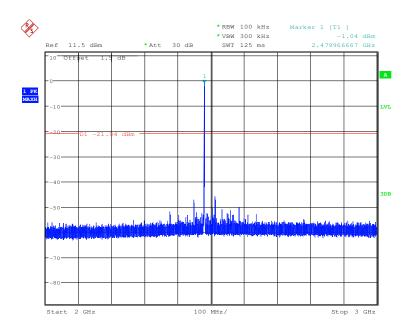


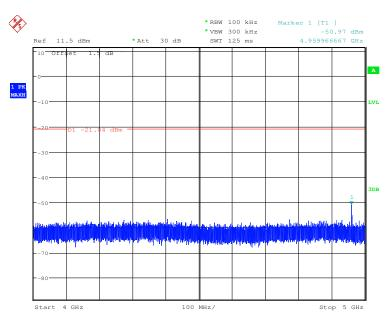
<sup>&</sup>quot;This document is issued by the Company subject to its General Conditions of Service printed overleaf, available on request or accessible at <a href="https://www.sgs.com/terms">www.sgs.com/terms</a> and conditions.htm</a> and, for electronic format documents, subject to Terms and Conditions for Electronic Documents at <a href="https://www.sgs.com/terms">www.sgs.com/terms</a> e-document.htm</a>. Attention is drawn to the limitation of liability, indemnification and jurisdiction issues defined therein. Any holder of this document is advised that information contained hereon reflects the Company's findings at the time of its intervention only and within the limits of Client's instructions, if any. The Company's sole responsibility is to its Client and this document does not exonerate parties to a transaction from exercising all their rights and obligations under the transaction documents. This document cannot be reproduced except in full, without prior written approval of the Company. Any unauthorized alteration, forgery or falsification of the content or appearance of this document is unlawful and offenders may be prosecuted to the fullest extent of the law. Unless otherwise stated the results shown in this test report refer only to the sample(s) tested and such sample(s) are retained for 90 days only."



Report No.: SZEM140400173601

Page: 84 of 104



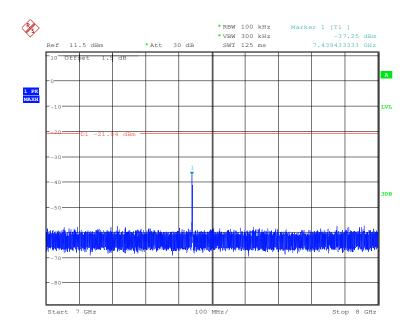


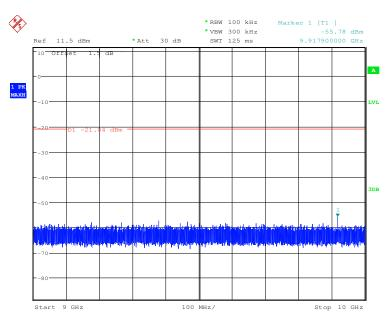
<sup>&</sup>quot;This document is issued by the Company subject to its General Conditions of Service printed overleaf, available on request or accessible at <a href="https://www.sgs.com/terms">www.sgs.com/terms</a> and conditions.htm</a> and, for electronic format documents, subject to Terms and Conditions for Electronic Documents at <a href="https://www.sgs.com/terms">www.sgs.com/terms</a> e-document.htm</a>. Attention is drawn to the limitation of liability, indemnification and jurisdiction issues defined therein. Any holder of this document is advised that information contained hereon reflects the Company's findings at the time of its intervention only and within the limits of Client's instructions, if any. The Company's sole responsibility is to its Client and this document does not exonerate parties to a transaction from exercising all their rights and obligations under the transaction documents. This document cannot be reproduced except in full, without prior written approval of the Company. Any unauthorized alteration, forgery or falsification of the content or appearance of this document is unlawful and offenders may be prosecuted to the fullest extent of the law. Unless otherwise stated the results shown in this test report refer only to the sample(s) tested and such sample(s) are retained for 90 days only."



Report No.: SZEM140400173601

Page: 85 of 104





Remark:Pre test 9kHz to 25GHz, find the highest point when testing, so only the worst data were shown in the test report. Per FCC Part 15.33 (a) and 15.31 (o) ,The amplitude of spurious emissions from intentional radiators which are attenuated more than 20 dB below the permissible value need not be reported unless specifically required elsewhere in this part.



Report No.: SZEM140400173601

Page: 86 of 104

# 6.10 Pseudorandom Frequency Hopping Sequence

### Test Requirement: 47 (

# 47 CFR Part 15C Section 15.247 (a)(1), (h) requirement:

The system shall hop to channel frequencies that are selected at the system hopping rate from a Pseudorandom ordered list of hopping frequencies. Each frequency must be used equally on the average by each transmitter. The system receivers shall have input bandwidths that match the hopping channel bandwidths of their corresponding transmitters and shall shift frequencies in synchronization with the transmitted signals.

Frequency hopping spread spectrum systems are not required to employ all available hopping channels during each transmission. However, the system, consisting of both the transmitter and the receiver, must be designed to comply with all of the regulations in this section should the transmitter be presented with a continuous data (or information) stream. In addition, a system employing short transmission bursts must comply with the definition of a frequency hopping system and must distribute its transmissions over the minimum number of hopping channels specified in this section.

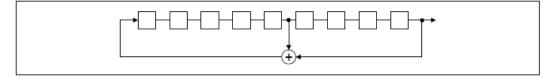
The incorporation of intelligence within a frequency hopping spread spectrum system that permits the system to recognize other users within the spectrum band so that it individually and independently chooses and adapts its hopsets to avoid hopping on occupied channels is permitted. The coordination of frequency hopping systems in any other manner for the express purpose of avoiding the simultaneous occupancy of individual hopping frequencies by multiple transmitters is not permitted.

#### Compliance for section 15.247(a)(1)

According to Bluetooth Core Specification, the pseudorandom sequence may be generated in a nine-stage shift register whose 5th and 9th stage

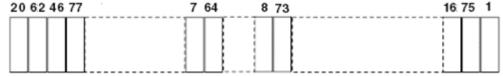
outputs are added in a modulo-two addition stage. And the result is fed back to the input of the first stage. The sequence begins with the first ONE of 9 consecutive ONEs; i.e. the shift register is initialized with nine ones.

- · Number of shift register stages: 9
- Length of pseudo-random sequence:  $2^9 1 = 511$  bits
- Longest sequence of zeros: 8 (non-inverted signal)



Linear Feedback Shift Register for Generation of the PRBS sequence

An example of Pseudorandom Frequency Hopping Sequence as follow:



Each frequency used equally on the average by each transmitter.

According to Bluetooth Core Specification, Bluetooth receivers are designed to have input and IF bandwidths that match the hopping channel bandwidths of any Bluetooth transmitters and shift frequencies in synchronization with the transmitted signals.



Report No.: SZEM140400173601

Page: 87 of 104

## Compliance for section 15.247(g)

According to Bluetooth Core Specification, the Bluetooth system transmits the packet with the pseudorandom hopping frequency with a continuous data and the short burst transmission from the Bluetooth system is also transmitted under the frequency hopping system with the pseudorandom hopping frequency system.

#### Compliance for section 15.247(h)

According to Bluetooth Core specification, the Bluetooth system incorporates with an adaptive system to detect other user within the spectrum band so that it individually and independently to avoid hopping on the occupied channels.

According to the Bluetooth Core specification, the Bluetooth system is designed not have the ability to coordinated with other FHSS System in an effort to avoid the simultaneous occupancy of individual hopping frequencies by multiple transmitter.



Report No.: SZEM140400173601

Page: 88 of 104

# 6.11 Radiated Spurious Emission

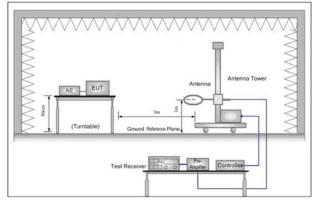
Test Requirement:	47 CFR Part 15C Section	on 1	5.209 and 15.	205					
Test Method:	ANSI C63.10: 2009								
Test Site:	Measurement Distance	: 3m	n (Semi-Anech	oic Cham	ber)				
Receiver Setup:	Frequency		Detector	RBW	VBW	Remark			
	0.009MHz-0.090MH	Z	Peak	10kHz	z 30kHz	Peak			
	0.009MHz-0.090MH	Average	10kHz	z 30kHz	Average				
	0.090MHz-0.110MH	Z	Quasi-peak	10kHz	z 30kHz	Quasi-peak			
	0.110MHz-0.490MH	Z	Peak	10kHz	z 30kHz	Peak			
	0.110MHz-0.490MH	Z	Average	10kHz	z 30kHz	Average			
	0.490MHz -30MHz		Quasi-peak	10kHz	z 30kHz	Quasi-peak			
	30MHz-1GHz		Quasi-peak	100 kF	lz 300kHz	Quasi-peak			
	Above 1GHz		Peak	1MHz	3MHz	Peak			
	Above IGHZ	Peak	1MHz	10Hz	Average				
Limit:	Freniiencv i		eld strength crovolt/meter)	Limit (dBuV/m)	Remark	Measureme distance (n			
	0.009MHz-0.490MHz	2	400/F(kHz)	-	-	300			
	0.490MHz-1.705MHz	24	1000/F(kHz)	-	-	30			
	1.705MHz-30MHz		30	-	-	30			
	30MHz-88MHz		100	40.0	Quasi-peak	3			
	88MHz-216MHz		150	43.5	Quasi-peak	3			
	216MHz-960MHz		200	46.0	Quasi-peak	3			
	960MHz-1GHz		500	54.0	Quasi-peak	3			
	Above 1GHz		500	54.0	Average	3			
	Note: 15.35(b), Unless otherwise specified, the limit on peak radio frequency emissions is 20dB above the maximum permitted average emission limi applicable to the equipment under test. This peak limit applies to the tot peak emission level radiated by the device.								



Report No.: SZEM140400173601

Page: 89 of 104

#### Test Setup:



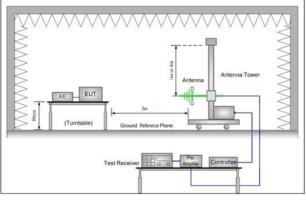


Figure 1. Below 30MHz

Figure 2. 30MHz to 1GHz

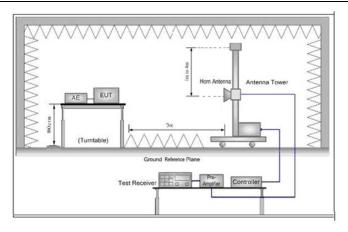


Figure 3. Above 1 GHz

#### Test Procedure:

- a. The EUT was placed on the top of a rotating table 0.8 meters above the ground at a 3 meter semi-anechoic camber. The table was rotated 360 degrees to determine the position of the highest radiation.
- b. The EUT was set 3 meters away from the interference-receiving antenna, which was mounted on the top of a variable-height antenna tower.
- c. The antenna height is varied from one meter to four meters above the ground to determine the maximum value of the field strength. Both horizontal and vertical polarizations of the antenna are set to make the measurement.
- d. For each suspected emission, the EUT was arranged to its worst case and then the antenna was tuned to heights from 1 meter to 4 meters (for the test frequency of below 30MHz, the antenna was tuned to heights 1 meter) and the rotatable table was turned from 0 degrees to 360 degrees to find the maximum reading.
- e. The test-receiver system was set to Peak Detect Function and Specified Bandwidth with Maximum Hold Mode.
- f. If the emission level of the EUT in peak mode was 10dB lower than the limit specified, then testing could be stopped and the peak values of the EUT would be reported. Otherwise the emissions that did not have 10dB



Report No.: SZEM140400173601

Page: 90 of 104

	<ul> <li>margin would be re-tested one by one using peak, quasi-peak or average method as specified and then reported in a data sheet.</li> <li>g. Test the EUT in the lowest channel (2402MHz),the middle channel (2441MHz),the Highest channel (2480MHz)</li> <li>h. The radiation measurements are performed in X, Y, Z axis positioning for Transmitting mode, and found the X axis positioning which it is worse case.</li> <li>i. Repeat above procedures until all frequencies measured was complete.</li> </ul>
Exploratory Test Mode:	Non-hopping transmitting mode with all kind of modulation and all kind of data type  Transmitting mode, Charge + Transmitting mode.
Final Test Mode:	Through Pre-scan, find the DH1 of data type is the worst case of GFSK, $\pi/4DQPSK$ , 8DPSK modulation types. Pretest the EUT at Transmitting mode and Charge + Transmitting mode, found the Charge + Transmitting mode which it is worse case. Only the worse case is recorded in the report.
Instruments Used:	Refer to section 5.10 for details
Test Results:	Pass

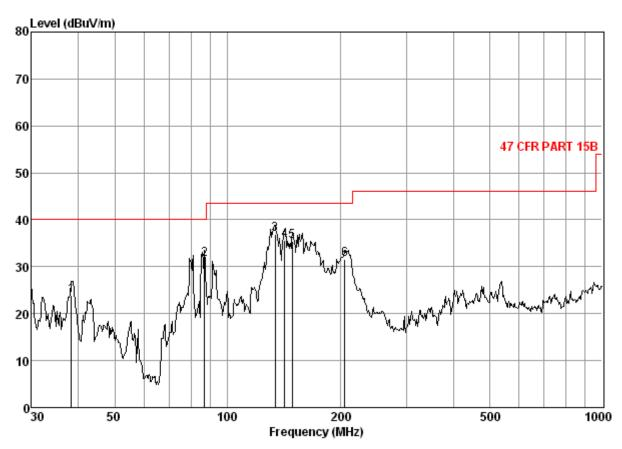


Report No.: SZEM140400173601

Page: 91 of 104

#### 6.11.1 Radiated Emission below 1GHz

30MHz~1GHz (QP)		
Test mode:	Charge + Transmitting mode	Vertical



Condition: 47 CFR PART 15B 3m 3142C VERTICAL

Job No. : 1736RF

Mode : Charge+TX mode

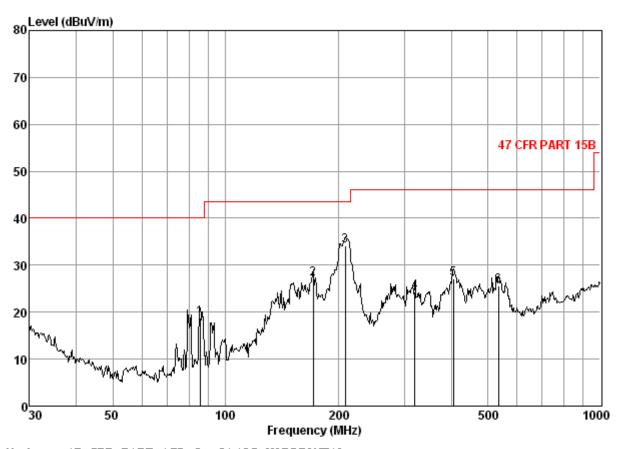
				20,01	Level	Line	Limit
	MHz dE	dB/m	dB	dBuV	$\overline{\text{dBuV/m}}$	$\overline{\text{dBuV/m}}$	dB
2 86 3 134 4 141 5 148	3.35 0.60 5.81 1.10 4.09 1.28 1.83 1.30 3.96 1.32 5.68 1.43	5.97 8.28 8.76 9.23	27. 22 26. 99 26. 95 26. 91		23. 94 31. 47 36. 86 35. 71 35. 31 31. 50	40.00 43.50 43.50 43.50	-7.79



Report No.: SZEM140400173601

Page: 92 of 104

Test mode: Charge + Transmitting mode Horizontal



Condition: 47 CFR PART 15B 3m 3142C HORIZONTAL

Job No. : 1736RF

Mode : Charge+TX mode

	Freq			Preamp Factor				Over Limit
	MHz	dB	dB/m	dB	dBuV	$\overline{\text{dBuV/m}}$	$\overline{\text{dBuV/m}}$	<del>d</del> B
1 2 3 4 5	85. 60 171. 39 208. 58 319. 94 406. 09 535. 71	1.10 1.36 1.45 1.97 2.23 2.64		27. 22 26. 81 26. 67 26. 56 27. 17 27. 64	43.71 52.33 39.19 40.63	26. 99 34. 05 24. 40 27. 19	40.00 43.50 43.50 46.00 46.00	-16.51 -9.45 -21.60 -18.81



Report No.: SZEM140400173601

Page: 93 of 104

#### 6.11.2 Transmitter Emission above 1GHz

Worse case	mode:	GFSK(DH1)	Test	channel:	Lowest	owest Remark: Peak		Peak
Frequency (MHz)	Cable Loss (dB)	Antenna Factor (dB/m)	Preamp Factor (dB)	Read Level (dBuV)	Level (dBuV/m)	Limit Line (dBuV/m)	Over Limit (dB)	Polarization
3041.641	5.12	33.39	40.33	47.05	45.23	74	-28.77	Vertical
3983.750	6.43	33.80	41.02	46.45	45.66	74	-28.34	Vertical
4804.000	7.44	34.70	41.63	44.29	44.80	74	-29.20	Vertical
7206.000	8.72	35.88	39.87	44.57	49.30	74	-24.70	Vertical
9608.000	9.68	37.30	37.80	41.53	50.71	74	-23.29	Vertical
11842.690	11.17	38.74	38.21	41.30	53.00	74	-21.00	Vertical
2980.327	5.05	33.35	40.28	44.52	42.64	74	-31.36	Horizontal
3963.520	6.41	33.76	41.01	43.83	42.99	74	-31.01	Horizontal
4804.000	7.44	34.70	41.63	43.03	43.54	74	-30.46	Horizontal
7206.000	8.72	35.88	39.87	44.56	49.29	74	-24.71	Horizontal
9608.000	9.68	37.30	37.80	42.30	51.48	74	-22.52	Horizontal
11574.460	10.98	38.47	38.10	42.07	53.42	74	-20.58	Horizontal

Worse case r	mode:	GFSK(DH1)	Tes	t channel:	Middle	Rem	ark:	Peak
Frequency (MHz)	Cable Loss (dB)	Antenna Factor (dB/m)	Preamp Factor (dB)	Read Level (dBuV)	Level (dBuV/m)	Limit Line (dBuV/m)	Over Limit (dB)	Polarization
3033.908	5.12	33.39	40.33	43.90	42.08	74	-31.92	Vertical
3963.520	6.41	33.76	41.01	44.07	43.23	74	-30.77	Vertical
4882.000	7.48	34.59	41.68	44.00	44.39	74	-29.61	Vertical
7323.000	8.87	35.93	39.77	44.87	49.90	74	-24.10	Vertical
9764.000	9.74	37.48	37.66	41.41	50.97	74	-23.03	Vertical
11903.140	11.21	38.80	38.24	40.74	52.51	74	-21.49	Vertical
2972.750	5.04	33.35	40.28	44.03	42.14	74	-31.86	Horizontal
3933.367	6.38	33.74	40.98	44.98	44.12	74	-29.88	Horizontal
4882.000	7.48	34.59	41.68	45.80	46.19	74	-27.81	Horizontal
7323.000	8.87	35.93	39.77	43.79	48.82	74	-25.18	Horizontal
9764.000	9.74	37.48	37.66	41.14	50.70	74	-23.30	Horizontal
11842.690	11.17	38.74	38.21	40.86	52.56	74	-21.44	Horizontal



Report No.: SZEM140400173601

Page: 94 of 104

Worse case r	node:	GFSK(DH1)	Test	t channel:	Highest	Rer	nark:	Peak
Frequency (MHz)	Cable Loss (dB)	Antenna Factor (dB/m)	Preamp Factor (dB)	Read Level (dBuV)	Level (dBuV/m)	Limit Line (dBuV/m)		Polarization
3010.828	5.07	33.40	40.31	44.44	42.60	74	-31.40	Vertical
3943.392	6.38	33.74	41.00	44.54	43.66	74	-30.34	Vertical
4960.000	7.53	34.46	41.74	45.81	46.06	74	-27.94	Vertical
7440.000	9.01	35.98	39.67	44.16	49.48	74	-24.52	Vertical
9920.000	9.81	37.63	37.53	40.73	50.64	74	-23.36	Vertical
11722.720	11.08	38.62	38.16	40.68	52.22	74	-21.78	Vertical
3003.173	5.07	33.40	40.30	44.88	43.05	74	-30.95	Horizontal
3963.520	6.41	33.76	41.01	45.22	44.38	74	-29.62	Horizontal
4960.000	7.53	34.46	41.74	45.05	45.30	74	-28.70	Horizontal
7440.000	9.01	35.98	39.67	44.57	49.89	74	-24.11	Horizontal
9920.000	9.81	37.63	37.53	41.00	50.91	74	-23.09	Horizontal
11752.600	11.11	38.66	38.17	40.76	52.36	74	-21.64	Horizontal

#### Remark:

- 1) The field strength is calculated by adding the Antenna Factor, Cable Factor & Preamplifier. The basic equation with a sample calculation is as follows:
  - Final Test Level = Receiver Reading + Antenna Factor + Cable Factor Preamplifier Factor
- 2) Scan from 9kHz to 25GHz, the disturbance above 13GHz and below 30MHz was very low, and the above harmonics were the highest point could be found when testing, so only the above harmonics had been displayed. The amplitude of spurious emissions from the radiator which are attenuated more than 20dB below the limit need not be reported.
- 3) As shown in this section, for frequencies above 1GHz, the field strength limits are based on average limits. However, the peak field strength of any emission shall not exceed the maximum permitted average limits specified above by more than 20 dB under any condition of modulation. So, only the peak measurements were shown in the report.

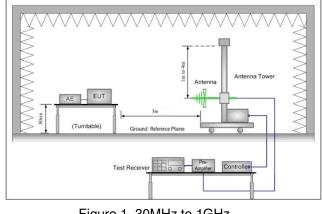


Report No.: SZEM140400173601

Page: 95 of 104

# 6.12 Restricted bands around fundamental frequency

Test Requirement:	47 CFR Part 15C Section 15	47 CFR Part 15C Section 15.209 and 15.205								
Test Method:	ANSI C63.10: 2009	ANSI C63.10: 2009								
Test Site:	Measurement Distance: 3m	Measurement Distance: 3m (Semi-Anechoic Chamber)								
Limit:	Frequency	Limit (dBuV/m @3m)	Remark							
	30MHz-88MHz	40.0	Quasi-peak Value							
	88MHz-216MHz	43.5	Quasi-peak Value							
	216MHz-960MHz	46.0	Quasi-peak Value							
	960MHz-1GHz	54.0	Quasi-peak Value							
	Above 1GHz	54.0	Average Value							
	Above IGHZ	74.0	Peak Value							
			·							
Test Setup:										



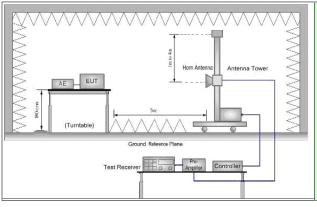


Figure 1. 30MHz to 1GHz

Figure 2. Above 1 GHz



"This document is issued by the Company subject to its General Conditions of Service printed overleaf, available on request or accessible at www.sgs.com/terms and conditions.htm and, for electronic format documents, subject to Terms and Conditions for Electronic Documents at www.sgs.com/terms and conductors. This and conductors are supported by the state of full, without prior written approval of the Company. Any unauthorized alteration, forgery or falsification of the content or appearance of this document is unlawful and offenders may be prosecuted to the fullest extent of the law. Unless otherwise stated the results shown in this test report refer only to the sample(s) tested and such sample(s) are retained for 90 days only.



Report No.: SZEM140400173601

Page: 96 of 104

Test Procedure:	<ul> <li>a. The EUT was placed on the top of a rotating table 0.8 meters above the ground at a 3 meter semi-anechoic camber. The table was rotated 360 degrees to determine the position of the highest radiation.</li> <li>b. The EUT was set 3 meters away from the interference-receiving antenna, which was mounted on the top of a variable-height antenna tower.</li> <li>c. The antenna height is varied from one meter to four meters above the ground to determine the maximum value of the field strength. Both horizontal and vertical polarizations of the antenna are set to make the measurement.</li> <li>d. For each suspected emission, the EUT was arranged to its worst case and then the antenna was tuned to heights from 1 meter to 4 meters and the rotatable table was turned from 0 degrees to 360 degrees to find the maximum reading.</li> <li>e. The test-receiver system was set to Peak Detect Function and Specified Bandwidth with Maximum Hold Mode.</li> <li>f. Place a marker at the end of the restricted band closest to the transmit frequency to show compliance. Also measure any emissions in the restricted bands. Save the spectrum analyzer plot. Repeat for each power and modulation for lowest and highest channel</li> <li>g. Test the EUT in the lowest channel, the Highest channel</li> <li>h. The radiation measurements are performed in X, Y, Z axis positioning for Transmitting mode, and found the X axis positioning which it is worse case.</li> <li>i. Repeat above procedures until all frequencies measured was complete.</li> </ul>
Exploratory Test Mode:	Non-hopping transmitting mode with all kind of modulation and all kind of data type
Final Test Mode:	Through Pre-scan, find the DH5 of data type is the worst case of GFSK modulation type.
Instruments Used:	Refer to section 5.10 for details
Test Results:	Pass

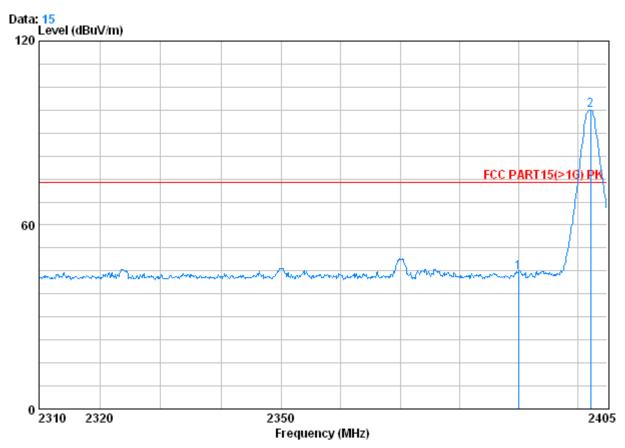


Report No.: SZEM140400173601

Page: 97 of 104

Test plot as follows:

Worse case mode: GFSK (DH5) Test channel: Lowest Remark: Peak Vertical



Condition : FCC PART15(>1G) PK 3m VERTICAL

Job No. : 1736RF Mode : 2402 BT

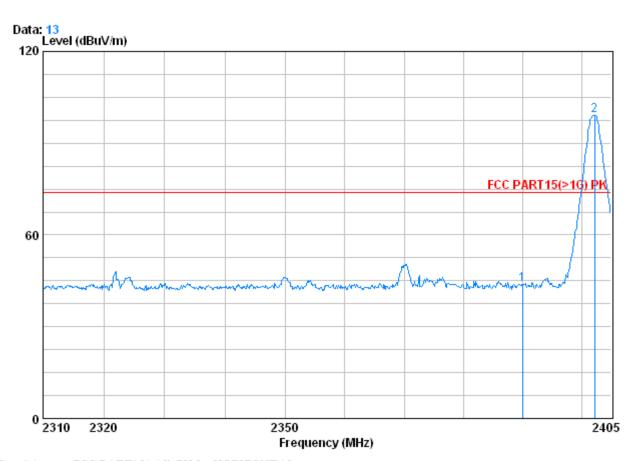
1040	. 2-02 D				•	Read Level		Limit Line	
	-	MHz	dB	dB/m	dB	dBuV	dBuV/m	dBuV/m	dB
1 2 @	)	2390.000 2402.245				48.98 101.94			-29.38 23.57



Report No.: SZEM140400173601

Page: 98 of 104

Worse case mode: GFSK (DH5) Test channel: Lowest Remark: Peak Horizontal



Condition : FCC PART15(>1G) PK 3m HORIZONTAL

Job No. : 1736RF Mode : 2402 BT

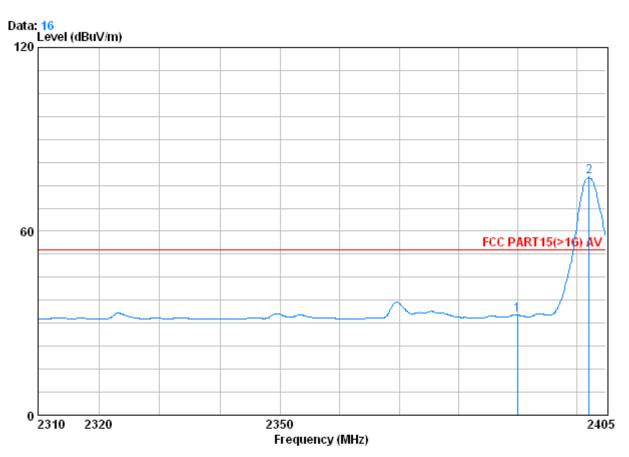
1046	. 2402 D1			Antenna Factor	•			Limit Line	
	-	MHz	dB	dB/m	dB	dBuV	dBuV/m	dBuV/m	dB
1		2390.000	2.98	32.51	39.85	48.32	43.97	74.00	-30.03
2	0	2402.245	2.98	32.51	39.86	103.51	99.14	74.00	25.14



Report No.: SZEM140400173601

Page: 99 of 104

	Worse case mode:	GFSK (DH5)	Test channel:	Lowest	Remark:	Average	Vertical
--	------------------	------------	---------------	--------	---------	---------	----------



Condition : FCC PART15(>1G) AV 3m VERTICAL

Job No. : 1736RF Mode : 2402 BT

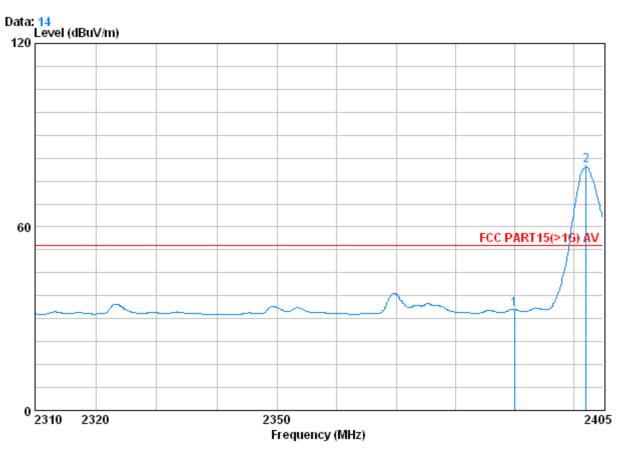
	. 2 102 2 1	Freq			Preamp Factor			Limit Line	
	_	MHz	dB	dB/m	dB	dBuV	dBuV/m	dBuV/m	dB
1 2 0	_	2390.000			39.85 39.86				



Report No.: SZEM140400173601

Page: 100 of 104

	Ī	Worse case mode:	GFSK (DH5)	Test channel:	Lowest	Remark:	Average	Horizontal
--	---	------------------	------------	---------------	--------	---------	---------	------------



Condition : FCC PART15(>1G) AV 3m HORIZONTAL

Job No. : 1736RF Mode : 2402 BT

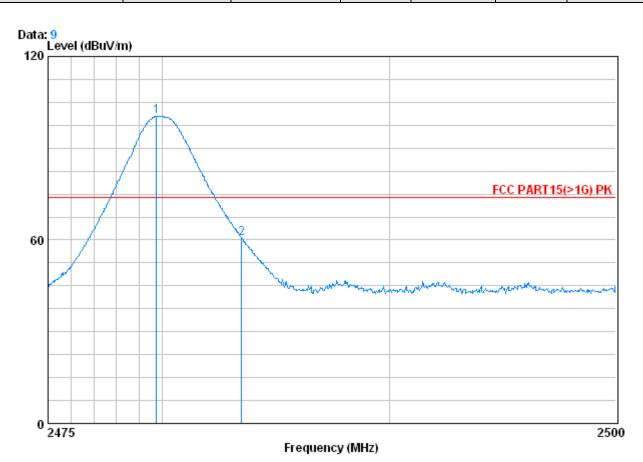
1046	. 2402 D I				Preamp Factor			Limit Line	
	-	MHz	dB	dB/m	dB	dBuV	dBuV/m	dBuV/m	dB
1 2 @		2390.000 2402.150			39.85 39.86				



Report No.: SZEM140400173601

Page: 101 of 104

Worse case mode:	GESK (DH5)	Test channel:	Highest	Remark:	Peak	Vertical
TTOIGG GAGG IIIGAG.	ar or (Brio)	1 Oot onamion.	riigiioot	i tomant.	i oan	Voitioai



Condition : FCC PART15(>1G) PK 3m VERTICAL

Job No. : 1736RF Mode : 2480 BT

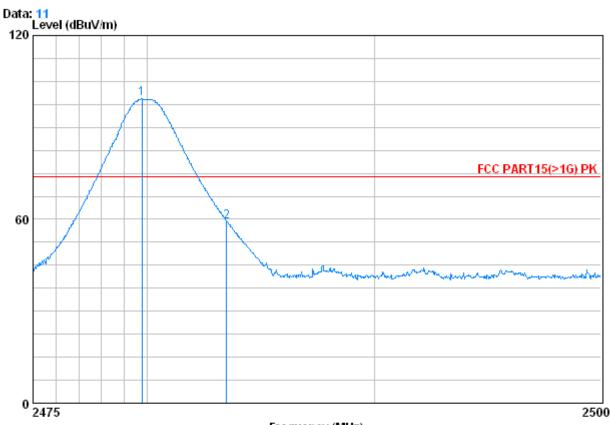
1046	. 2400 D I				Preamp Factor			Limit Line	Over Limit
	-	MHz	dB	dB/m	dB	dBuV	dBuV/m	dBuV/m	dB
1 0		2479.750	3.03	32.67	39.92	104.53	100.31	74.00	26.31
2		2483.500	3.03	32.67	39.92	64.82	60.60	74.00	-13.40



Report No.: SZEM140400173601

Page: 102 of 104

Worse case mode:	GESK (DH5)	Test channel:	Highest	Remark:	Peak	Horizontal
TTOICO CACO IIICAC.	ar or (Brio)	1 Oot onamion.	riigiioot	i torriarit.	i oan	1 IOTIZOTILAI



Frequency (MHz)

Condition : FCC PART15(>1G) PK 3m HORIZONTAL

Job No. : 1736RF Mode : 2480 BT

		_		Antenna _	•				
		Freq	Loss	Factor	Factor	Level	Level	Line	Limit
		MHz	dB	dB/m	dB	dBuV	dBuV/m	dBuV/m	dB
1	0	2479.775	3.03	32.67	39.92	103.52	99.30	74.00	25.30
2		2483.500	3.03	32.67	39.92	63.51	59.29	74.00	-14.71

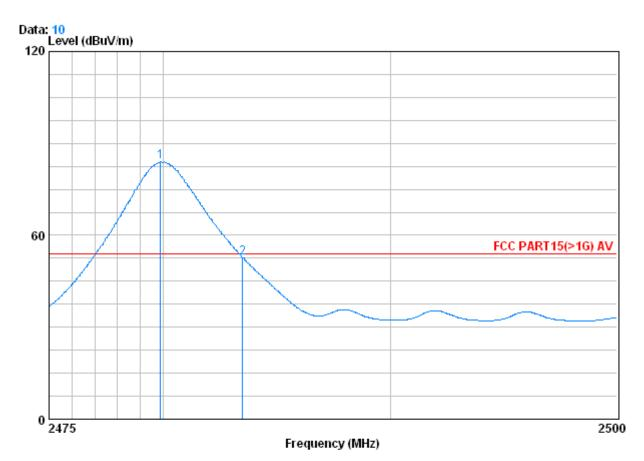
<sup>&</sup>quot;This document is issued by the Company subject to its General Conditions of Service printed overleaf, available on request or accessible at <a href="https://www.sgs.com/terms">www.sgs.com/terms</a> and conditions.htm</a> and, for electronic format documents, subject to Terms and Conditions for Electronic Documents at <a href="https://www.sgs.com/terms">www.sgs.com/terms</a> e-document.htm</a>. Attention is drawn to the limitation of liability, indemnification and jurisdiction issues defined therein. Any holder of this document is advised that information contained hereon reflects the Company's findings at the time of its intervention only and within the limits of Client's instructions, if any. The Company's sole responsibility is to its Client and this document does not exonerate parties to a transaction from exercising all their rights and obligations under the transaction documents. This document cannot be reproduced except in full, without prior written approval of the Company. Any unauthorized alteration, forgery or falsification of the content or appearance of this document is unlawful and offenders may be prosecuted to the fullest extent of the law. Unless otherwise stated the results shown in this test report refer only to the sample(s) tested and such sample(s) are retained for 90 days only."



Report No.: SZEM140400173601

Page: 103 of 104

Worse case mode:	GESK (DH5)	Test channel:	Highest	Remark:	Average	Vertical
TTOICC CACC IIICAC.	ar or (Brio)	1 Oot onamion.	i ngnoot	i torriarit.	, worago	Voitioai



Condition : FCC PART15(>1G) AV 3m VERTICAL

Job No. : 1736RF Mode : 2480 BT

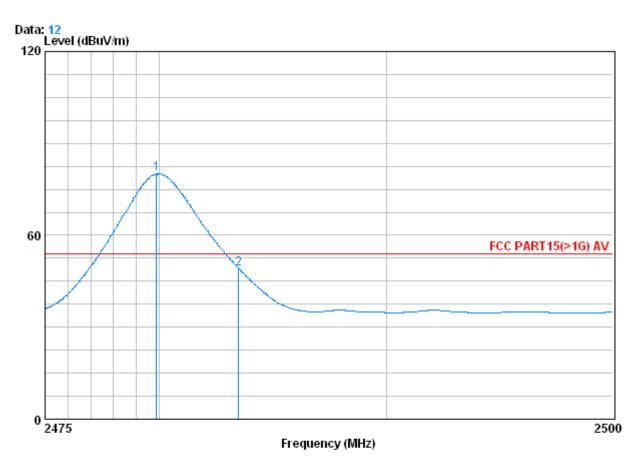
1046	. 2400 D1		Antenna Factor	-			Limit Line	Over Limit
		Hz dB	dB/m	dB	dBuV	dBuV/m	$\overline{\mathtt{dBuV/m}}$	dB
1 0 2	2479.8 2483.5		32.67 32.67					



Report No.: SZEM140400173601

Page: 104 of 104

	Ī	Worse case mode:	GFSK (DH5)	Test channel:	Highest	Remark:	Average	Horizontal
--	---	------------------	------------	---------------	---------	---------	---------	------------



Condition : FCC PART15(>1G) AV 3m HORIZONTAL

Job No. : 1736RF Mode : 2480 BT

		Freq			Preamp Factor				Over Limit
	-	MHz	dB	dB/m	dB	dBuV	dBuV/m	dBuV/m	dB
1 0 2		2479.875 2483.500			39.92 39.92				

#### Note:

The field strength is calculated by adding the Antenna Factor, Cable Factor & Preamplifier. The basic equation with a sample calculation is as follows:

Final Test Level = Receiver Reading + Antenna Factor + Cable Factor - Preamplifier Factor

<sup>&</sup>quot;This document is issued by the Company subject to its General Conditions of Service printed overleaf, available on request or accessible at <a href="https://www.sgs.com/terms">www.sgs.com/terms</a> and conditions.htm</a> and, for electronic format documents, subject to Terms and Conditions for Electronic Documents at <a href="https://www.sgs.com/terms">www.sgs.com/terms</a> e-document.htm</a>. Attention is drawn to the limitation of liability, indemnification and jurisdiction issues defined therein. Any holder of this document is advised that information contained hereon reflects the Company's findings at the time of its intervention only and within the limits of Client's instructions, if any. The Company's sole responsibility is to its Client and this document does not exonerate parties to a transaction from exercising all their rights and obligations under the transaction documents. This document cannot be reproduced except in full, without prior written approval of the Company. Any unauthorized alteration, forgery or falsification of the content or appearance of this document is unlawful and offenders may be prosecuted to the fullest extent of the law. Unless otherwise stated the results shown in this test report refer only to the sample(s) tested and such sample(s) are retained for 90 days only."